

# Credit Card Transaction Report

Q4

Q3

Q2

Q1

Week Start Date

All

Revenue  
55.3M

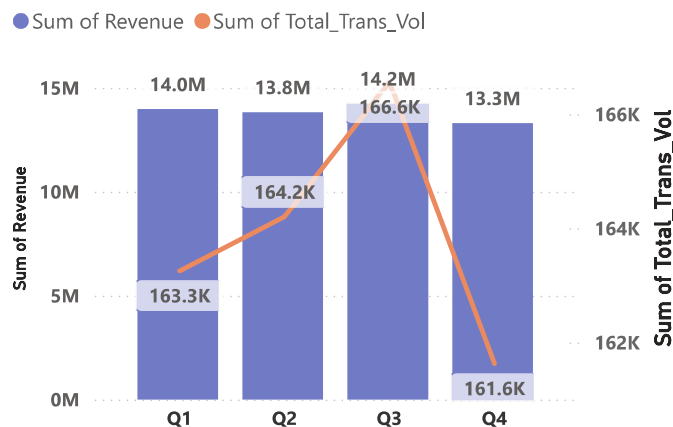
Total interest  
7.8M

Transaction  
amount  
44.5M

Transaction  
count  
655.7K

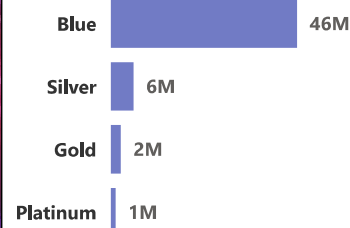
Card_Category	Sum of Revenue	Sum of Total_Trans_Amt	Sum of Interest_Earned
Blue	46139398	36957875	6495888
Gold	2454072	2024078	373784
Platinum	1135608	953314	161629
Silver	5586332	4586746	812081
Total	55315410	44522013	7843382

Qtr Revenue and Total Trans count

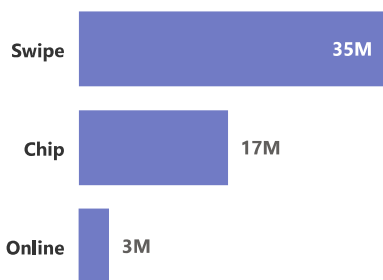


F M

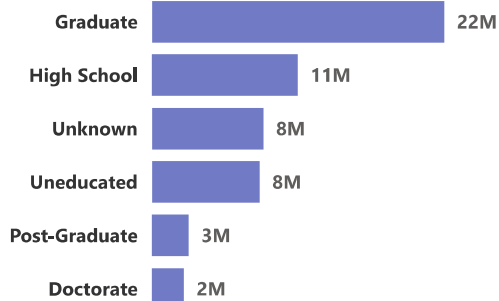
Revenue by card



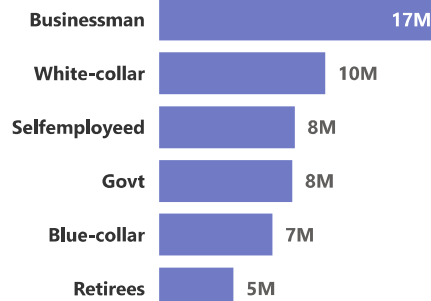
Revenue by card



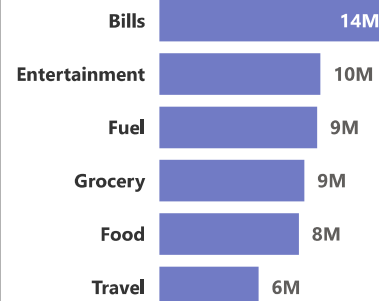
Revenue by Education



Revenue by job



Revenue by Expenditure Type



# Credit Card Customer Report

Revenue  
55.3M

Total interest  
7.8M

Income  
575.9M

CSS  
3.19

Q4

Q3

Q2

Q1

Week Start Date

All

Silver

Blue

Gold

Platinum

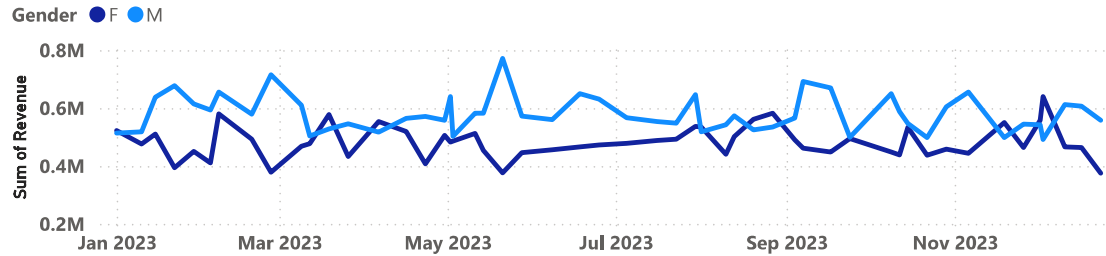
M

30M

F

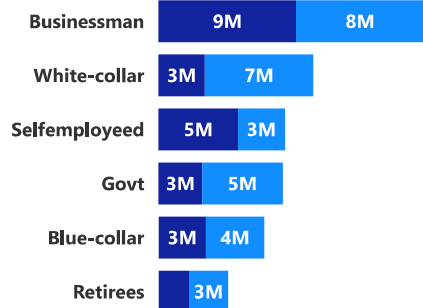
25M

Revenue by Week

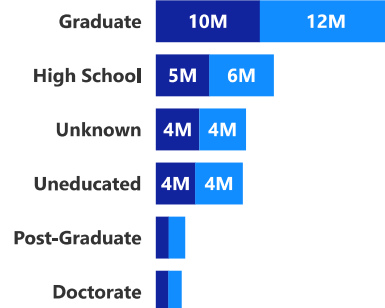


Customer_Job	Sum of Revenue	Sum of Income	Sum of Interest_Earned
Blue-collar	6904279	72262158	952801
Businessman	17387832	186959919	2539390
Govt	8111701	88773989	1160016
Retirees	4535184	48675030	630359
Total	55315410	575914439	7843382

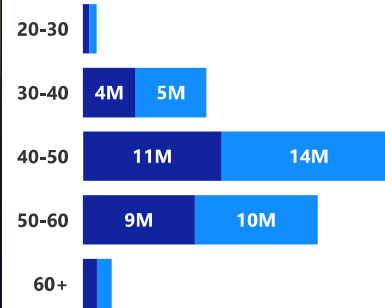
Revenue by Job



Revenue by Education



Revenue by Age



Revenue by Income

