

Credit Card Transaction

F M

Average of Client_Num by Qtr



Week_Start_Date
All

Revenue

55M

Total Transaction

45M

Interest Earned

8M

Transaction count

656K

Average of Client_Num by Card_Category



Card_Category	Sum of Revenue	Sum of Total_Trans_Amt	Sum of Interest_Earned
Blue	46,139,397.74	36957875	6,495,887.74
Silver	5,586,332.28	4586746	812,081.28
Gold	2,454,072.16	2024078	373,784.16
Platinum	1,135,608.05	953314	161,629.05
Total	55,315,410.23	44522013	7,843,382.23


Revenue by Customer-job



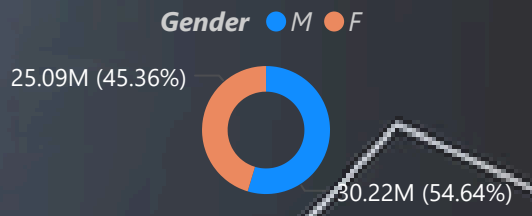
Revenue by card type



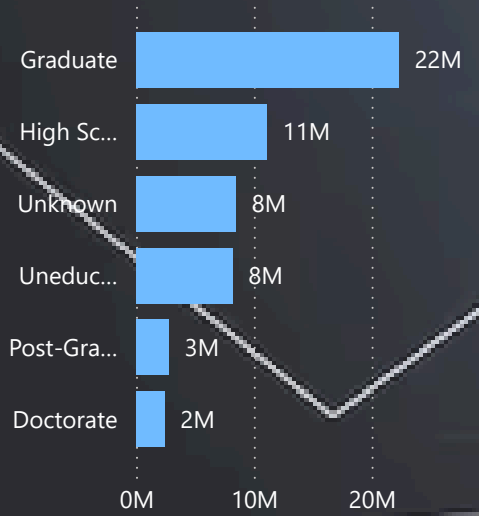
Average of Client_Num by Income group



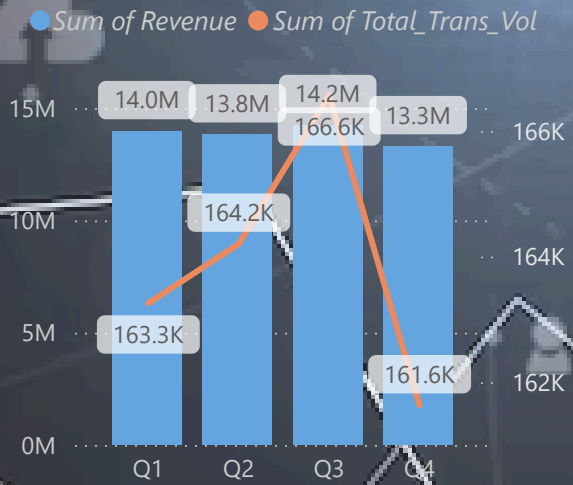
Sum of Revenue by Gender



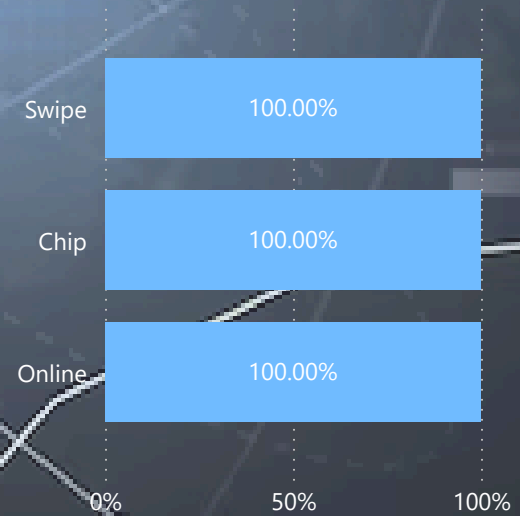
Revenue by Education-level



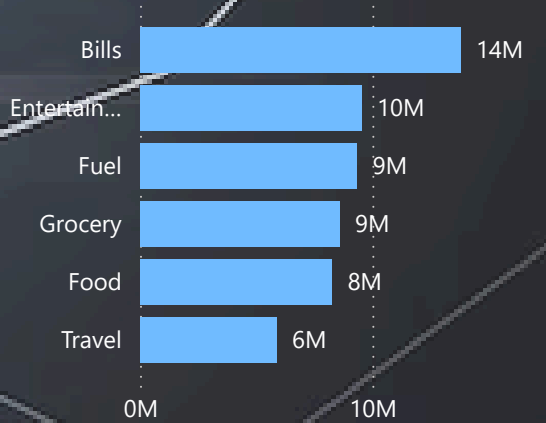
Sum of Revenue and Sum of Total_Trans_Vol by Qtr



Revenue by Exp Type



Revenue by Exp Type



Credit Card Customer Report

F M

Average of Client_Num by Qtr

Q4

Q3

Q2

Q1

Week_Start_Date

All

Average of Client_Num by Card_Category

Silver

Blue

Gold

Platinum

Average of Client_Num by Income group

M

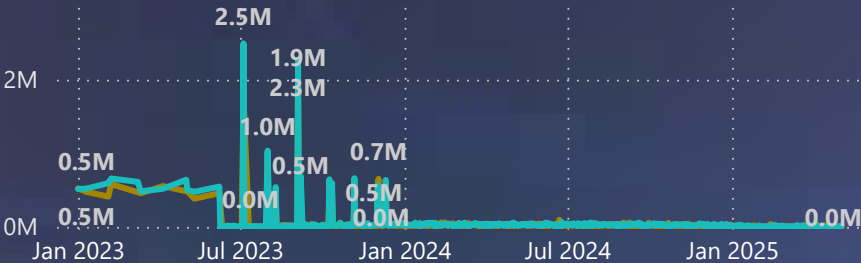
F

30.22M

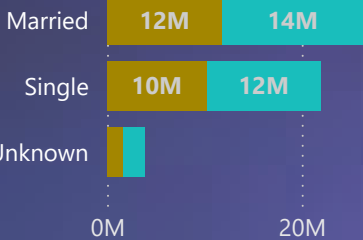
25.09M

Customer_Job	Sum of Revenue	Sum of Interest_Earned	Sum of Income
Retirees	4,535,184.24	630,359.24	48675030
Blue-collar	6,904,278.57	952,800.57	72262158
Selfemployed	8,261,757.81	1,119,741.81	75313288
Govt	8,111,701.37	1,160,016.37	88773989
White-collar	10,114,655.93	1,441,073.93	103930055
Total	55,315,410.23	7,843,382.23	575914439

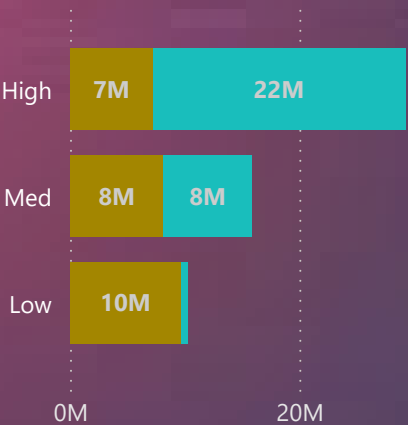
Revenue by Week



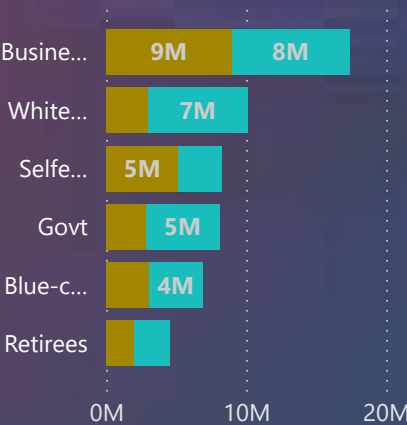
Married-status



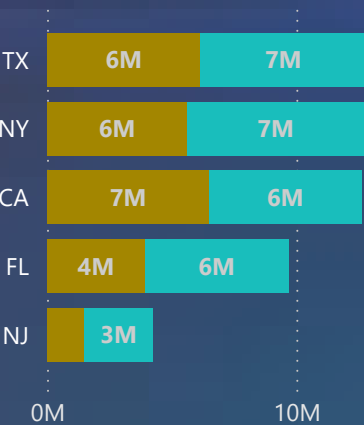
Revenue by income




Revenue by customer-job



Top 5 states



Revenue by education-level



Revenue by Age group

