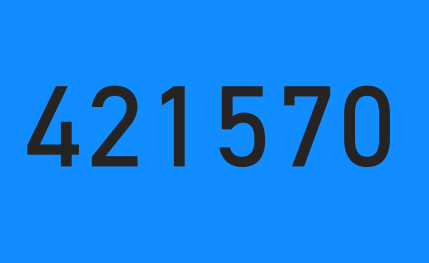


Sales DashBoard

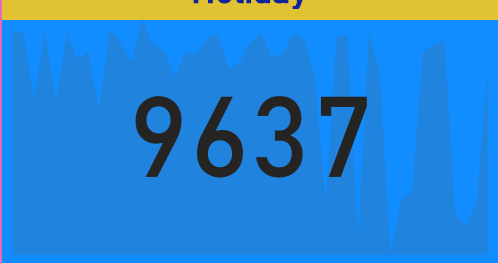
store by category



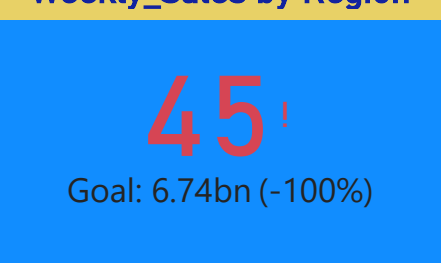
Weekly_Sales by Region



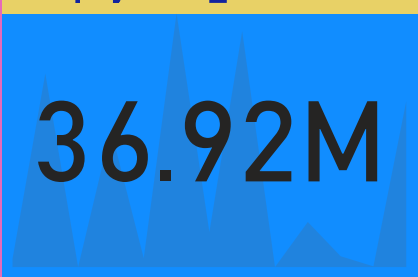
Holiday



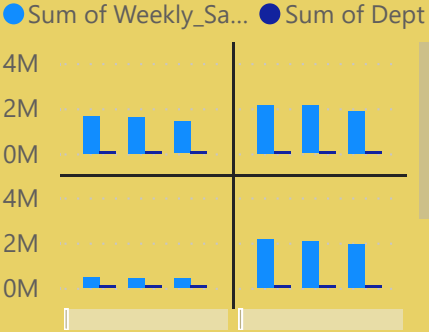
Weekly_Sales by Region



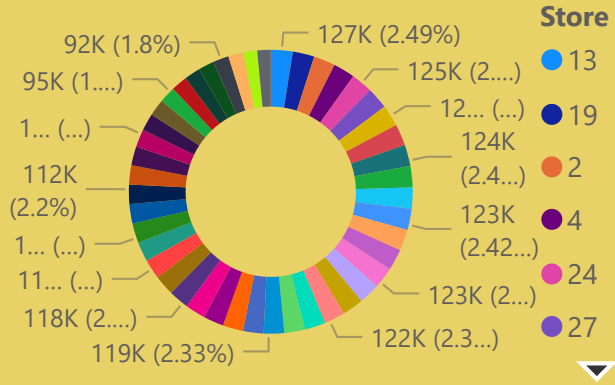
payment_method



Weekly_Sales and Sum of Dept by IsHoliday.

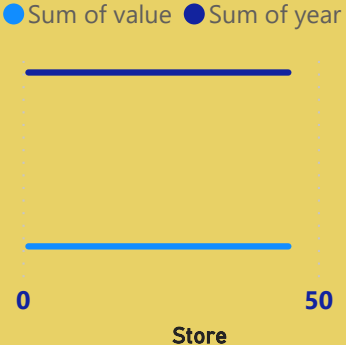


Sum of Dept by Store

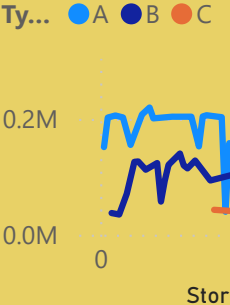


MarkDown1	MarkDown2	MarkDown3	MarkDown4
1.5	NA	3.41	NA
1.5	NA	6.03	NA
150.46	1.75	NA	NA
150.46	1764.66	191.56	5.92
17.01	NA	0.76	NA
17.01	NA	52.75	NA
175.64	NA	NA	NA
Total			


Sum of value by Store



Sum of Size by and Type




Weekly_Sales by County



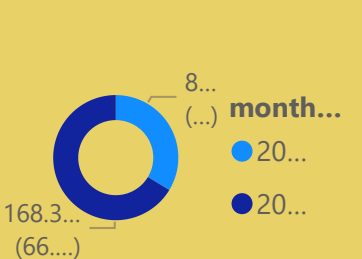
Weekly_Sales by Holiday,



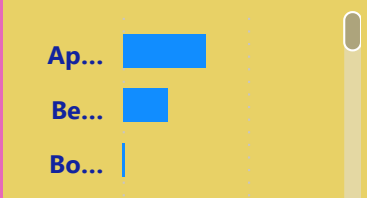
Weekly_Sales by category



Sum of value by Year



Region sales by category



Sum of Dept by S

