

SALE TYPE

☐ Direct Sales

☐ Online

☐ Wholesaler

PAYMENT MODE

☐ Cash

☐ Online

Year

☐ 2021

☐ 2022

69k

Sum of Profit

132

Sum of QUANTITY

21%

Sum of Profit %

Mon...
☐ Apr
☐ Aug
☐ Dec
☐ Feb
☐ Jan
☐ Jul
☐ Jun
☐ Mar
☐ May
☐ Nov
☐ Oct
☐ Sep

Sales Dashboard

401K

Sum of Total Selling Value

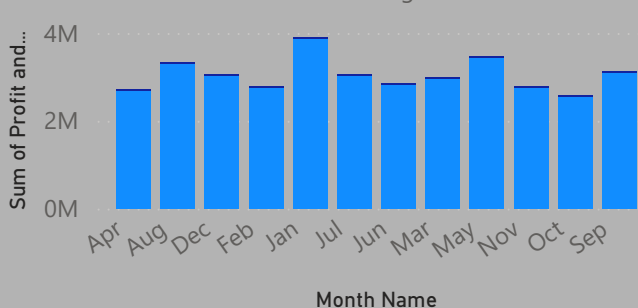
78K

Sum of Total Buying Value

Total Selling Value and Profit by Month Name

Sum of Profit

Sum of Total Selling Value



Total Selling Value by PRODUCT

Product41

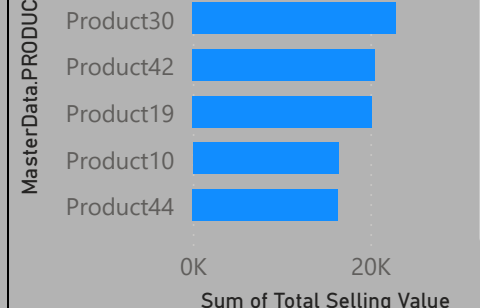
Product30

Product42

Product19

Product10

Product44




Total Selling Value by PAYMENT MODE

PAYME...

Onli...

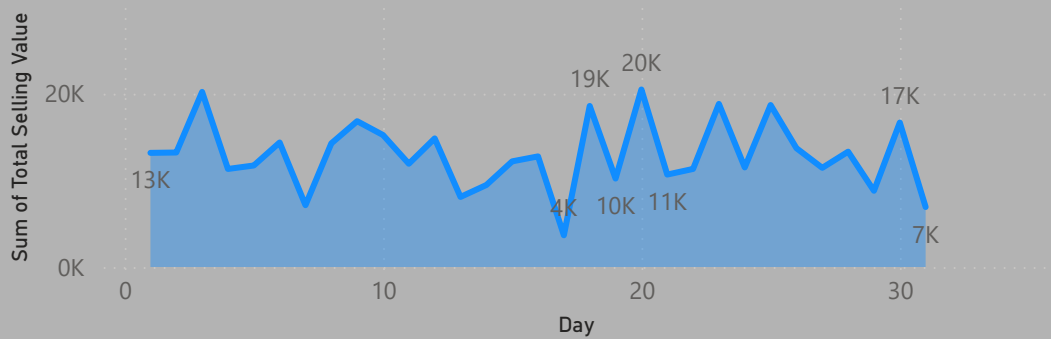
Cash



Total Selling Value by CATEGORY

Category04	Category02
95.27K	92.96K
Category05	Category03
91.62K	52.30K
Category01	
69.26K	

Total Selling Value by Day



Total Selling Value by SALE TYPE

