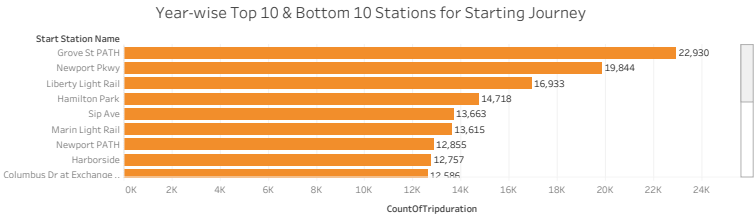
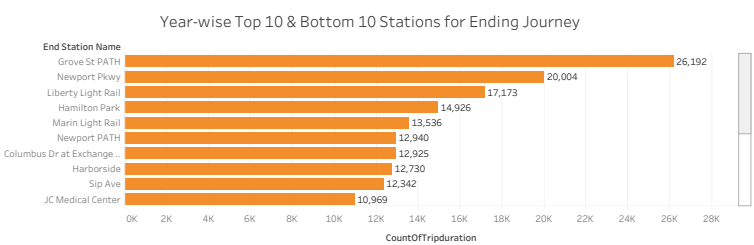
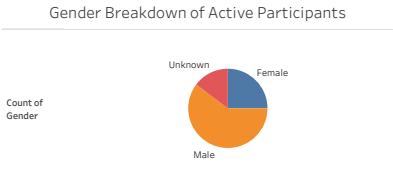
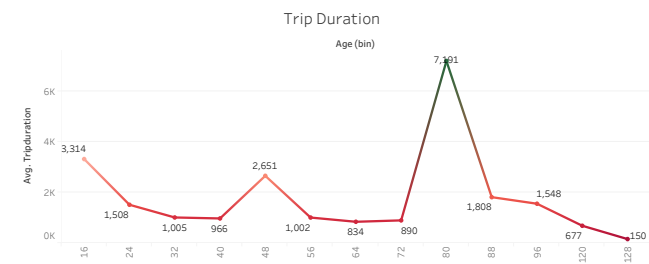


Storyline

- Top Stations, Age & Gender
- Stationwise performance manage...
- Location-wise and Hour-wise managem...
- More granular look at age and pivot tables
- Map



Storyline

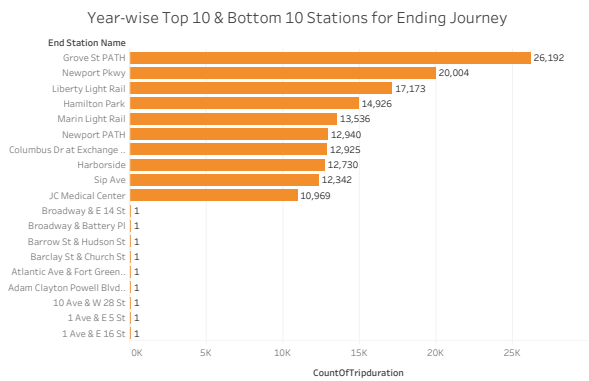
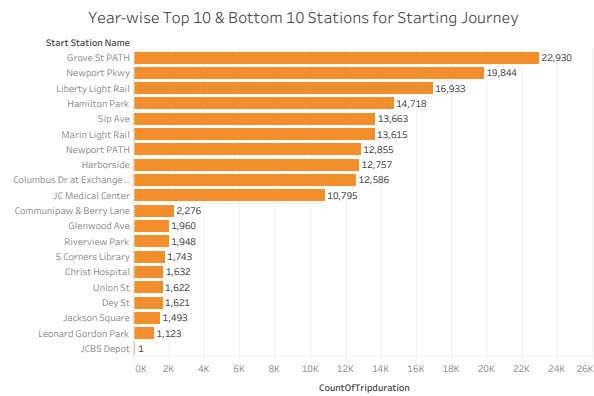
[Top Stations, Age & Gender](#)

Stationwise performance manage..

[Location-wise and Hour-wise managem...](#)

[More granular look at age and pivot tables](#)

[Map](#)



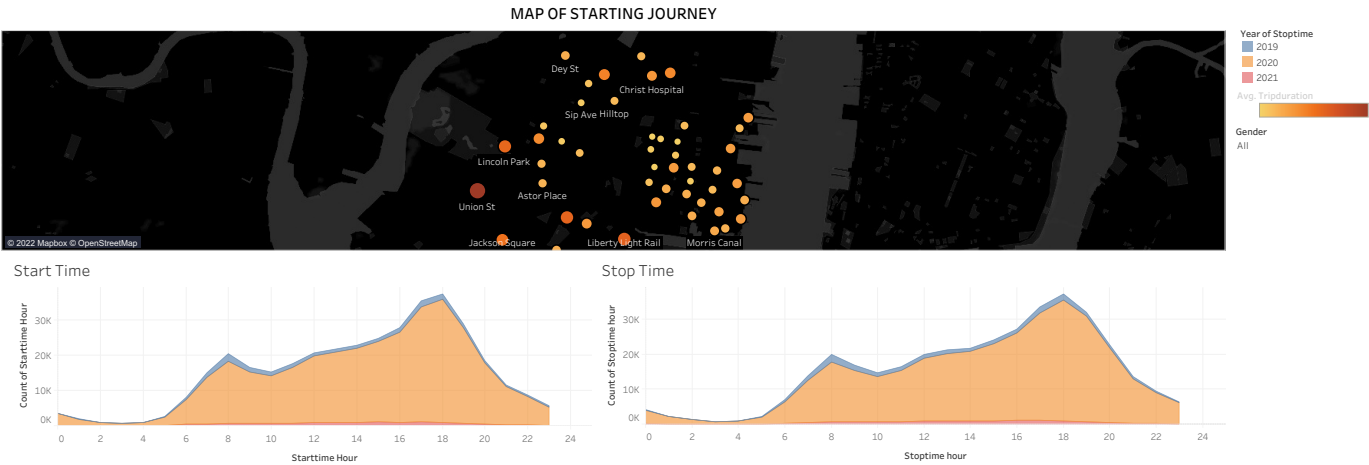
[Top Stations, Age & Gender](#)

[Stationwise performance manage..](#)

[Location-wise and Hour-wise managemen..](#)

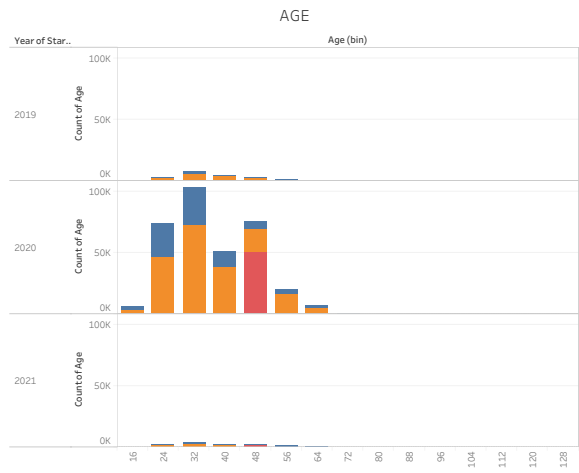
[More granular look at age and pivot tables](#)

[Map](#)



Storyline

- Top Stations, Age & Gender
- Stationwise performance manage..
- Location-wise and Hour-wise manage..
- More granular look at age and pivot tables
- Map



Catagories

Year of Star...	Usertype	Gender	Tripduration	Avg. Tripduration	Count of Tripduration
2019	Customer	Female	221,149	1,242	178
		Male	1,634,891	2,667	613
		Unknown	639,316	1,437	445
	Subscriber	Female	2,201,376	498	4,423
		Male	5,837,972	426	13,689
		Unknown	132,820	350	380
2020	Customer	Female	78,242,672	3,313	23,620
		Male	77,548,213	2,362	32,831
		Unknown	182,950,241	3,747	48,820
	Subscriber	Female	53,397,845	873	61,178
		Male	135,544,702	812	166,076
		Unknown	2,680,100	794	3,377
2021	Customer	Female	1,024,425	3,242	316
		Male	937,564	1,555	603
		Unknown	2,995,220	2,834	1,057
	Subscriber	Female	1,992,115	868	2,294
		Male	4,338,000	600	7,506
		Unknown			

Pivot Table

Year of Starttime	Tripduration	Avg. Tripduration	Count of Tripduration	Gender	Avg. Age
2019	772,136	935.922424242	825	Unknown	50
	2,422,525	526.521408389	4,601	Female	39
	7,472,863	522.504754580	14,302	Male	40
2020	131,640,517	1,552.401200500	84,798	Female	37
	185,630,341	3,556.341188191	52,197	Unknown	52
	213,092,915	1,066.493741461	199,807	Male	39
2021	3,016,540	1,155.762452107	2,610	Female	38
	3,159,168	2,621.716182573	1,205	Unknown	52

Storyline

Top Stations, Age & Gender	Stationwise performance manage...	Location-wise and Hour-wise manage...	More granular look at age and pivot tables	Map
----------------------------	-----------------------------------	---------------------------------------	--	-----

