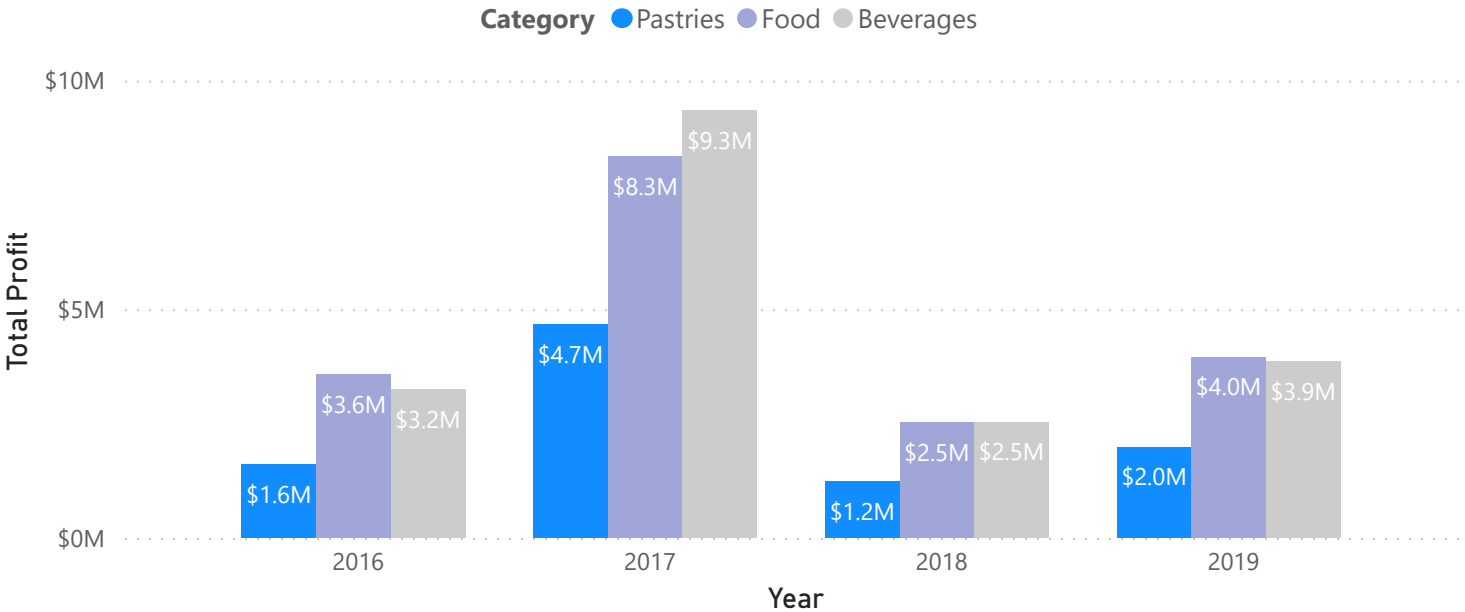


# Mega Coffee Sales Analysis (2016- 2019)

Total Profit by Year and Category

Category	2016	2017	2018	2019	Total
☐ Pastries					
Chocolate Twist	🔴 \$319,812.89	🟢 \$1,030,482.92	🔴 \$238,235.73	🟡 \$410,314.83	\$1,998,846.37
Chocolate Chip Muffin	🔴 \$344,015.74	🟢 \$847,236.48	🔴 \$230,222.00	🔴 \$397,001.66	\$1,818,475.88
Butter Croissant	🔴 \$320,997.99	🟢 \$916,178.36	🔴 \$256,056.49	🟡 \$408,588.47	\$1,901,821.31
Blueberry Muffin	🔴 \$321,925.27	🟢 \$971,558.89	🔴 \$247,322.97	🔴 \$361,035.98	\$1,901,843.11
Almond Croissant	🔴 \$306,829.43	🟢 \$901,824.01	🔴 \$266,500.63	🟡 \$411,051.54	\$1,886,205.61
Total	\$1,613,581.32	\$4,667,280.66	\$1,238,337.82	\$1,987,992.48	\$9,507,192.28
☐ Food	\$3,580,754.88	\$8,337,832.19	\$2,519,702.19	\$3,956,065.78	\$18,394,355.04
☐ Beverages	\$3,243,720.25	\$9,347,961.38	\$2,533,844.09	\$3,851,684.61	\$18,977,210.33
Total	\$8,438,056.45	\$22,353,074.23	\$6,291,884.10	\$9,795,742.87	\$46,878,757.65

Total Profit by Year and Category



Category

All

Product

All

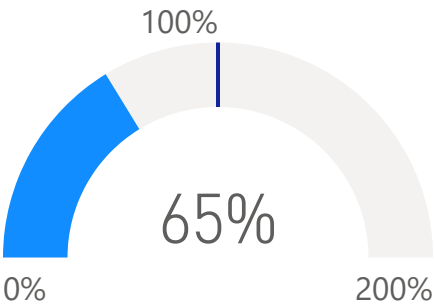
Location

All

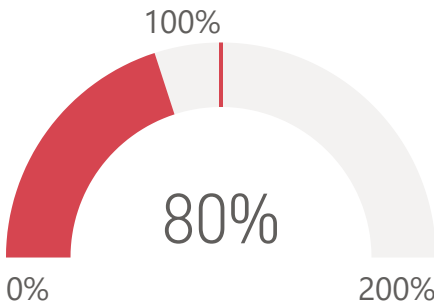
2016

2019

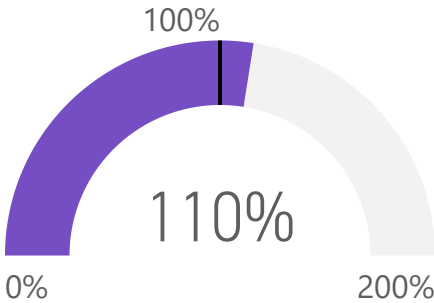
KPI 2016



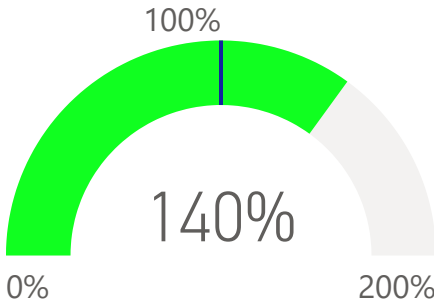
KPI 2017



KPI 2018



KPI 2019



## Total Profit by Country

