

Navigate to 127.0.0.1:5000. Ensure you see the following:

## Mock Stocks

### Sign In

Please log in:

log in

### Create Account

Please enter username and password to create account:

create

Sign In: Use credentials username: hjkl password: hjkl

Create Account:

Use a random username and password and ensure that you are logged in with that account.

Ensure logout button in top right works from both dashboards.

Current Funds: 497.52

## Add Funds

  
submit

## Buy

Symbol:  
Quantity:  

buy

## Sell

Symbol:  
Quantity:  

sell

## Shares

AAPL	4
NVDA	2
SBUX	10

Add funds:

Fill in a value and click submit. Ensure the Current Funds field increases by that amount.


Buy:

Buy 1 share of aapl. Ensure this is reflected in the table at bottom.

Sell:

Sell 1 share of aapl. Ensure this is reflected in the table at bottom.

Resize window to be smaller than original.

Mock Stocks

Current Funds: 497.52

## Add Funds

---

submit

## Buy

Symbol:

---

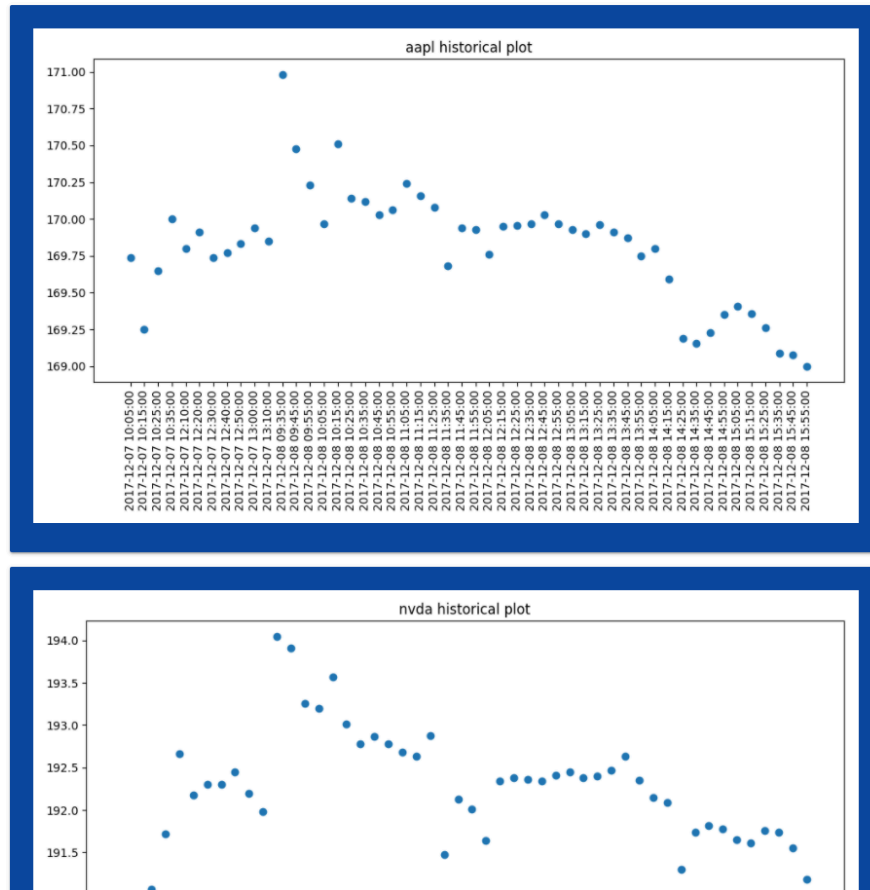
Quantity:

---

buy

Ensure logout is in hamburger menu at top left.

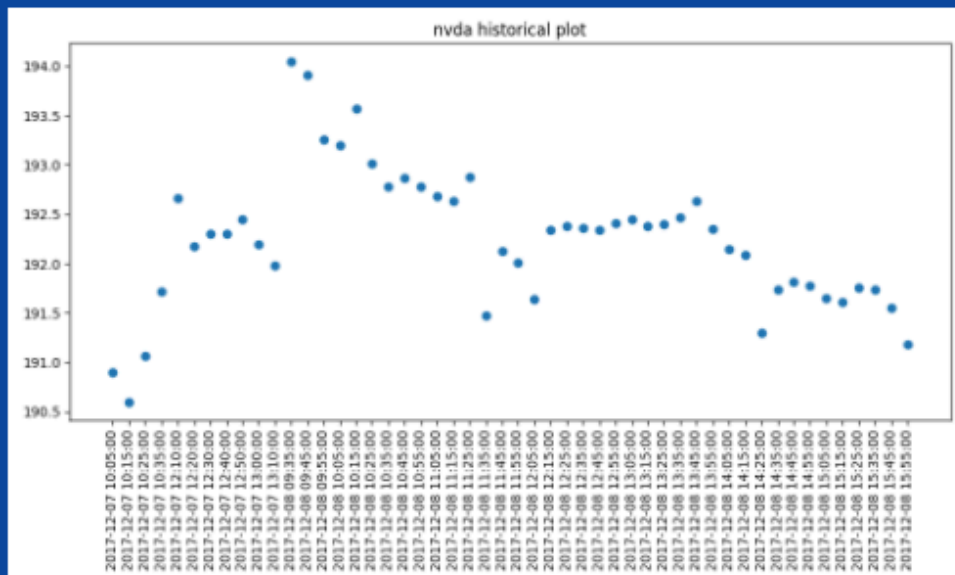
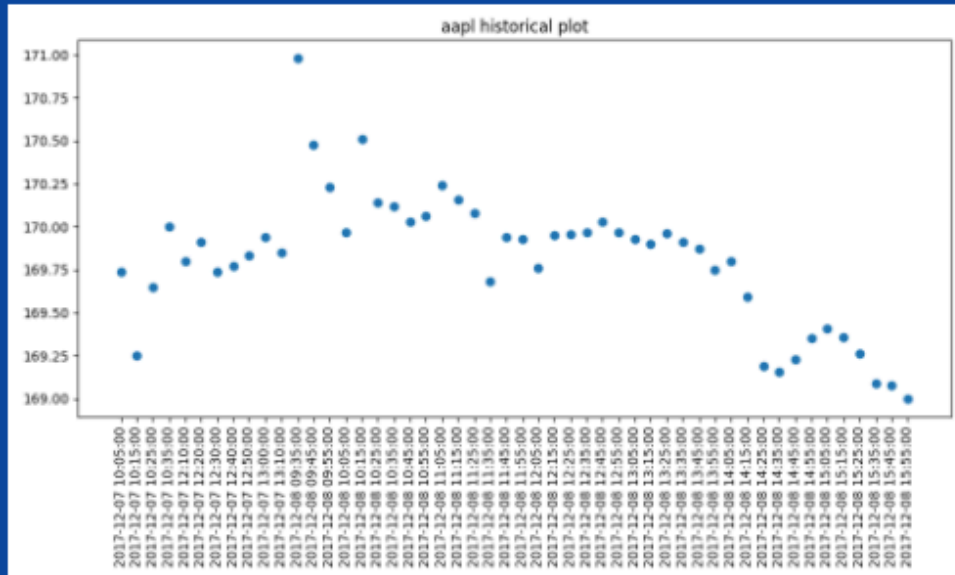
Click on the stats button in the top right and ensure all owned stocks have charts



Resize window and ensure the charts resize.



# Mock Stocks



sbux historical plot