

FileHomeInsertModelingViewOptimizeHelp

New page

New visualMore visuals

Key influencers

Decomposition tree

Narrative

Paginated report

Power Apps

Power Automate

Text box

Buttons

Shapes

Image

Add a sparkline

PagesVisualsAI visualsPower PlatformElementsSparklines

Search

Sujit Sarvaiya

Share

Academic View

Reset

Behavior Count6500

Avg Attendance1

Total Students1000

49.87Average Score

Average Score

Math

Science

English

History

Geography

0

200

400

600

Average Score

% Score by Term

50.2%

49.8%

49.6%

Term 3

Term 1

Term 2

Name	Subject	Sum of Score	% Score
Aaron Barnes	English	332	47%
Aaron Lopez	English	690	53%
Aaron Porter	English	343	57%
Aaron Roberts	English	251	36%
Aaron Vang	English	295	42%
Abigail Hurst	English	124	25%
Adam Meyer	English	432	62%
Adam Owen	English	137	46%
Adriana Hutchinson	English	287	57%
Alejandro Archer	English	157	52%
Alexander Allen	English	219	44%
Alexander Kelly	English	334	42%
Alexandra Bruce	English	476	48%
Alexandra Hall	English	362	52%
Alexis Brewer	English	270	39%
Alfred Ramirez	English	413	38%
Alicia Kane	English	299	60%
Alicia Parrish	English	446	56%
Alicia Pruitt	English	361	72%
Alicia Wilson	English	153	38%
Alisha Weiss	English	217	31%
Total		1496023	50%

Section

A

B

C

Term

Term 1

Term 2

Term 3

Class

1

2

3

4

5

Subject

English

Geograp...

History

Math

Science

Behavior Count

1K (19.57%)

1K (20.51%)

1K (19.58%)

1K (20.0...)

1K (19.57%)

1K (20.51%)

1K (19.58%)

1K (20.0...)

Visualizations

Build visual

Filters

Bookmarks

Search

A-Measure

% Score

Attendance %

Average Score

Avg % Score

Avg Attendance

Behavior Count

Column1

Performance ...

Total Students

Attendance csv

Date

Date Hierar...

Reason

Status

StudentID

Behavior csv

Values

Add data fields here

Drill through

Cross-report

Keep all filters

62%

Update available (click to download)

Page 1 of 2

Page 1

Page 2

Hot days ahead 27°C

Search

76

12:30 PM 2/19/2026

4 COLUMNS, 999+ ROWS Column profiling based on top 1000 rows PREVIEW DOWNLOADED AT 10:13 AM

Untitled - Power BI Desktop

Search

Sujit Sarvaiya

File Home Help

Clipboard Paste Get data Excel workbook OneLake catalog SQL Server Enter data Dataaverse Recent sources

Queries Transform data Refresh data

Relationships Manage relationships

Calculations New measure column New table Calculation group

Parameters New parameter

Security Manage roles View as

Q&A Language Linguistic Q&A

Sensitivity Public

Share

Properties

Data

Tables Model

Search

A-Measure

Column1

Scores csv

ExamType

MaxScore

Score

StudentID

Subject

Term

Attendance csv

Date

Reason

Status

StudentID

Students csv

Class

Gender

Name

Section

StudentID

Behavior csv

BehaviorType

Date

Notes

StudentID

A-Measure

Column1

All tables

Hot days ahead 27°C

Search

76

Update available (click to download)

12:30 PM 2/19/2026

" Student Performance

Academic View



Reset



Behavior...

6500

Avg...

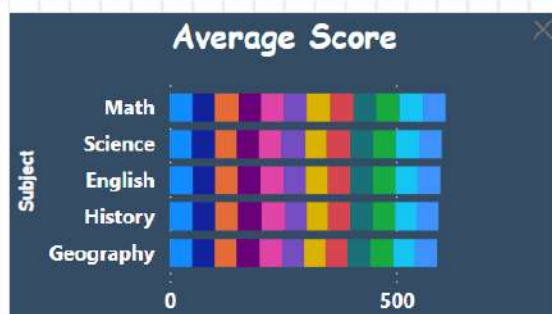
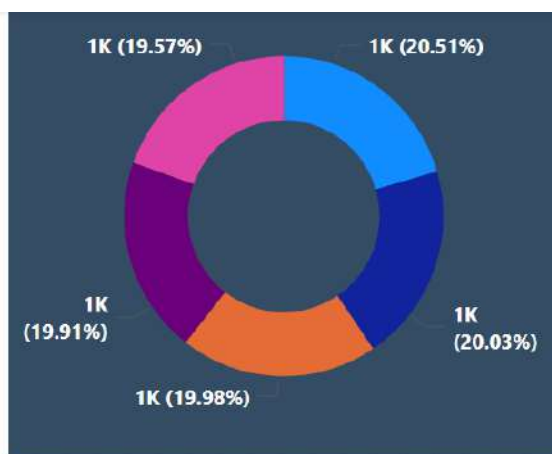
1

Total...

1000

49.87

Average...



0

500

Average Score

Name	Subject	Sum of Score	% S
Alejandro Archer	English	157	
Alexander Allen	English	219	
Alexander Kelly	English	334	
Alexandra Bruce	English	476	
Alexandra Hall	English	362	
Alexis Brewer	English	270	
Alfred Ramirez	English	413	
Alicia Kane	English	299	
Alicia Parrish	English	446	
Alicia Pruitt	English	361	
Alicia Wilson	English	153	
Alisha Weiss	English	217	
Alison Clark	English	400	
Alison Knight	English	354	
Total		1496023	

Mobile layout view

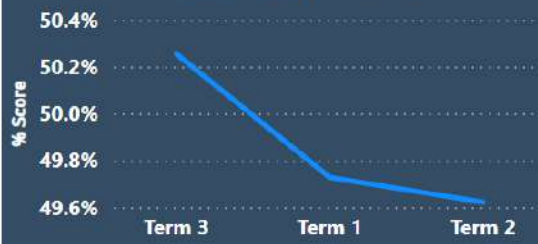
Section

Term

- ☐ A
- ☐ B
- ☐ C

- ☐ Term 1
- ☐ Term 2
- ☐ Term 3

% Score by Term



Class

- ☐ 1
- ☐ 2
- ☐ 3
- ☐ 4
- ☐ 5

Subject

- ☐ English
- ☐ Geography
- ☐ History
- ☐ Math
- ☐ Science