



FILTER BY CITY

All

FILTER BY ROOM TYPE

All

May, 2022

June, 2022

July, 2022



W 20

W 21

W 22

W 23

W 24

W 25

W 26

W 27

W 28

W 29

W 30

W 31



REVENUE

1.71bn



-0.82

REVPAR

7,347



-0.82

DSRN


2,528



-0.82

OCCUPANCY%

58%



-0.82

ADR

12,696



-0.82

REALISATION%

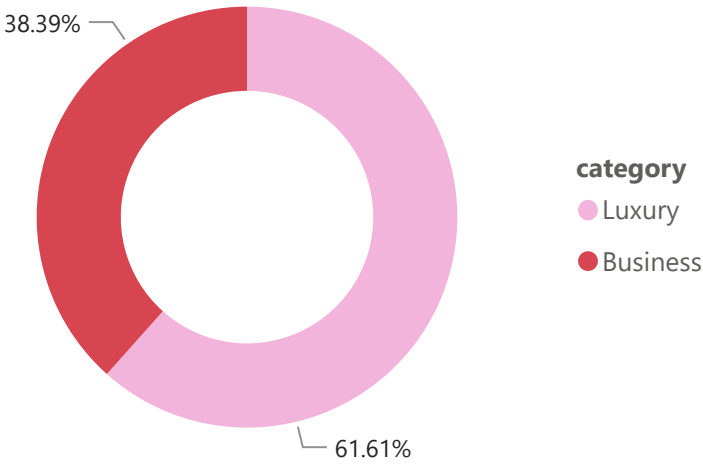
70%



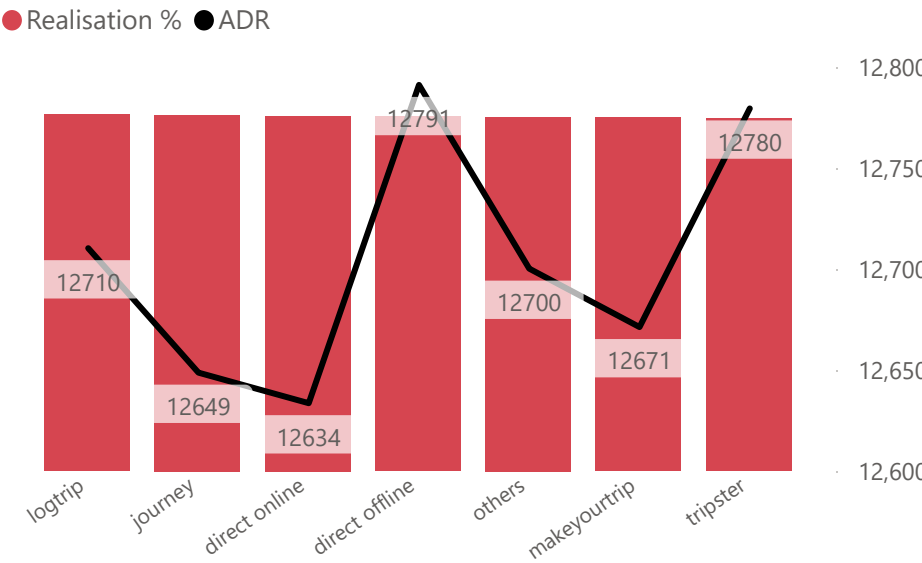
-0.82

	Occupancy %	ADR	Realisation %	RevPAR
Weekend	62.64%	12,725.49	70.59%	7,971.63
weekday	55.99%	12,683.18	69.95%	7,101.15
Total	57.87%	12,696.12	70.15%	7,347.15

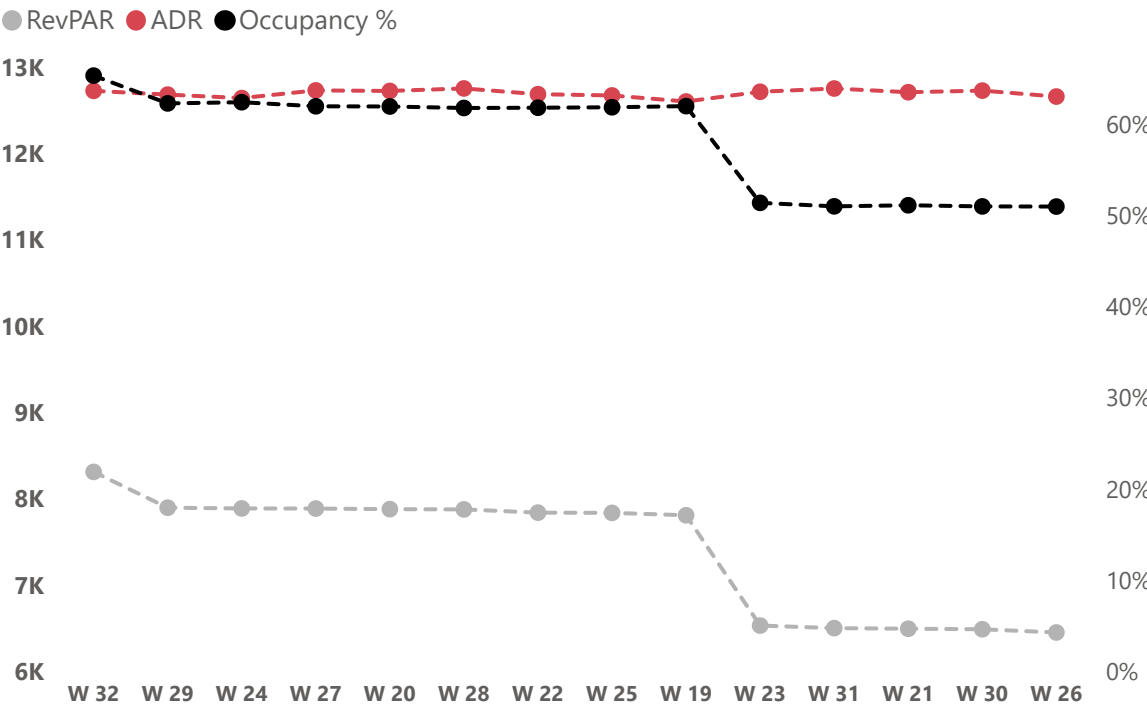
REVENUE BY CATEGORY



Realisation % and ADR by platform



Trends by key matrix



property by key metrics

property_id	property_name	city	Revenue	RevPAR	Occupancy %	ADR	DSRN	DBRN	DURN	Realisation %	Cancellation %	Average Rating
16559	Atliq Exotica	Mumbai	118M	10,640	65.92%	16,142	121	80	56	70.37%	24.61%	4.32
17563	Atliq Palace	Mumbai	102M	10,609	66.23%	16,019	104	69	49	70.66%	24.38%	4.29
17559	Atliq Exotica	Mumbai	94M	10,116	66.10%	15,304	101	67	47	70.81%	24.01%	4.32
16563	Atliq Palace	Delhi	89M	8,281	66.40%	12,472	117	78	54	69.99%	25.26%	4.27
17560	Atliq City	Mumbai	88M	7,776	53.14%	14,634	123	65	45	69.55%	25.06%	3.04
19562	Atliq Bay	Bangalore	82M	9,335	65.81%	14,185	96	63	45	70.46%	24.33%	4.28
19560	Atliq City	Bangalore	82M	8,989	65.65%	13,694	99	65	45	69.13%	26.38%	4.28
17558	Atliq Grands	Mumbai	75M	7,964	53.67%	14,839	102	55	38	69.92%	25.66%	3.05
17561	Atliq Blu	Mumbai	74M	9,452	66.28%	14,262	85	56	39	69.98%	24.52%	4.30
19561	Atliq Blu	Bangalore	73M	6,778	53.29%	12,720	117	62	44	69.79%	24.65%	3.08
18562	Atliq Bay	Hyderabad	69M	6,221	65.87%	9,444	121	80	56	70.18%	24.70%	4.30
19563	Atliq Palace	Bangalore	69M	6,778	53.49%	12,672	110	59	41	69.46%	25.35%	3.02
17564	Atliq Seasons	Mumbai	66M	7,410	44.62%	16,606	97	43	31	70.59%	24.79%	2.29
18560	Atliq City	Hyderabad	61M	6,084	66.19%	9,191	109	72	51	70.99%	24.03%	4.26
19559	Atliq Exotica	Bangalore	60M	6,868	53.83%	12,757	95	51	36	70.84%	24.48%	3.05
16561	Atliq Blu	Delhi	58M	8,626	65.78%	13,113	73	48	34	69.87%	25.51%	4.28
16562	Atliq Bay	Delhi	56M	6,260	53.46%	11,709	98	52	36	69.29%	25.27%	3.07
18561	Atliq Blu	Hyderabad	56M	5,693	65.60%	8,678	107	70	49	70.46%	24.17%	4.25
16560	Atliq City	Delhi	55M	6,285	53.70%	11,705	95	51	36	71.13%	24.12%	3.01
19558	Atliq Grands	Bangalore	54M	5,536	44.40%	12,467	107	48	33	70.03%	24.55%	2.36
Total			1709M	7,347	57.87%	12,696	2,528	1,463	1,026	70.15%	24.83%	3.62

Revenue by week no and category

category ● Business ● Luxury

