

# Swiggy Food Delivery Business Intelligence Dashboard Analysis

---



# Contents

- 01** Project Overview and Objectives
- 02** Business Area Analysis
- 03** Customer Analytics and Strategic Insights

01

# Project Overview and Objectives

# Project Introduction and Purpose

## Swiggy BI Dashboard Overview

An interactive tool for analyzing Swiggy's business performance metrics efficiently.



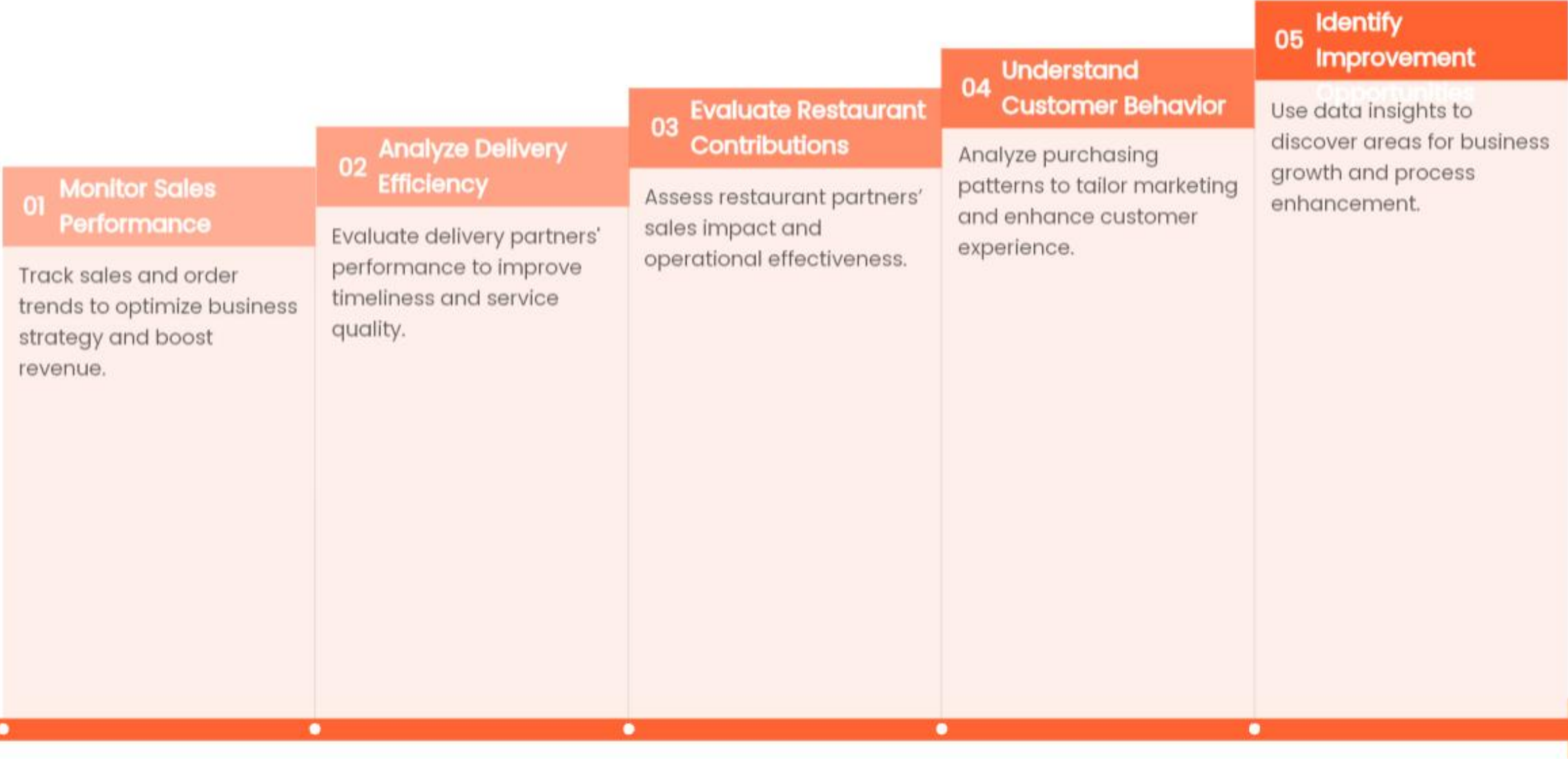
## Power BI Interactive Features

Enables detailed insights through dynamic data visualization and user interaction.

## Presenter Information

Analysis presented by Sujith Kumar,  
specializing in business intelligence solutions.

# Project Goals and Impact



**02**

# **Business Area Analysis**

# Orders & Revenue

Sales & Orders

Track total sales of ₹4M and 5K orders.

Monthly Trends

Analyze sales patterns by season.

Avg. Order Value

Average order is ₹884.98.

Popular Cuisines

Top cuisines & revenue leaders.

Marketing Value

Data supports pricing strategies.

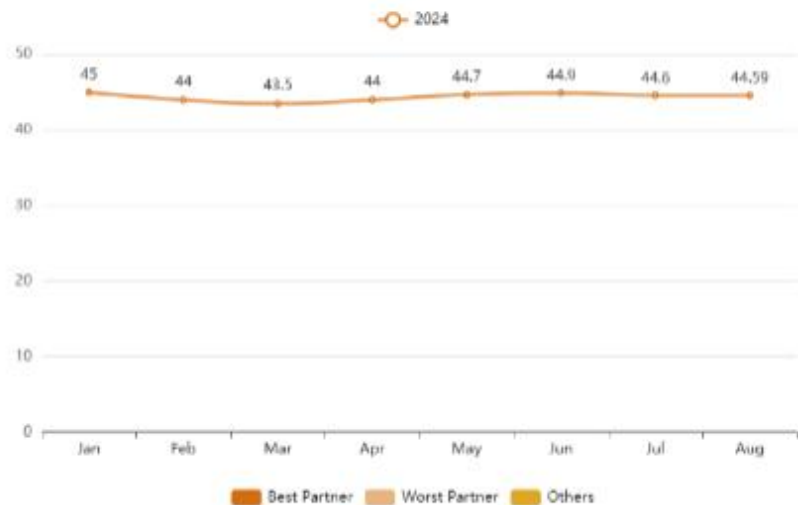


Metric	Value
Total Sales	₹4,000,000
Total Orders	5,000
Average Order Value	₹884.98

# Delivery Ops

## Time Efficiency

Average delivery time is 44.59 minutes overall.



## Partner Ranking

Best and worst delivery partners identified clearly.



## Monthly Trends

Delivery performance trends shown monthly.



## Workload Balance

Workload distribution among partners monitored.

## Business Value

Focus on performance monitoring and optimization.



# Restaurant

## Orders

Top restaurants' order average compared

## Sales Trend

Sales performance tracked over time

## Cuisine Popularity

Cuisine demand and popularity trends  
Supports strategic growth decisions



**03**

# **Customer Analytics and Strategic Insights**

# Key Business Insights Summary



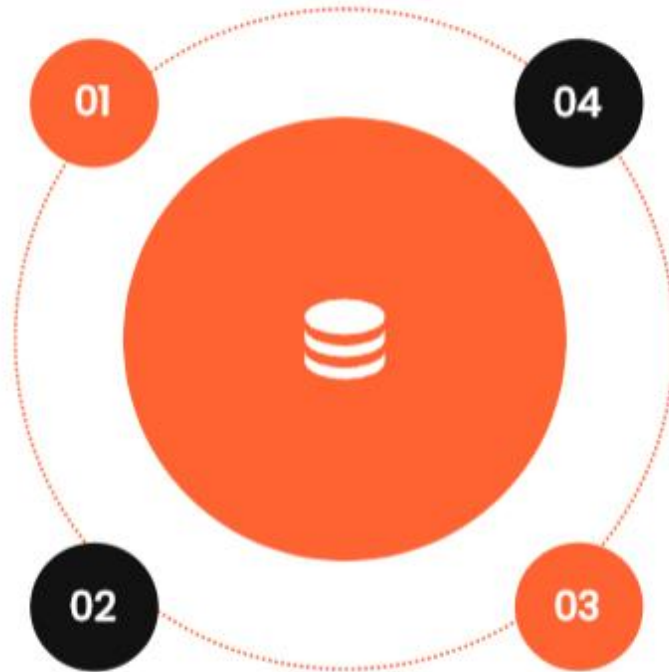
# Project Conclusion and Outcomes

## Transforming Data into Insights

Dashboard turns raw data into clear, actionable business insights effectively.

## Enabling Revenue and Efficiency

Supports data-driven growth and improves operational efficiency consistently.



## Driving Strategic Decision-Making

Facilitates smarter, strategic choices for Swiggy's sustained business growth.

## Strengthening Partnerships and Loyalty

Enhances collaboration with restaurants and boosts customer loyalty programs.

The background of the slide features a stylized, artistic illustration of sand dunes. The dunes are rendered in various shades of orange, from light peach to deep, dark brown, creating a sense of depth and texture. The lighting suggests a sunset or sunrise, with the sky transitioning from a lighter orange at the top to a darker, more saturated orange at the bottom. The overall mood is serene and appreciative.

# Thanks