

SRS Document
Airline Reservation System

**Submitted in partial fulfillment of the requirements of the degree of Master of
Software Engineering**

SUJITH RAMAN S
MCA Project

SUBMITTED TO
ANITA JAMES

TABLE OF CONTENTS

1. Introduction.....	4
1.1 Purpose and Motivation	4
1.2 Project Overview.....	4
1.3 References	4
2. Overall Product Description	5
2.1 Product Perspective	5
2.2 Product Features.....	5
2.3 User Characteristics.....	8
2.4 Constraints.....	9
2.5 Assumptions and Dependencies.....	9
3. Specific requirements	9
3.1 External Interfaces.....	9
3.1.1 User Interface	9
3.1.2 Hardware Interface	11
3.1.3 Software Interface.....	11
4. Functional Requirements	11
4.1 User Registration	11
4.2 User Login.....	11
4.3 Contact the Company	12
4.4 Booking Instructions.....	12
4.5 Booking flights.....	12
4.6 Book Motels	13
4.7 Booking Packages.....	13
4.8 Admin Login/Logout	13
4.9 Add/Delete or Modify Customer Information	14
4.10 Add/Delete of Modify Flight Information.....	14
4.11 Cancellation of Reservations.....	14
4.12 E-mail confirmations	15

4.13	Modify details of webpage.....	15
4.14	Add/Delete or Modify Motel Information	16
4.15	Add/Delete or Modify Package Information	16
5.	Performance Requirements	16

1. INTRODUCTION

1.1 PURPOSE AND MOTIVATION

The main purpose of this SRS document is to list the requirements of the Airline Reservation System project. This document also helps us to collect and analyze the ideas gathered for the project. This SRS document will be subject to change, if more requirements are added to the project. This document is mainly prepared to set stage for the design phase of the project. The document being prepared is the first version of SRS document for the Airline Reservation System project.

C#.NET is a new technology which is being used a lot in the IT field. My interest to learn this new technology has prompted me to take up this project, which would set the stage for the applications I would be developing in the future.

1.2 PROJECT OVERVIEW

The Airline Reservation System project is an implementation of a general Airline Ticketing website like Orbitz, which helps the customers to search the availability and prices of various airline tickets, along with the different packages available with the reservations. This project also covers various features like online registration of the users, modifying the details of the website by the management staff or administrator of the website, by adding, deleting or modifying the customer details, flights or packages information. In general, this website would be designed to perform like any other airline ticketing website available online.

1.3 REFERENCES

Some of the references used for preparing the SRS document include:

1. <http://inkboard.sourceforge.net/docs/SRSDocument.pdf>
2. www.orbitz.com
3. IEEE document for Software Requirements Specifications
4. E-Draw software is used to generate the use case diagrams
5. wikipedia
6. MSE Portfolio presentation I lecture by Dr. Deloach, on the CIS website

2. OVERALL PRODUCT DESCRIPTION

2.1 PRODUCT PERSPECTIVE

The Airline Reservation System project uses the .NET framework 1.1 and is completely independent. The project itself is a bigger product and does not need to be introduced into a larger system. The application would be running on a Windows XP/2000 Operating system

2.2 PRODUCT FEATURES

The Airline Reservation System has the following features:

This project is mainly intended for two types of audiences. One is the customer or the end user and the other is the administrator of the website. Some of the major functions of the product can be categorized under two different categories that are for the administrator and the user.

Customer / End user activities

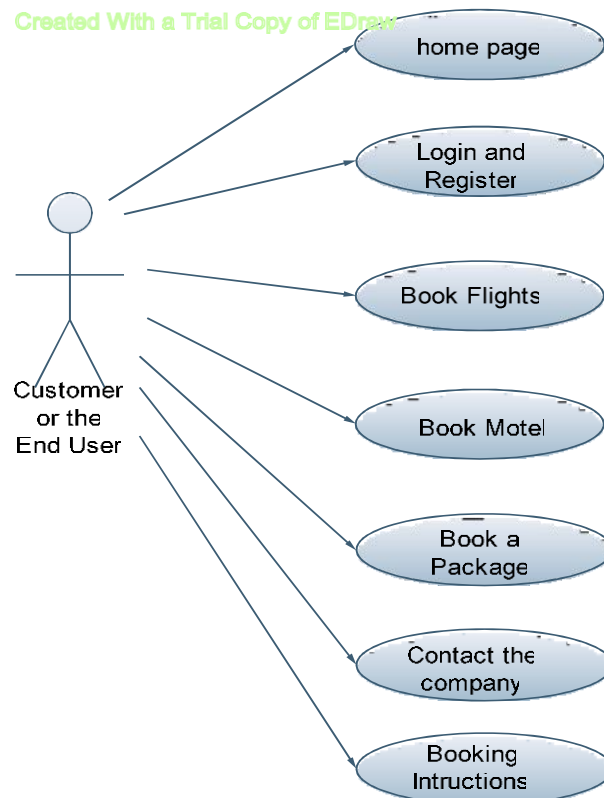


Fig: Customer Use Case Diagram

The above use case diagram depicts all the functions or activities that a user or a customer can perform on the application. They can be discussed in detail as follows:

Home Page: Like all the other airline websites available online, the user can access the user home page of the Airline Reservation System website, after he logs into the system. Here, he can look up information regarding flights, packages and motels.

Login and Register: The Airline Reservation System also comes with the customer registration details page, where the customer can enter his details and register. He can also create a username and password. Moreover, he will also be able to modify the registration information in case of a change in his e-mail address or any other information.

Booking Flights: The customer can also search for the flights available and reserve his place on the flight by purchasing a ticket.

Book Motels: Different Airline websites like Orbitz also offer various deals for booking Motels along with the airline tickets. So, the customer will also be able to view this functionality on the website.

Book Packages: This functionality is similar to the motel booking function, except the fact that the customer can look up various touring packages available at the person's destination.

Contact the Company: The Customer can also call the company if he has any concerns or questions related to the bookings he has made online.

Booking Instructions: The website also provides instructions to the customers on how to book airline tickets or motels along with the different packages.

Some of the functions of the Airline Reservation System, such as creating, maintaining and updating the database are available only to the administrator. The functions of the administrator, explained in detail are as follows:

Administrator Activities

Login/Logout: The administrator has to login first in order to be able to make changes to the Airline Reservation System, by adding, deleting or modifying the data in the Airline Reservation System database. After making the necessary changes, he then has to logout of the system, in order to prevent misuse of the data.

Add/Delete/Modify Customer Information: Daily the Airline Reservation System will have many customers registering with the website and many of them unsubscribing. Only the administrator will have the sole rights to modify the database accordingly.

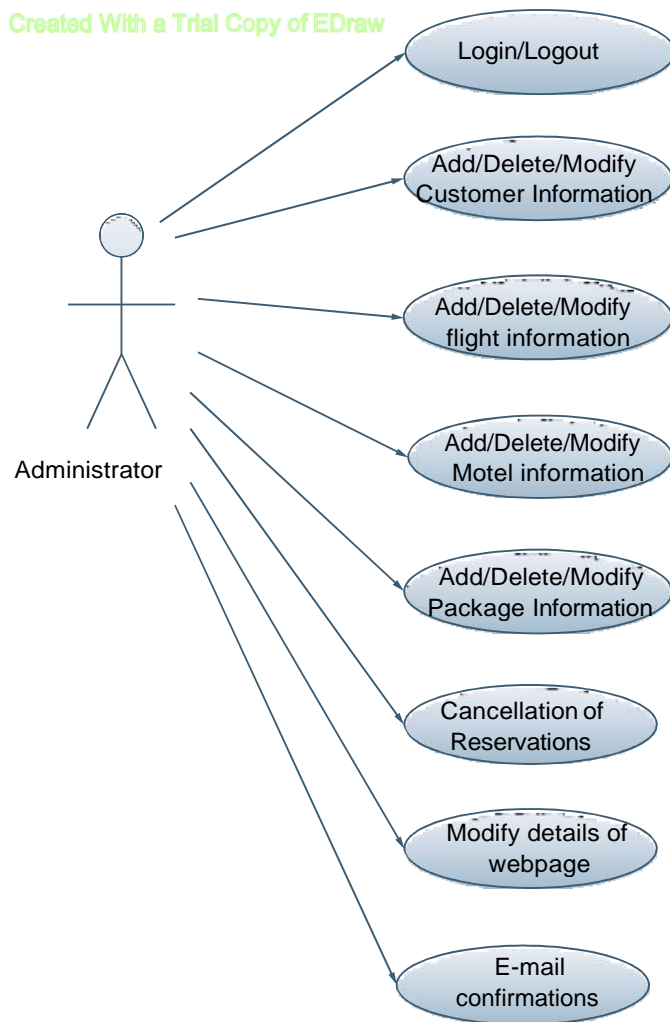
Add/Delete/Modify Flight Information: The Administrator also has the sole rights to add, delete or modify the flight information. Sometimes, flights get cancelled for some reason, so such flights would be removed from the list of flights available to the customer. Similarly whenever any flight information has to be modified or if any new flights need to be added to the database, these operations are performed by the administrator.

Add/Delete/Modify Motel Information: The administrator can also add/delete or modify information related to different motels. This information can be the number of rooms available at the motel, the prices etc.

Cancellation of Reservations: Sometimes, after making a reservation, a customer might cancel the reservation he has made. So, the administrator also handles such special situations and sends the customer an e-mail confirmation after deleting the specific transaction.

E-mail confirmations: Whenever a customer makes or cancels a reservation, the administrator is responsible for sending confirmation e-mails to the customer, confirming the transaction.

Administrator Use Case Diagram



2.3 USER CHARACTERISTICS

There are two kinds of users for the Airline Reservation System. One is the customer and the other is the administrator. The customers do not need to have any prior training to use the application. However, instructions for making flight and motel reservations would be

provided to them on the airline website. The administrators would however need to be trained in order to use the application.

2.4 CONSTRAINTS

Incase of changes made to the database, the application should be able to show the updated information on the website, without much delay. The database for the project is designed to be of moderate size. Currently, the application is designed to be able to run in Internet Explorer. The Airline Reservation system will be designed in such a way that, it can be run on a Windows XP/2000 and IIS server. The .NET technology will be used to code the project and SQL server 2000 will act as the database for the project. The project will run on Internet Explorer and it should be installed on User's system.

2.5 ASSUMPTIONS AND DEPENDENCIES

There are no assumptions as of now. To be updated in later versions of the SRS document.

3. SPECIFIC REQUIREMENTS

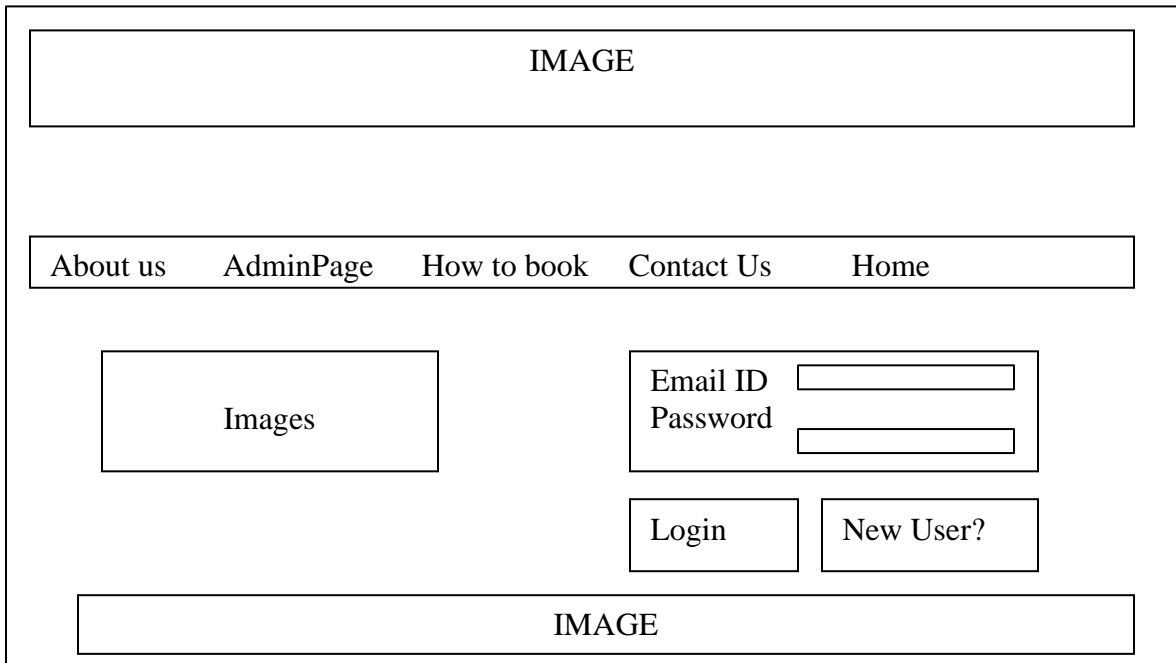
3.1 EXTERNAL INTERFACES

The different types of interfaces that we would come across while developing the Airline Reservation System application are as follows:

- User Interface
- Hardware Interface
- Software Interface

3.1.1 USER INTERFACE

There are two types of users for the Airline Reservation System project. One is the customer and the other is the administrator. Both the customer and administrator user interface would be a graphical user interface. The graphical user interface for the customer home page would be as follows:



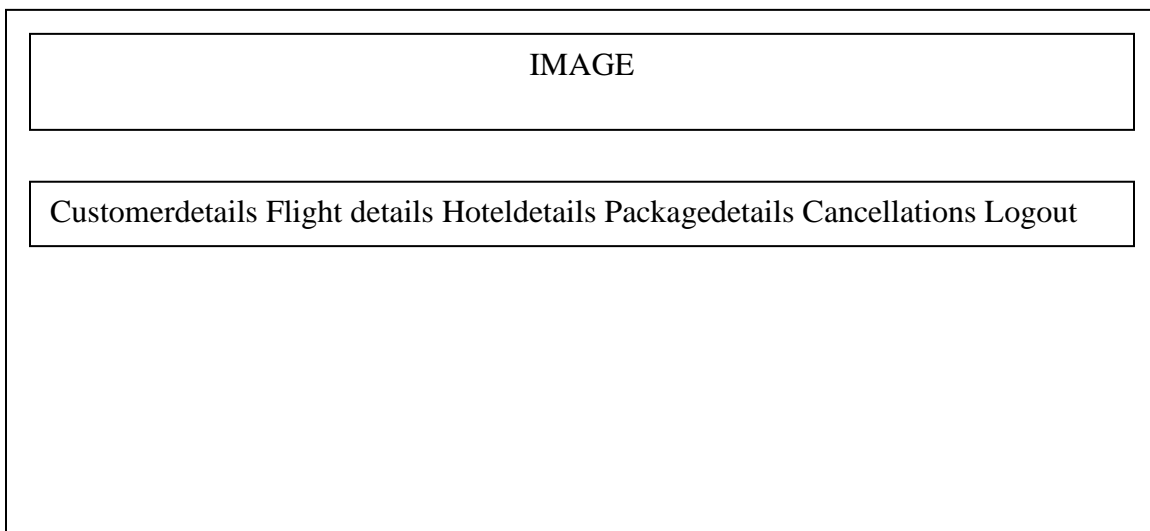
The diagram illustrates the layout of a sample Customer GUI. It is enclosed in a large rectangular frame. At the top, there is a horizontal rectangle labeled "IMAGE". Below this, a horizontal navigation bar contains five links: "About us", "AdminPage", "How to book", "Contact Us", and "Home". The main content area is divided into two columns. The left column contains a rectangle labeled "Images". The right column contains a login section with two input fields: "Email ID" and "Password". Below these fields are two buttons: "Login" and "New User?". At the bottom of the frame, there is another horizontal rectangle labeled "IMAGE".

Figure representing the sample Customer GUI

The Graphical User Interface would mainly consist of Hyperlinks, Data entry fields like the E-mail Id field, push down buttons like the Login button etc.

The administrator of the website would also have a similar Graphical User Interface. After an administrator logs onto the system, the home page for the administrator would be as follows:

Figure representing the sample Administrator Interface



The diagram illustrates the layout of a sample Administrator Interface. It is enclosed in a large rectangular frame. At the top, there is a horizontal rectangle labeled "IMAGE". Below this, a horizontal navigation bar contains six links: "Customerdetails", "Flight details", "Hoteldetails", "Packagedetails", "Cancellations", and "Logout". The rest of the frame is empty.

3.1.3 SOFTWARE INTERFACE

The application should run on a Windows XP/2000 Operating System. Since the application needs a database to store all the customer details, airline, motel and package information, SQL server 2000 would be used.

Visual Studio.NET 2003 would be used for creating the application. All the coding will be done in C#.

4. FUNCTIONAL REQUIREMENTS

The functional requirements of the Airline Reservation System are divided among the customer and the administrator of the application.

These functional requirements can be explained in detail as follows:

4.1 Use Case name: User Registration

- **Description:** This use case describes the scenario where the user registers with the application by providing all the necessary details, in order to make reservations or bookings for flights, motels, special packages.
- **Actor:** User or the Customer
- **Input:** The user or the customer will have to provide all the necessary details present in the customer registration form of the application.
- **Output:** All the details entered in the customer registration page will be verified and accepted by the system into the database.

4.2 Use Case name: User Login

- **Description:** This use case describes the scenario where the user logs into the application, with the username and password he has provided while registering with the system.
- **Actor:** User or the Customer
- **Input:** The user or the customer creates a username and password at the time of registering with the system. He then uses them to logon to the system and make reservations or view any information.

- **Output:** The application then verifies the authenticity of the username and password that the customer has provided and allows the user to view the information available on the system, if the username and password are valid.

4.3 Use Case name: Contact the company

- **Description:** This use case describes the scenario where the user contacts the company for any information.
- **Actor:** User or the Customer
- **Input:** The customer can contact the airline company, requesting them for any information he needs.
- **Output:** The application verifies the authenticity of the username and password that the customer has provided and allows the user to view the contact information for the company.

4.4 User Case name: Booking Instructions

- **Description:** This use case describes the scenario where the user views the instructions for booking flights, packages, or motels.
- **Actor:** User or the Customer
- **Input:** After the customer logs onto the application with his username and password, he can look up the instructions posted on the website for booking flights, packages or motels.
- **Output:** The application verifies the authenticity of the username and password and displays the how to book instructions page.

4.5 Use Case name: Book Flights

- **Description:** This use case describes the scenario where the user books airline tickets.
- **Actor:** User or the Customer
- **Input:** After logging into the application, the customer looks up the information related to various airlines and checks the availability of seats on flights. If he finds that there are any available tickets, he then purchases them.

- **Output:** The application verifies the authenticity of the username and password and then displays information related to various flights to the customer.

4.6 Use Case name: Book Motel

- **Description:** This use case describes the scenario where the user books motels at the time of airline ticket reservation
- **Actor:** Customer or the user
- **Input:** After logging onto the application, the customer looks up the information for all the available motels at his destination.
- **Output:** The application verifies the authenticity of the username and password and then displays information pertaining to various motels at the customer's destination.

4.7 Use Case name: Booking Packages

- **Description:** This use case describes the scenario where the user books different touring packages at the airline ticket reservation
- **Actor:** Customer or the user
- **Input:** The customer looks up information regarding various touring packages available at his destination at the time of airline ticket reservation.
- **Output:** The application verifies the authenticity of the username and password of the customer and then displays information of various touring packages available at customer's choice of place.

The administrator activities use cases will be described here:

4.8 Use Case name: Login/Logout

- **Description:** This use case describes the scenario where the administrator of the application, logs into the system and logs out after the work is done.
- **Actor:** Administrator
- **Input:** The administrator of the website logs into the application with the username and password provided to him.

- **Output:** The application verifies the authenticity and displays the home page of the administrator.

4.9 Use Case name: Add/Delete or Modify Customer information

- **Description:** This use case describes the scenario where the administrator adds, deletes or modifies customer information in the system database
- **Actor:** Administrator
- **Input:** The administrator of the applications logs onto the system with his username and password.
- **Output:** The application authenticates the administrator, and then displays the page where the administrator can add new customers to the database, or delete existing customers or modify details of customers in the database.

4.10 Use Case name: Add/Delete or Modify flight information

- **Description:** This use case describes the scenario where the administrator adds, deletes or modifies flight information in the application database
- **Actor:** Administrator
- **Input:** The administrator logs onto the system with the username and password provided to him.
- **Output:** The application authenticates the administrator, by verifying the username and password. Then the application displays the page where the administrator can add new flights to the database, delete the flights that have been cancelled or modify information for the flights.

4.11 Use Case name: Cancellation of Reservations

- **Description:** This use case describes the scenario where the administrator handles the cancellation of reservations by the customers.
- **Actor:** Administrator
- **Input:** The administrator logs onto the system with the given username and password.

- **Output:** The application authenticates the administrator and then displays the page where the administrator looks up the id of the customer who has requested cancellation of reservation. After canceling the reservation, the administrator then sends a confirmation e-mail to the customer.

4.12 Use Case name: E-mail confirmations

- **Description:** This use case describes the scenario where the administrator sends e-mail confirmations to the customers of the application.
- **Actor:** Administrator
- **Input:** The administrator logs onto the application with the username and password provided.
- **Output:** The application then authenticates the administrator and displays the page where the administrator can send e-mail confirmations to the customer. These e-mail confirmations may be sent in cases where the customer has cancelled a reservation or changed the personal information available on the website.

4.13 Use Case name: Modifying details of webpage

- **Description:** This use case describes the scenario where the administrator logs onto the application to modify the details of the airline website
- **Actor:** Administrator
- **Input:** The administrator logs onto the application with the username and password provided to him
- **Output:** After verifying the username and password of the administrator, the application then allows the administrator to login. The administrator can then browse through the website and change the details of any webpage in the Airline Reservation system application.

4.14 Use Case name: Add/Delete or Modify Motel information

- **Description:** This use case describes the scenario where the administrator adds, deletes or modifies motel information in the database.
- **Actor:** Administrator
- **Input:** The administrator logs onto the system with the username and password provided to him.
- **Output:** The application authenticates the administrator, by verifying the username and password. Then the application displays the page where the administrator can add new motels to the database, delete a specific motel from the list of motels, since there are no more available rooms there. He can even update the price per room of each motel. To make it easier, the administrator might assign a unique id for each hotel.

4.15 Use Case name: Add/Delete or Modify package information

- **Description:** This use case describes the scenario where the administrator adds, deletes or modifies package information in the application database
- **Actor:** Administrator
- **Input:** The administrator logs onto the system with the username and password provided to him.
- **Output:** The application authenticates the administrator, by verifying the username and password. Then the application displays the page where the administrator can add new packages to the database, delete the packages that are no longer available or modify information for any particular package.

5. PERFORMANCE REQUIREMENTS

The Airline Reservation System application should be able to respond to the queries submitted by the customer without much delay. When a user searches for a flight leaving from a particular place to another place, the application should not take much time to return the results, similarly for the motel and package information. Considering that the application is of moderate size, it should be able to display 10 results at a time on each page, when the customer looks up for any particular data. Since the Airline Reservation

websites have much traffic, the user should also be able to logon to the system using high speed internet. Most of the requests sent to the application should be answered in less than 5 seconds.