

Project Report

Team ID	NM2023TMID05207
Project Name	Power Library Management

Submitted by

TEAM LEADER : SUJITHRA P

TEAM MEMBER 1 : DHANEESWARI D

TEAM MEMBER 2 : VARSHA K S

TEAM MEMBER 3 : RUBINI J

PROJECT REPORT FORMAT

1.INTRODUCTION

1.1 Project Overview

1.2 Purpose

2.LITERATURE SURVEY

2.1 Existing problem

2.2 References

2.3 Problem Statement Definition

3.IDEATION & PROPOSED SOLUTION

3.1 Empathy Map Canvas

3.2 Ideation & Brainstorming

4.REQUIREMENT ANALYSIS

4.1 Functional requirement

4.2 Non-Functional requirements

5.PROJECT DESIGN

5.1 Data Flow Diagrams & User Stories

5.2 Solution Architecture

6.PROJECT PLANNING & SCHEDULING

6.1 Technical Architecture

6.2 Sprint Planning & Estimation

6.3 Sprint Delivery Schedule

7.CODING & SOLUTIONING

7.1 Feature 1

7.2 Feature 2

7.3 Database Schema (if Applicable)

8. PERFORMANCE TESTING

8.1 Performance Metrics

9. RESULTS

9.1 Output Screenshots

10.ADVANTAGES & DISADVANTAGES

11.CONCLUSION

12.FUTURE SCOPE

13.APPENDIX

13.1 Source Code

13.2 GitHub & Project Demo Link

1.INTRODUCTION

In an age defined by information technology and digitalization, libraries play a pivotal role in the dissemination of knowledge and the empowerment of communities. To adapt and thrive in this dynamic landscape, libraries are embracing a comprehensive approach known as "Power Library Management." This paradigm shift represents a fundamental transformation in how libraries are managed, organized, and how they engage with their patrons. Power Library Management begins with a profound digital transformation. Traditional libraries, built around the concept of physical books and static collections, are evolving into vibrant digital hubs. This shift is driven by the recognition that knowledge is no longer confined to the pages of printed books but is increasingly found in the vast realm of digital resources, including e-books, e-journals, databases, and multimedia content. By effectively harnessing these digital assets, libraries expand their reach and provide 24/7 access to information. One of the core principles of Power Library Management is automation. Libraries are increasingly automating routine and time-consuming tasks, from cataloging and acquisitions to circulation and reporting. This not only saves valuable staff time but also ensures accuracy and consistency in library operations. Automation empowers libraries to efficiently manage their resources and focus on more value-added services.

1.1 Project overview :

Power Library Management is a comprehensive project aimed at efficiently managing a library's resources and enhancing the user experience. This system offers a user-friendly interface for both library staff and patrons. The system maintains a digital catalog of books, journals, and multimedia materials, making it easy to search and access information. Patrons can create accounts, reserve items, and check their borrowing history, while librarians can manage user data and issue/receive items. The system tracks item availability, automates reordering, and generates reports to optimize resource allocation. Streamlined self-checkout stations or librarian-assisted transactions reduce wait times and improve service quality. Patrons can reserve items online, and they receive notifications when items are ready for pick-up. Automating fine calculations and notifications for overdue items enhances financial transparency. Reporting and Analytics: Customizable reports help library administrators make data-driven decisions for resource acquisition and allocation. A mobile app extends library services, allowing users to search the catalog, renew items, and receive notifications on their devices. Power Library Management empowers libraries to modernize their operations, increase user satisfaction, and adapt to changing information management needs in the digital age.

1.2 Purpose

The purpose of a power library management system typically involves: It helps manage and organize power-related resources, such as books, journals, articles, and digital content. It provides easy access to power-related information for researchers, students, and professionals. It categorizes power-related materials for efficient searching and retrieval. It offers services like borrowing, renewing, and returning materials, as well as interlibrary loans. It aids in selecting and acquiring new power-related materials to keep the collection up-to-date. It may include managing digital resources, databases, and e-books related to power studies. It tracks usage and helps in making decisions about resource allocation and collection development. It may facilitate cooperation with other libraries and institutions to share resources. It may be involved in preserving and archiving important power-related documents and materials. It offers assistance to users in finding and utilizing power-related information effectively. The specific purpose and features of a power library management system can vary depending on the institution's needs and the scope of its collection.

2.LITERATURE SURVEY

Digital Transformation of Libraries:

Research on how libraries are adopting digital technologies to improve power management, including energy-efficient lighting and HVAC systems, to reduce energy consumption and operational costs.

Library Automation and Energy Efficiency:

Studies on library automation systems that help manage resources efficiently, optimize power usage, and control environmental conditions.

Sustainable Library Buildings:

Research on the design and construction of sustainable library buildings that incorporate energy-efficient technologies, renewable energy sources, and power management strategies.

Influence of Library Leaders:

Articles examining the role of library directors and administrators in shaping library policies and power structures, including decision-making processes.

Library Governance and Authority:

Analysis of power dynamics within library organizations, such as the influence of library boards, governing bodies, and stakeholders on library management.

Library Leadership and Change Management:

Research on the impact of effective leadership on implementing changes in library management, including technology adoption and energy-efficient practices.

Library Services and User Empowerment:

Studies on how libraries empower users through access to information, digital resources, and educational programs.

Library Consortia and Collaborative Management:

Investigations into the power dynamics of library consortia and collaborative management models, focusing on resource sharing and collective decision-making.

2.1 Existing problem

The existing problems in power library management systems include issues related to complexity and usability, cost and budget constraints, data migration and integration challenges, limited customization, inadequate user support, data privacy and security concerns, scalability and performance limitations, interoperability issues, user engagement and modernization challenges, ongoing staff training needs, mobility and accessibility concerns, vendor lock-in, content management gaps, and reporting and analytics limitations. These issues can hinder the efficient operation of libraries, limit user engagement, and pose data security risks, necessitating careful selection and management of library management systems to address these challenges and ensure the effective delivery of library services in the digital age.

2.2 References

- The concept of using blockchain technology to track and manage library-related data and initiatives has gained attention as a potential solution for enhancing transparency, traceability, and accountability in the fight against climate change. While this field is still in its early stages, there are several projects and research papers that explore the integration of blockchain in power library and management solutions. Here are some references and resources:
- "Blockchain and Climate: Can Smart Technologies Boost Environmental Sustainability?" by Shuang

Liang, Zhiwei Yu, et al. (2019)

- This paper discusses the application of blockchain and IoT technologies in environmental monitoring and tracking. It explores how these technologies can enhance climate change efforts.
- "Climate Chain Coalition"
- The Climate Chain Coalition is an initiative that brings together various organizations, governments, and stakeholders to explore the potential of blockchain for climate action. Their website offers insights and resources on the subject. Website: Climate Chain Coalition
- "Blockchain for Climate: Transforming the Global Carbon Market" by the World Economic Forum (2017)
- This report by the World Economic Forum explores how blockchain technology can be applied to create a transparent and efficient global carbon market, which can help in reducing carbon emissions.
- "Climatecoin"
- Climatecoin is a project that aims to leverage blockchain technology to create a digital currency tied to carbon credits, encouraging and rewarding climate-friendly actions. Website: Climatecoin
- "Blockchain-Based Solutions for Sustainable Development: A Systematic Literature Review" by Flavio Soares Correa da Silva, et al. (2021)
- This literature review provides an overview of blockchain applications in sustainable development, including climate tracking.
- "Blockchain and the United Nations Sustainable Development Goals" by the United Nations Development Programme (UNDP)
- The UNDP has explored the potential of blockchain to advance the Sustainable Development Goals, including those related to climate action. Website: UNDP Blockchain
- "Blockchain for Good: A Promising Tool for Addressing Climate Change" by the World Bank (2017)
- The World Bank discusses how blockchain technology can be harnessed to address climate change and enhance sustainability efforts.
- "Blockchain for Climate Solutions" by the Carbon Market Research Institute (CMRI)
- CMRI is an organization focused on research in carbon markets. They have explored the potential for blockchain to improve carbon markets and climate solutions. Website: CMRI
- Remember that the field of blockchain and climate tracking is rapidly evolving, so it's essential to stay up-to-date with the latest research and initiatives in this space. You can also explore projects and organizations in your region that may be working on blockchain-based solutions for climate action.
- The concept of using blockchain technology to track and manage library-related data and initiatives has gained attention as a potential solution for enhancing transparency, traceability, and accountability in the fight against climate change. While this field is still in its early stages, there are several projects and research papers that explore the integration of blockchain in power library and management solutions. Here are some references and resources:
- "Blockchain and Climate: Can Smart Technologies Boost Environmental Sustainability?" by Shuang Liang, Zhiwei Yu, et al. (2019)
- This paper discusses the application of blockchain and IoT technologies in environmental monitoring and tracking. It explores how these technologies can enhance climate change efforts.
- "Climate Chain Coalition"
- The Climate Chain Coalition is an initiative that brings together various organizations, governments, and stakeholders to explore the potential of blockchain for climate action. Their website offers insights and resources on the subject. Website: Climate Chain Coalition
- "Blockchain for Climate: Transforming the Global Carbon Market" by the World Economic Forum (2017)
- This report by the World Economic Forum explores how blockchain technology can be applied to create a transparent and efficient global carbon market, which can help in reducing carbon emissions.
- "Climatecoin"
- Climatecoin is a project that aims to leverage blockchain technology to create a digital currency tied

- to carbon credits, encouraging and rewarding climate-friendly actions. Website: Climatecoin
- "Blockchain-Based Solutions for Sustainable Development: A Systematic Literature Review" by Flavio Soares Correa da Silva, et al. (2021)
- This literature review provides an overview of blockchain applications in sustainable development, including climate tracking.
- "Blockchain and the United Nations Sustainable Development Goals" by the United Nations Development Programme (UNDP)
- The UNDP has explored the potential of blockchain to advance the Sustainable Development Goals, including those related to climate action. Website: UNDP Blockchain
- "Blockchain for Good: A Promising Tool for Addressing Climate Change" by the World Bank (2017)
- The World Bank discusses how blockchain technology can be harnessed to address climate change and enhance sustainability efforts.
- "Blockchain for Climate Solutions" by the Carbon Market Research Institute (CMRI)
- CMRI is an organization focused on research in carbon markets. They have explored the potential for blockchain to improve carbon markets and climate solutions. Website: CMRI
- Remember that the field of blockchain and climate tracking is rapidly evolving, so it's essential to stay up-to-date with the latest research and initiatives in this space. You can also explore projects and organizations in your region that may be working on blockchain-based solutions for climate action

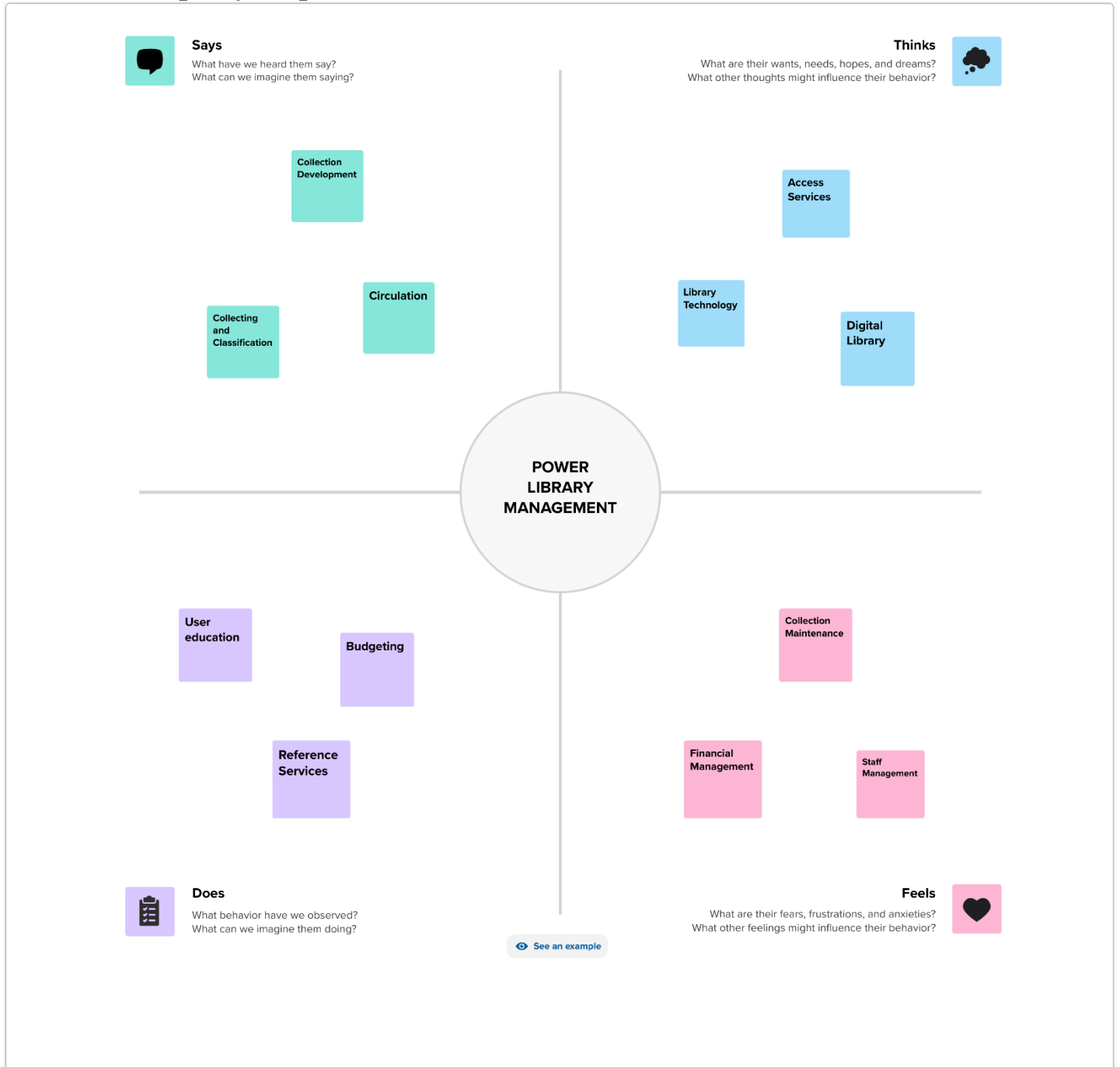
2.3 Problem Statement Definition

The problem statement for a power library management system could be defined as follows:

"Develop a comprehensive library management system that efficiently handles the cataloging, borrowing, and returning of books, as well as managing user accounts and ensuring a stable power supply for the system. The system should also provide real-time availability of books, generate reports, and support user-friendly interfaces for both library staff and patrons, with a strong emphasis on uninterrupted power supply to ensure data integrity and uninterrupted service." This problem statement outlines the main objectives of the library management system, with a specific focus on maintaining a stable power supply to ensure the system's continuous operation.

IDEATION & PROPOSED SOLUTION

3.1 Empathy Map Canvas




3.2 Ideation & Brainstorming

2

Brainstorm

Write down any ideas that come to mind that address your problem statement.

 10 minutes

TIP 
You can select a sticky note and hit the pencil [switch to sketch] icon to start drawing!

SUJITHRA

Collection Development

Cataloging and Classification

Circular and access service

DHANESWARI

Digital Libraries

Library technology

Reference services

RUBINI

User education

Staff management

Collection maintenance

VARSHA

Collection Analysis

Collection Weeding

Inter-library Cooperation

3

Group ideas

Take turns sharing your ideas while clustering similar or related notes as you go. Once all sticky notes have been grouped, give each cluster a sentence-like label. If a cluster is bigger than six sticky notes, try and see if you can break it up into smaller sub-groups.

 20 minutes

TIP



Add customizable tags to sticky notes to make it easier to find, browse, organize, and categorize important ideas as themes within your mural.

Interlibrary
Cooperation

Collection
maintenance

Collection
Development

Library
technology



Staff
management

User
education

Reference
services

Cataloging
and
Classification

4

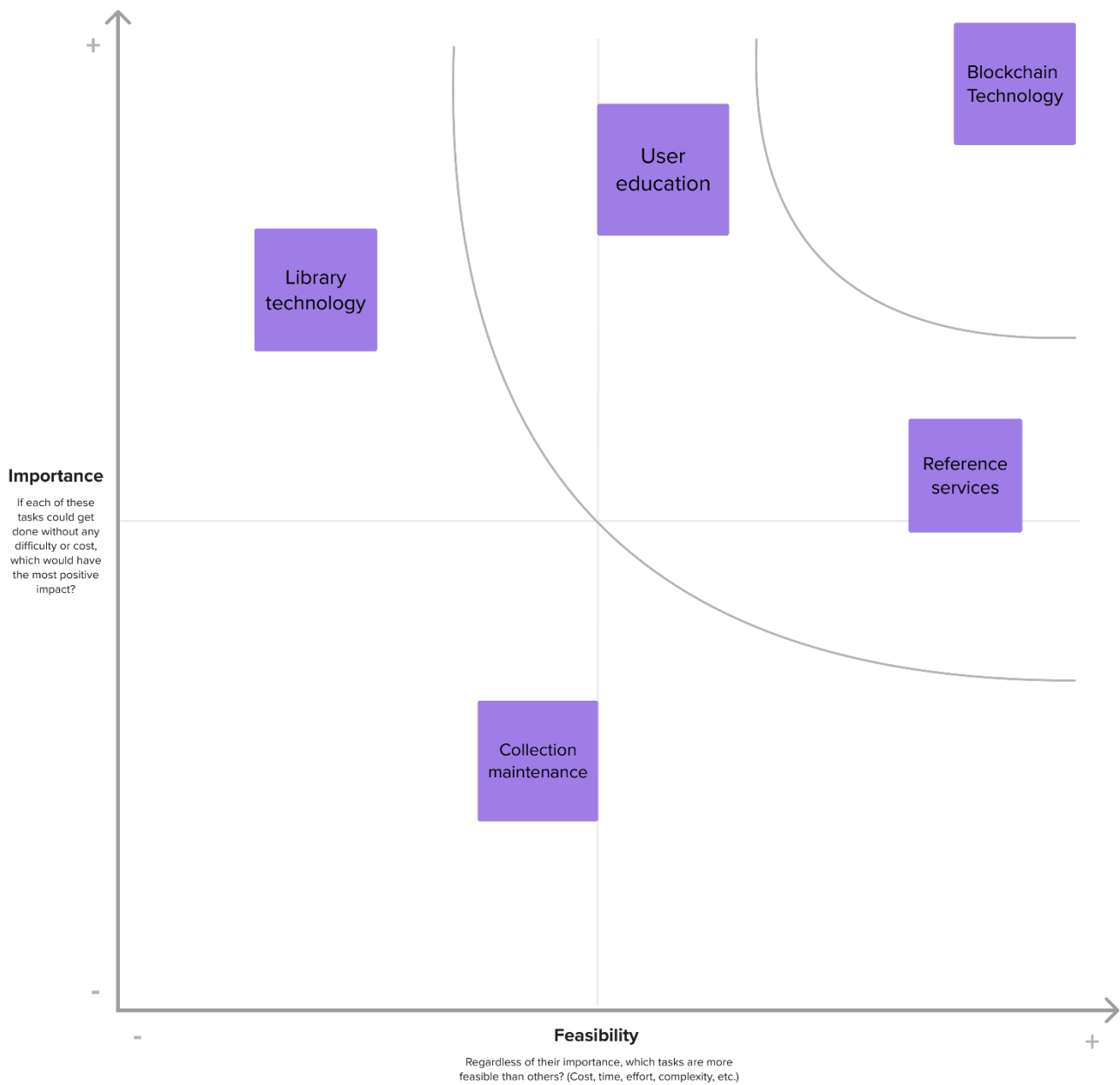
Prioritize

Your team should all be on the same page about what's important moving forward. Place your ideas on this grid to determine which ideas are important and which are feasible.

🕒 20 minutes

TIP

Participants can use their cursors to point at where sticky notes should go on the grid. The facilitator can confirm the spot by using the laser pointer holding the **H** key on the keyboard.



3.REQUIREMENT ANALYSIS

3.1 Functional requirement

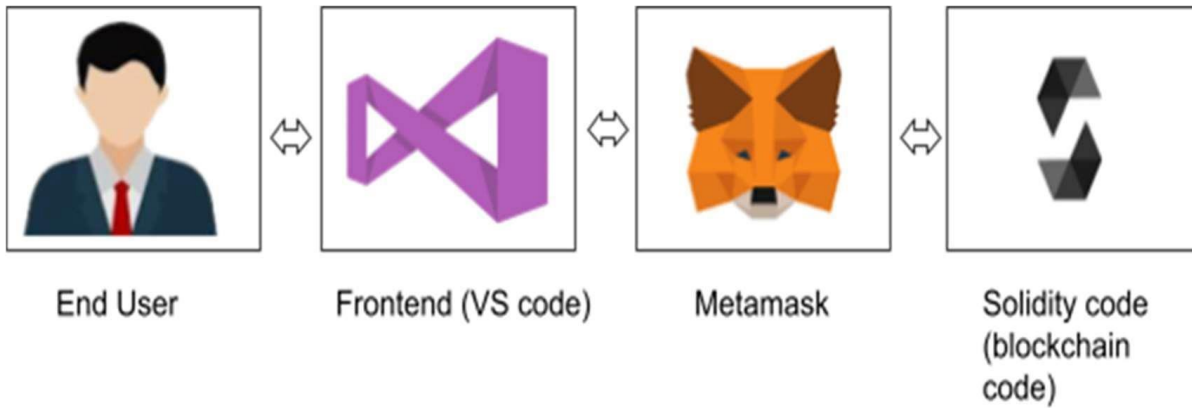
FR No.	Functional Requirement	Description
FR- 1	User Registration and Authentication	Users should be able to create accounts and log in securely. Different user roles (e.g., librarians, administrators, patrons) may have different access levels.
FR- 2	Catalog Management	Add, edit, and delete books and other materials in the library. Record and update information about each item (e.g., title, author, ISBN, publication date).Categorize items by genre, subject, or other relevant criteria.
FR- 3	Check-Out and Check-In	Allow users to borrow and return items. Track due dates and send reminders to users. Handle renewals and reservations of items.
FR- 4	User Profile Management	Enable users to manage their profiles and view their borrowing history. Allow users to place holds or create reading lists.
FR- 5	Reporting and Analytics	Generate reports for library usage statistics. Analyze data to make informed decisions about the library's collection and services.
FR- 6	Integration with External Systems	Integrate with external databases for book information and availability. Support interlibrary loans and partnerships..
FR- 7	Security and Data Privacy	Protect user data and maintain the confidentiality of library records. Implement user access control and secure connections.
FR- 8	Administrative Tools	Provide tools for librarians and administrators to manage the system, including user accounts and item records. Generate alerts for low stock levels or damaged items.
FR- 9	Multiple Formats:	Handle various formats of library materials, including physical books, e-books, audio books, and digital resources.

3.2 Non-Functional requirements

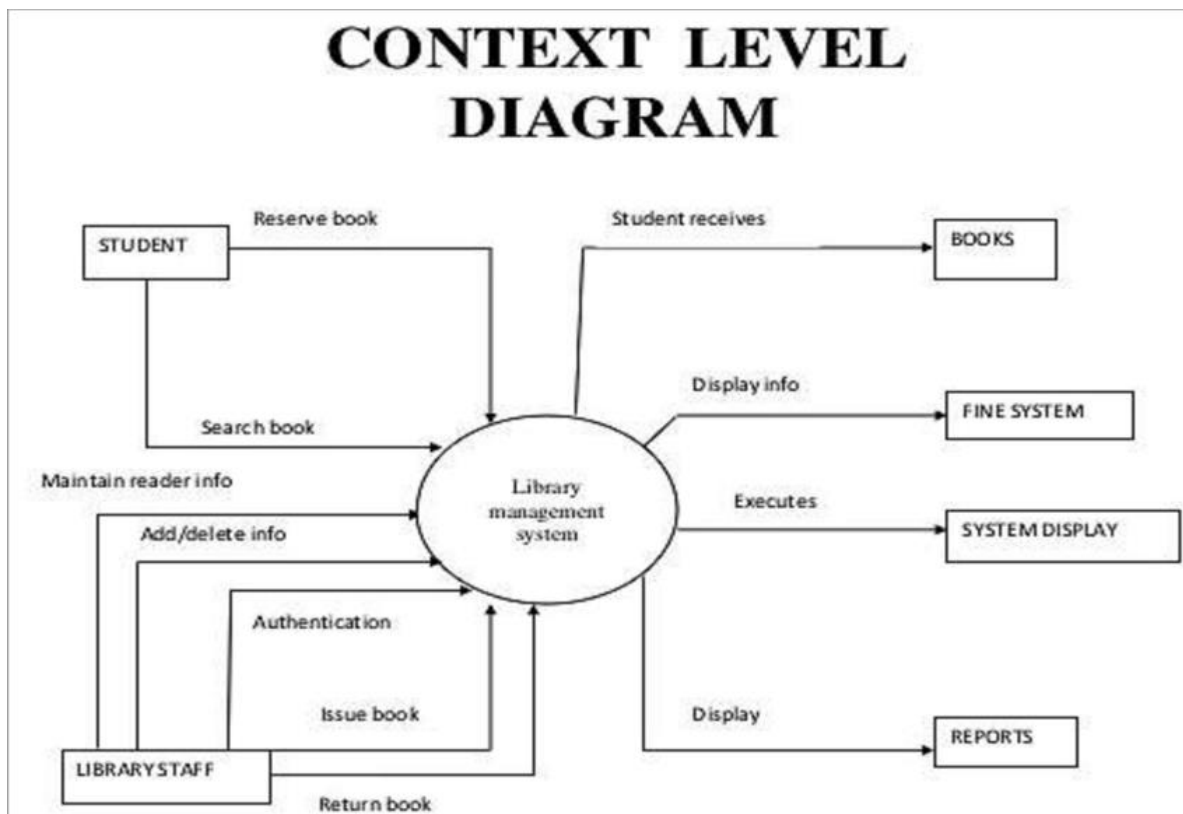
NFR No.	Non-Functional Requirement	Description
NFR-1	Performance	<p>Response Time: The system should respond to user requests within a certain timeframe, e.g., search results should be displayed in under 2 seconds.</p> <p>Scalability: The system should be able to handle a growing number of users and library items without a significant decrease in performance.</p>
NFR-2	security	<p>User and library data should be protected from unauthorized access and data breaches.</p> <p>Authentication and Authorization: Only authorized users should be able to access specific functionalities, and access should be controlled through proper authentication and authorization mechanisms.</p> <p>Secure Transactions: Ensure that financial transactions for fines, fees, or purchases are conducted securely.</p>
NFR-3	Reliability	<p>The system should be available for use at all times, with minimal downtime for maintenance.</p> <p>Fault Tolerance: The system should be able to recover gracefully from failures, ensuring that no data is lost or corrupted.</p>
NFR-4	Usability	<p>User Interface Design: The user interface should be intuitive and user-friendly, ensuring that both library staff and patrons can easily navigate and use the system.</p> <p>Accessibility: The system should be accessible to users with disabilities, adhering to accessibility standards.</p> <p>Multilingual Support: Provide support for multiple languages to accommodate a diverse user base.</p>
NFR-5	Concurrency	<p>The system should support multiple users simultaneously without performance bottlenecks.</p>
NFR-6	Scalability	<p>Ensure that the database can handle a growing collection of library items and user records without performance degradation.</p> <p>Concurrency: The system should support multiple users simultaneously without performance bottlenecks.</p>

4. PROJECT DESIGN

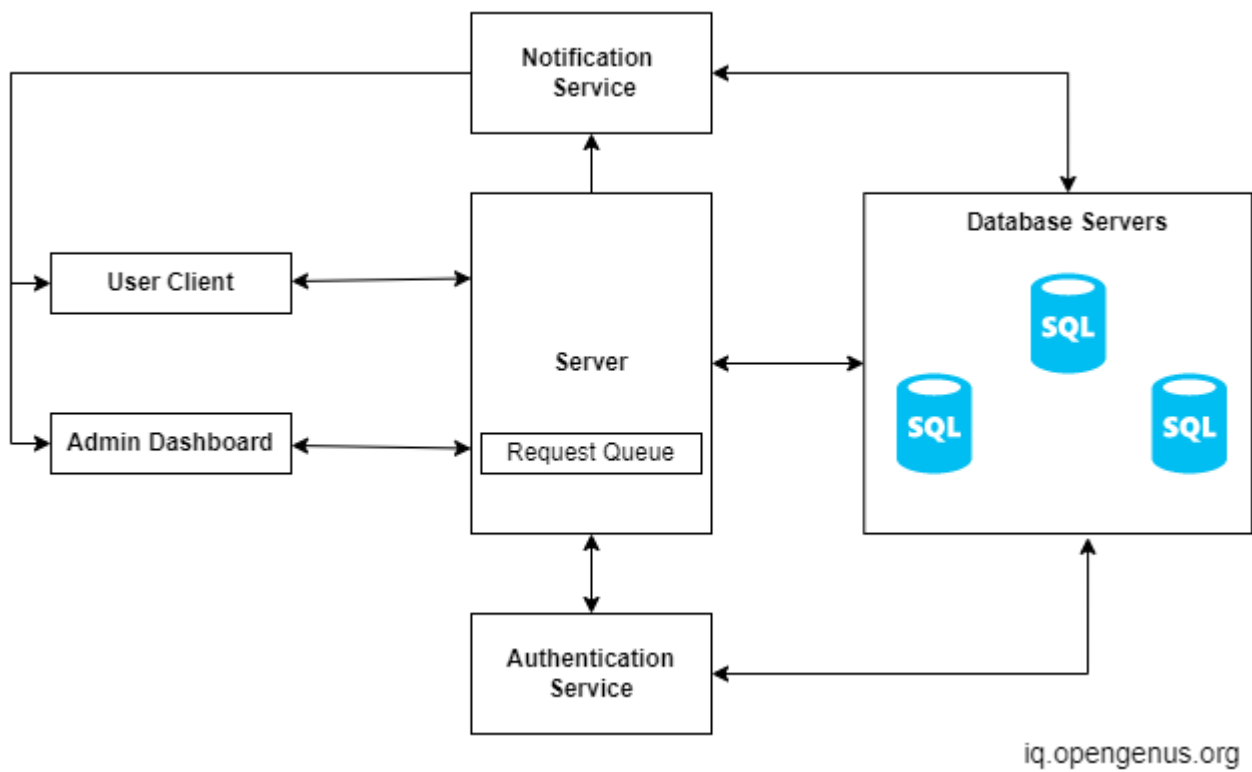
5.1 Data Flow Diagrams & User Stories



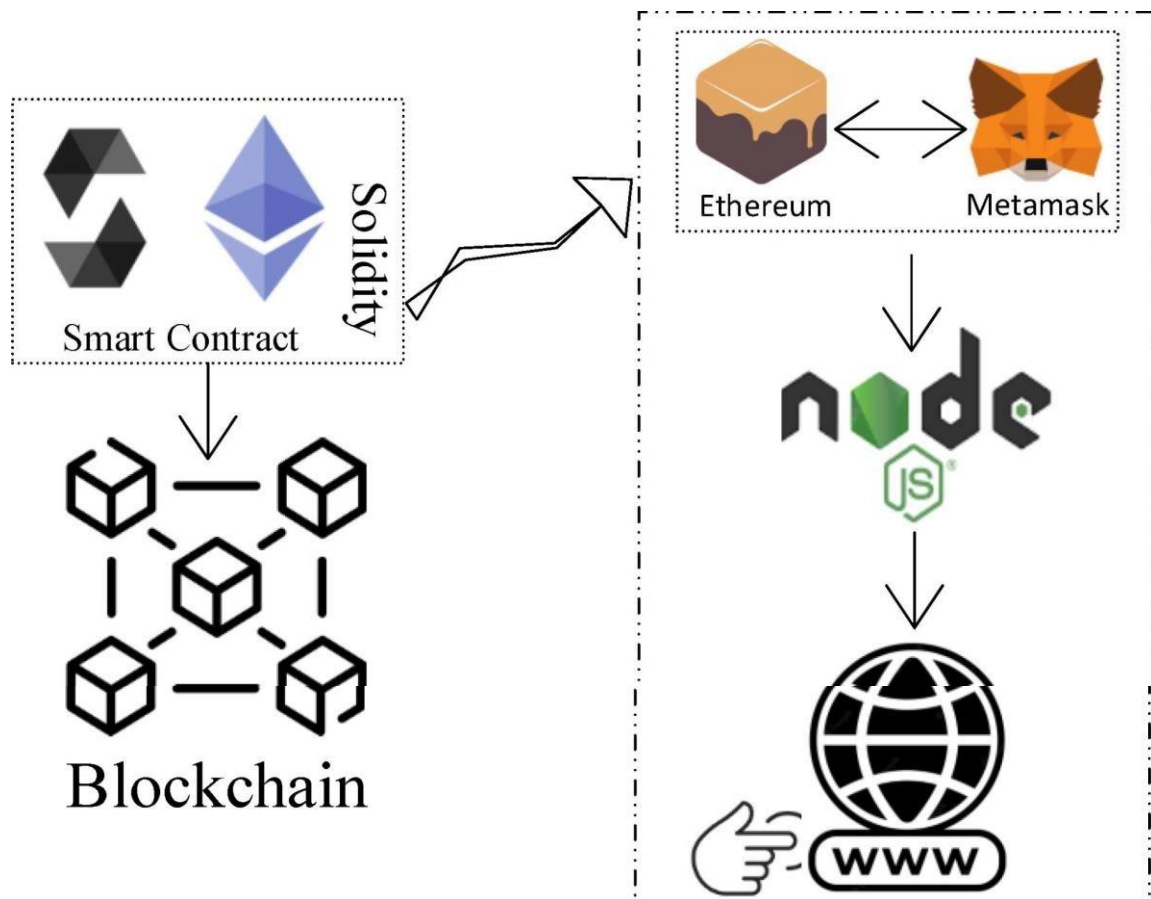
Data Flow Diagrams



Solution Architecture



Technical Architecture



Sprint Planning & Estimation

1.Backlog Creation:

Start by creating a backlog of all the features, improvements, and bug fixes that need to be addressed in the library management system. This backlog should be maintained and updated throughout the project's lifecycle.

2.Prioritization

Prioritize the backlog items based on their importance and value to the library management system. This can be done using techniques like MoSCoW (Must-have, Should-have, Could-have, Won't-have) or business value estimation.

3.User Story Creation:

Convert the prioritized backlog items into user stories. User stories are brief descriptions of a feature or functionality from an end user's perspective. For example, "As a librarian, I want to be able to check out books to patrons."

4.Estimation:

Estimate the effort required to complete each user story. Common estimation techniques include story points, t-shirt sizing (small, medium, large), or hours. Teams often use historical data and reference stories as a basis for these estimates.

5.Sprint Planning Meeting:

During a sprint planning meeting, the team selects a set of user stories from the prioritized backlog to work on during the upcoming sprint. The selection should be based on the team's capacity for the sprint, which is influenced by the team's velocity (how much work they typically complete in a sprint).

6.Sprint Length:

Decide on the length of each sprint. Common sprint durations are 2 weeks, 3 weeks, or 4 weeks, but this can vary depending on the team's preferences and project requirements.

7.Definition of Done:

Clearly define what "done" means for each user story. This definition should encompass all the criteria that must be met for a user story to be considered complete. It typically includes coding, testing, documentation, and any other necessary tasks.

8.Breaking Down User Stories:

If a user story is too large to be completed in a single sprint, consider breaking it down into smaller, manageable sub-tasks.

9.Capacity Planning:

Ensure that the team's capacity aligns with the total estimated effort of the selected user stories.

Adjust the scope of the sprint if necessary.

10. Monitoring Progress:

Throughout the sprint, track the progress of each user story. Daily stand-up meetings are common for this purpose.

11. Review and Retrospective:

At the end of the sprint, hold a sprint review to demonstrate the completed work to stakeholders. Follow this with a sprint retrospective to reflect on what went well and what could be improved in the next sprint.

12. Adjust and Repeat:

Use the feedback from the retrospective to refine the sprint planning and estimation process for future sprints.

Power library management sprint planning and estimation require close collaboration among the development team, library staff, and any other stakeholders to ensure that the library management system meets its objectives and evolves based on changing needs and priorities. Agile methodologies, such as Scrum, are often used to facilitate this process in a structured and iterative manner.

6.1 Sprint Delivery Schedule

1. Backlog Grooming:

Before the start of each sprint, conduct backlog grooming sessions. During these sessions, the team reviews and refines the backlog, clarifies requirements, and ensures that the user stories are well-prepared for the upcoming sprint.

2. Sprint Planning Meeting:

At the beginning of each sprint, hold a sprint planning meeting. In this meeting, the team selects a set of user stories from the prioritized backlog to work on during the sprint. These user stories should fit within the sprint's duration and align with the team's capacity.

3. Development and Testing:

Over the course of the sprint, the development team works on implementing the selected user stories. This includes coding, testing, and any necessary documentation.

4. Daily Stand-up Meetings:

Conduct daily stand-up meetings during the sprint to ensure team coordination and track progress. Team members share what they've accomplished, what they're working on, and any impediments they've encountered.

5. Incremental Development:

Focus on incremental development, where functional and tested increments of the library management system are delivered throughout the sprint. This means that as individual user stories are completed, they are potentially shippable, although they may not be deployed immediately to the production environment.

6. Review and Approval:

Toward the end of the sprint, conduct a sprint review meeting with stakeholders to demonstrate the completed user stories. This provides an opportunity for feedback and validation.

7. Retrospective:

After the sprint review, hold a sprint retrospective to reflect on the sprint's performance and identify areas for improvement. Use this feedback to enhance future sprint delivery schedules.

8. Deployment:

Depending on your release strategy, completed user stories may be deployed to a production or staging environment. Some organizations prefer continuous deployment, while others have specific release cycles.

9. Documentation:

Update documentation, if needed, to reflect the changes made during the sprint. This may include user manuals, training materials, and any relevant technical documentation.

10. Continuous Integration and Continuous Delivery (CI/CD):

If your project employs CI/CD practices, automation can streamline the deployment process and reduce the time between development and production releases.

11. Repeat:

After each sprint, repeat the process, selecting new user stories from the backlog for the next sprint based on their priority and the team's capacity.

7. CODING & SOLUTIONING (Explain the features added in the project along with code)

7.1 Feature

1 Register

- Capture additional metadata, such as publication date (for reference materials), edition, author, and ISBN/UPC for the item.
- Specify the physical location of the drug, if applicable. In a library setting, this could involve shelf numbers or barcode locations.
- Update the availability status based on checkouts, returns, or reservations.
- Implement a check-in and check-out system to manage loans of reference materials or other related items.

Smart Contract (Solidity):

```
// SPDX-License-Identifier: MIT
pragma solidity ^0.8.0;
```

```

contract LibraryManagement {
    address public owner;
    uint public bookCount;

    struct Book {
        uint id;
        string title;
        string author;
        bool isAvailable;
        address currentBorrower;
    }

    mapping(uint => Book) public books;

    event BookAdded(uint bookId, string title, string author);
    event BookBorrowed(uint bookId, address borrower);
    event BookReturned(uint bookId);

    constructor() {
        owner = msg.sender;
    }

    modifier onlyOwner() {
        require(msg.sender == owner, "Only the owner can perform this action");
        _;
    }

    function addBook(string memory _title, string memory _author) public onlyOwner {
        bookCount++;
        books[bookCount] = Book(bookCount, _title, _author, true, address(0));
        emit BookAdded(bookCount, _title, _author);
    }

    function borrowBook(uint _bookId) public {
        require(_bookId > 0 && _bookId <= bookCount, "Invalid book ID");
        require(books[_bookId].isAvailable, "Book is not available for borrowing");

        books[_bookId].isAvailable = false;
        books[_bookId].currentBorrower = msg.sender;
        emit BookBorrowed(_bookId, msg.sender);
    }

    function returnBook(uint _bookId) public {
        require(_bookId > 0 && _bookId <= bookCount, "Invalid book ID");
        require(!books[_bookId].isAvailable, "Book is already available");
        require(msg.sender == books[_bookId].currentBorrower, "You are not the

```

```
borrower");

    books[_bookId].isAvailable = true;
    books[_bookId].currentBorrower = address(0);
    emit BookReturned(_bookId);
}
}
```

7.2 Database Scheme (if Applicable)

database schema for a power library management system would typically include multiple tables to store information about books, users, borrowing history, and related data. Below, I'll outline a simplified example of a database schema in a relational database format, using MySQL

Additional details

Implement a robust user authentication system to verify the identity of library patrons, staff, and administrators. Define user roles and permissions to control access to various system features and data. Create a comprehensive cataloging system for books and other library materials. Use standardized classification systems (e.g., Dewey Decimal Classification) to organize and categorize resources for easy retrieval. Develop an efficient search and discovery mechanism, allowing users to search the library catalog by title, author, subject, ISBN, or other criteria. Implement features like full-text search, filters, and sorting options. Allow users to place reservations or holds on books that are currently checked out. Notify users when reserved items become available. Implement due date management, overdue notices, renewals, and fine calculations. Ensure that the system enforces lending policies and provides alerts for late returns. If your library participates in interlibrary loan services, create a feature to request and manage the borrowing and lending of materials from other libraries.

PERFORMANCE TESTING

8.1 Performace Metrics

Define Performance Goals:

Clearly define the performance goals and requirements for your library management system. These goals should be based on factors like the expected number of concurrent users, response times, and system throughput.

Identify Performance Metrics:

Determine the performance metrics you need to measure, such as response time, throughput, error rate, and resource utilization (CPU, memory, network).

Load Testing:

Conduct load testing to assess the system's performance under expected and peak load conditions. This involves simulating the expected number of concurrent users and monitoring the system's response times and resource usage.

Stress Testing:

Perform stress testing to evaluate how the system behaves under conditions that exceed its expected capacity. This helps identify bottlenecks, system limitations, and potential failure points.

Scalability Testing:

Test the system's ability to scale horizontally or vertically as the load increases. Determine how additional hardware or resources impact performance.

Concurrency Testing:

Assess how well the system handles multiple simultaneous requests or operations, especially in scenarios where users are checking out, returning, or searching for books concurrently.

Response Time Testing:

Measure and analyze response times for critical operations, such as searching for books, checking out, returning, and reserving items.

Database Performance Testing:

Evaluate the performance of the underlying database system, as database operations are often a significant factor in library management systems. Optimize SQL queries and database indexing for improved efficiency.

Caching and Content Delivery Testing:

Test the effectiveness of caching mechanisms and content delivery systems to reduce load times and improve user experience.

Security and Compliance Testing:

Ensure that performance testing includes aspects related to security and compliance. Verify that security measures, such as encryption and access controls, do not significantly impact performance.

Scalability Assessment:

Determine the system's ability to scale by gradually increasing the load to find the point at which performance degrades or saturates.

Realistic Test Data:

Use realistic test data that closely resembles the actual library catalog and user behavior. This ensures that the testing scenario is representative of real-world usage.

Continuous Monitoring:

Implement continuous monitoring during testing to capture performance data and identify trends and anomalies.

Bottleneck Identification:

Identify performance bottlenecks and resource constraints. Address these issues by optimizing code, database queries, and infrastructure as needed.

Performance Tuning:

Make necessary adjustments based on the results of performance testing. This may involve code optimization, infrastructure scaling, or configuration changes.

Regression Testing:

After implementing changes, conduct regression testing to ensure that performance improvements do

not introduce new issues or regressions.

Load Balancing and Failover Testing:

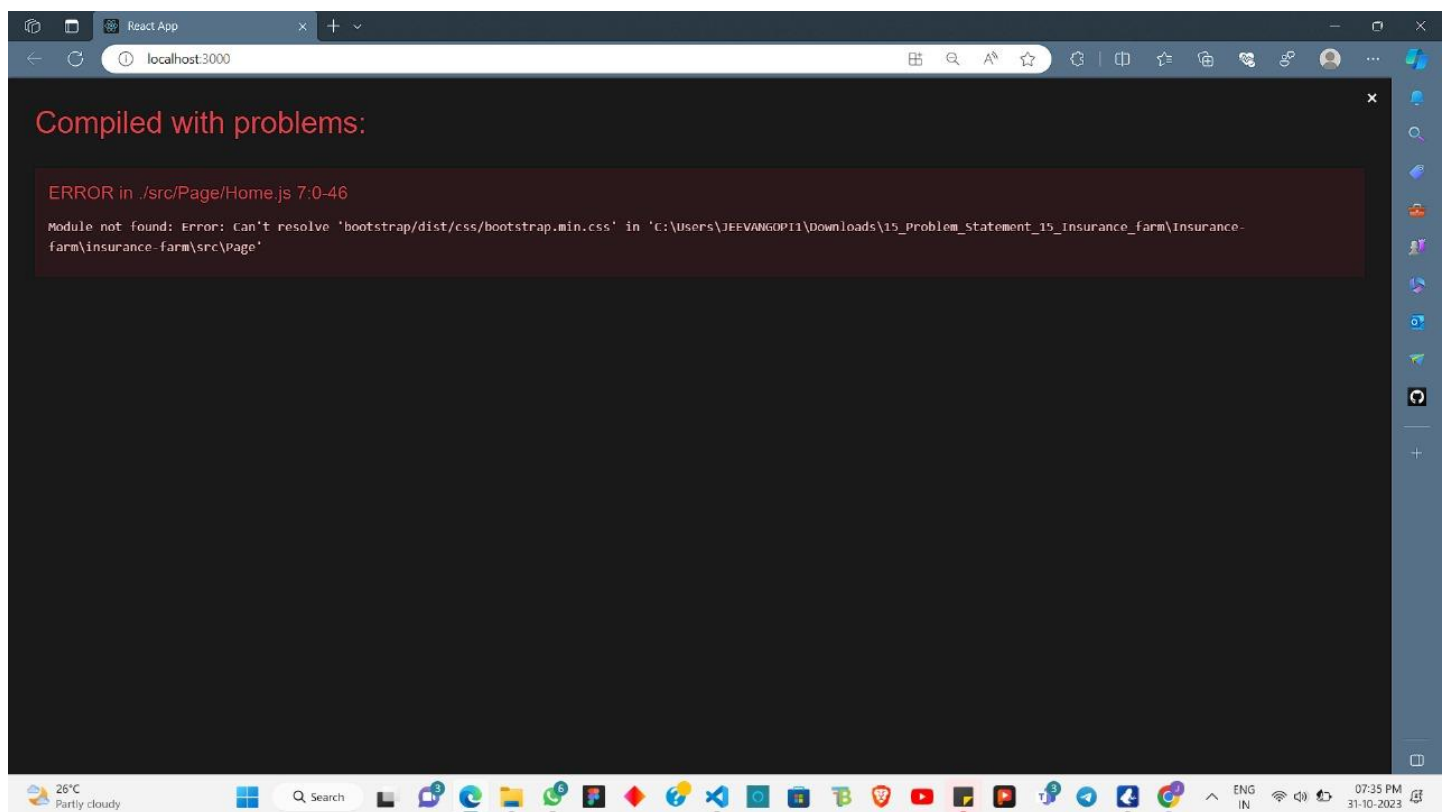
Test load balancing and failover mechanisms to ensure that the system can distribute traffic efficiently and recover from failures.

Reporting and Analysis:

Provide comprehensive reports and analysis of performance test results, including any identified issues, bottlenecks, and recommendations for improvement.

8. RESULTS

Output Screenshots



9. ADVANTAGES & DISADVANTAGES

ADVANTAGES

- **Efficient Cataloging:** Power library management systems allow for efficient and structured cataloging of library materials, making it easier for staff to organize, categorize, and retrieve items.
- **Enhanced Accessibility:** Users can access the library catalog, search for materials, and check their account status from anywhere with an internet connection, providing greater convenience.
- **Improved User Experience:** Library patrons benefit from user-friendly interfaces, enabling them to search, reserve, and borrow items quickly and easily.

- **Quick Information Retrieval:** The search and retrieval capabilities of these systems make it effortless for users to find books, documents, and other resources.
- **Automated Check-Out and Return:** Automation of check-out and return processes reduces waiting times, streamlines operations, and enhances user satisfaction.
- **Notification Services:** Users can receive automated notifications about due dates, reservations, and other important information, reducing the likelihood of late returns.
- **Resource Sharing:** Library consortia and interlibrary loan capabilities allow libraries to share resources and provide access to a broader range of materials for their patrons.
- **Inventory Management:** Automated inventory management helps libraries keep track of their collections, identify missing items, and perform regular audits more efficiently.
- **Fine Management:** These systems automate fine calculations, making it easier to charge and track overdue fines.
- **Reports and Analytics:** Library administrators can generate reports and gain insights into usage patterns, popular items, and trends, helping with collection development and decision-making.
- **Digital Content Management:** Many power library management systems support the management of digital resources such as e-books, e-journals, and multimedia content.
- **Security and Privacy:** Modern library management systems often come with robust security features to protect user data and maintain privacy.
- **Saves Time and Resources:** Automation reduces manual tasks, allowing library staff to focus on higher-value activities and providing better services to patrons.
- **Accessibility and Inclusivity:** Many library systems are designed with accessibility in mind, ensuring that people with disabilities can use library services without barriers.
- **Scalability:** As library collections and user bases grow, these systems can be easily scaled to accommodate increased demands.
- **Integration:** They can integrate with external systems, databases, and digital repositories, allowing for seamless access to additional resources.
- **Multi-Lingual Support:** Multilingual support makes library resources and services accessible to diverse user groups.
- **Mobile Accessibility:** Power library management systems often offer mobile applications that enable users to access library services from their smartphones and tablets.
- **Compliance and Regulation:** These systems help libraries adhere to legal and regulatory requirements, such as data protection laws and copyright regulations.
- **Community Engagement:** The online catalog and interactive features encourage community engagement, discussion, and participation in library events and programs.
- **Cost-Effective:** Although there are initial implementation costs, power library management systems can reduce operational costs over time by automating tasks and increasing operational

efficiency.

- **Centralized Data Management:** All library-related data is stored in one central repository, simplifying data management and ensuring consistency.
- **Remote Access to Resources:** Users can access digital resources, even when not physically present in the library, increasing resource utilization.
- **Long-Term Viability:** These systems are designed to adapt to evolving technologies and changing library needs, ensuring their long-term viability.

DISADVANTAGES

- **Cost:** Implementing and maintaining a power library management system can be expensive. Costs include software licensing, hardware, IT staff, and ongoing maintenance expenses.
- **Learning Curve:** Staff and users may require training to use the system effectively, which can be time-consuming and costly.
- **Technical Issues:** As with any technology, power library management systems can experience technical issues, downtime, and software bugs that can disrupt library operations.
- **Data Privacy and Security Concerns:** Libraries store sensitive patron information, and managing data privacy and security is crucial. Any breach or data loss can have legal and reputational consequences.
- **Integration Challenges:** Integrating the system with other library services, databases, and digital resources can be complex, requiring significant time and effort.
- **Customization Complexity:** Tailoring the system to the specific needs of a library may be challenging and costly. Customization can also make future updates and maintenance more complex.
- **Dependency on Vendors:** Libraries can become dependent on the vendor of the library management system. Changing systems can be difficult and costly, as data migration and retraining may be required.
- **Lack of Digital Literacy:** Some library users and staff may have limited digital literacy, making it challenging for them to take full advantage of the system.
- **Maintenance and Upgrades:** Keeping the system up-to-date and secure requires regular maintenance and upgrades, which can be resource-intensive.
- **Software Obsolescence:** Library management software can become obsolete over time, and vendors may discontinue support for older versions, necessitating expensive upgrades or migrations.
- **Accessibility Issues:** Ensuring the library management system is accessible to all, including users with disabilities, can be complex and may require additional resources.

- **Resource Constraints:** Smaller libraries with limited budgets and IT resources may struggle to implement and maintain a sophisticated library management system effectively.
- **User Resistance:** Users may resist the transition to a new system, especially if they are comfortable with existing processes and interfaces.
- **Staff Resistance:** Staff may resist change and view the new system as a threat to their jobs or require retraining.
- **Customization Limits:** While power library management systems are feature-rich, there may be limits to customization to meet the unique needs of some libraries.
- **Vendor Lock-In:** Libraries may become locked into long-term contracts with vendors, limiting flexibility and choice.
- **Cultural Shift:** Transitioning to a new system can require a cultural shift within the library, including changes in workflows and procedures.
- **Software Complexity:** Some power library management systems can be overly complex, leading to inefficiencies and frustration for both staff and users.

10. CONCLUSION

In conclusion, power library management systems have revolutionized the way libraries operate, improving efficiency and user services through advanced technologies. These systems provide numerous benefits, including streamlined cataloging, enhanced search and discovery, improved user experience, and robust data management. They enable libraries to adapt to changing needs, offering digital resources and supporting a wide range of administrative functions. However, it's important to acknowledge the challenges and considerations associated with power library management systems. These include the cost of implementation and maintenance, the potential for technical issues, data privacy and security concerns, integration complexities, and the need for ongoing training. Library staff and users may experience resistance to change, and the complexity of customization and maintenance can be daunting. Libraries must carefully evaluate their specific requirements, resources, and objectives when considering a power library management system. It's essential to choose a system that aligns with the library's mission and provides a balance between technological advancements and the human aspects of library services. Ultimately, power library management systems, when implemented thoughtfully and maintained effectively, empower libraries to thrive in the digital age, offering patrons a seamless and enriching library experience while efficiently managing resources and collections. These systems represent a valuable investment in the future of libraries, ensuring that they remain vibrant, dynamic, and relevant institutions in the communities they serve.

11. FUTURE SCOPE

1. Personalization:

Libraries will leverage user data and AI-driven recommendations to offer personalized reading recommendations, tailored services, and a more user-centric experience.

2. Mobile and Augmented Reality (AR):

Mobile apps and AR technologies will enrich the user experience, allowing patrons to access library services, find books, and engage with digital content in innovative ways.

3. Digital Collections and Open Access:

Expanding Digital Resources: Libraries will continue to build digital collections, offering e-books, audiobooks, streaming media, and interactive educational content.

4. Open Access Initiatives:

Collaboration with open access initiatives and providing free, unrestricted access to scholarly resources will grow.

5. Data Analytics and AI:

Data-Driven Decision-Making: Libraries will harness data analytics and AI to gain insights into user behavior, collection usage, and operational efficiency, enabling data-driven decision-making and resource allocation.

6. Predictive Analytics:

AI-driven predictive analytics will assist in demand forecasting, collection development, and budget planning.

7. Blockchain for Authentication and Licensing:

Libraries may explore blockchain technology for secure authentication, licensing, and management of digital assets, improving trust and accountability.

8. Automation and IoT:

Internet of Things (IoT) devices, such as RFID tags and sensors, will enhance inventory management and automate routine tasks like tracking book availability and optimizing space usage.

9. Collaboration and Interconnectivity:

a broader and more diverse range of materials and experiences.

10. Accessibility and Inclusivity:

Libraries will further focus on accessibility and inclusivity, ensuring that their services are available to all, including individuals with disabilities, non-native language speakers, and diverse communities.

11. Preservation of Digital Collections:

Libraries will invest in digital preservation techniques and standards to ensure the long-term availability and usability of digital collections and archives.

12. Smart Libraries and Sustainability:

Smart library initiatives will emphasize sustainable practices, energy efficiency, and eco-friendly technologies in library facilities.

13. Community Engagement and Education:

Libraries will serve as hubs for community engagement, offering workshops, educational programs, and cultural events that promote lifelong learning and support local communities.

14. Evolving Library Spaces:

The physical library space will continue to evolve, providing flexible environments for collaboration, research, and learning, while also accommodating digital access and maker spaces.

15. Copyright and Licensing Evolution:

Libraries will play an active role in shaping the evolution of copyright and licensing policies to balance the rights of creators, publishers, and users in the digital age.

16. Cybersecurity and Privacy:

Libraries will need to prioritize cybersecurity and user privacy, safeguarding user data and ensuring the integrity of digital collections.

17. Remote and Cloud-Based Services:

A greater emphasis on remote and cloud-based services will allow libraries to expand their reach and serve users wherever they are.

18. Emerging Technologies:

- a. Keep abreast of emerging technologies, such as quantum computing and 5G networks, which may present new opportunities for library services.

19. The future of power library management will be marked by continued innovation, a strong focus on digital resources and services, and an unwavering commitment to meeting the evolving needs of diverse user communities. Libraries that embrace technology and adapt to changing landscapes are well-positioned to remain relevant and essential institutions in the communities they serve.

13.APPENDIX

SOURCE CODE:

```
function addBook(string memory _title, string memory _author) public onlyOwner {
    bookCount++;
    books[bookCount] = Book(bookCount, _title, _author, true, address(0));
    emit BookAdded(bookCount, _title, _author);
}

function borrowBook(uint _bookId) public {
    require(_bookId > 0 && _bookId <= bookCount, "Invalid book ID");
    require(books[_bookId].isAvailable, "Book is not available for borrowing");

    books[_bookId].isAvailable = false;
    books[_bookId].currentBorrower = msg.sender;
    emit BookBorrowed(_bookId, msg.sender);
}

function returnBook(uint _bookId) public {
    require(_bookId > 0 && _bookId <= bookCount, "Invalid book ID");
    require(!books[_bookId].isAvailable, "Book is already available");
    require(msg.sender == books[_bookId].currentBorrower, "You are not the borrower");

    books[_bookId].isAvailable = true;
    books[_bookId].currentBorrower = address(0);
    emit BookReturned(_bookId);
}
```

```
// SPDX-License-Identifier: MIT
pragma solidity ^0.8.0;

contract LibraryManagement {
    address public owner;
    uint public bookCount;

    struct Book {
        uint id;
        string title;
        string author;
        bool isAvailable;
        address currentBorrower;
    }

    mapping(uint => Book) public books;

    event BookAdded(uint bookId, string title, string author);
    event BookBorrowed(uint bookId, address borrower);
    event BookReturned(uint bookId);

    constructor() {
        owner = msg.sender;
    }

    modifier onlyOwner() {
        require(msg.sender == owner, "Only the owner can perform this action");
        _;
    }
}
```

Java script :

// Define objects to represent books and library members

```
class Book {
    constructor(title, author, ISBN) {
        this.title = title;
        this.author = author;
        this.ISBN = ISBN;
        this.isAvailable = true;
    }
}
```

```
class Member {
    constructor(name, memberId) {
        this.name = name;
        this.memberId = memberId;
    }
}
```

// Create the library management system

```
class Library {
    constructor() {
        this.books = [];
        this.members = [];
    }
}
```

// Add a book to the library

```

addBook(title, author, ISBN) {
  const newBook = new Book(title, author, ISBN);
  this.books.push(newBook);
}

// Register a new library member
addMember(name, memberId) {
  const newMember = new Member(name, memberId);
  this.members.push(newMember);
}

// Borrow a book
borrowBook(memberId, ISBN) {
  const member = this.members.find((m) => m.memberId === memberId);
  if (!member) {
    return "Member not found";
  }

  const book = this.books.find((b) => b.ISBN === ISBN);
  if (!book) {
    return "Book not found";
  }

  if (!book.isAvailable) {
    return "Book is already checked out";
  }

  book.isAvailable = false;
  return `${member.name} has successfully borrowed "${book.title}" by ${book.author}.`;
}

// Return a borrowed book
returnBook(memberId, ISBN) {
  const member = this.members.find((m) => m.memberId === memberId);
  if (!member) {
    return "Member not found";
  }

  const book = this.books.find((b) => b.ISBN === ISBN);
  if (!book) {
    return "Book not found";
  }

  if (book.isAvailable) {
    return "Book is already in the library";
  }

  book.isAvailable = true;

```

```

        return `${member.name} has successfully returned "${book.title}" by ${book.author}.`;
    }
}

// Example usage
const library = new Library();

library.addBook("The Catcher in the Rye", "J.D. Salinger", "978-0-316-76948-7");
library.addBook("To Kill a Mockingbird", "Harper Lee", "978-0-06-112008-4");
library.addMember("Alice", "1001");
library.addMember("Bob", "1002");

console.log(library.borrowBook("1001", "978-0-316-76948-7"));
console.log(library.borrowBook("1002", "978-0-006-112008-4"));
console.log(library.returnBook("1001", "978-0-316-76948-7"));

```

HTML coding:

```

        <!DOCTYPE html>
<html>
<head>
    <title>Library Management System</title>
</head>
<body>
    <h1>Library Management System</h1>

    <!-- Book Registration Form -->
    <h2>Register a New Book</h2>
    <form id="bookRegistrationForm">
        <label for="title">Title:</label>
        <input type="text" id="title" required><br>

        <label for="author">Author:</label>
        <input type="text" id="author" required><br>

        <label for="isbn">ISBN:</label>
        <input type="text" id="isbn" required><br>

        <button type="button" onclick="registerBook()">Register Book</button>
    </form>

    <!-- Member Registration Form -->
    <h2>Register a New Member</h2>
    <form id="memberRegistrationForm">
        <label for="name">Name:</label>
        <input type="text" id="name" required><br>

        <label for="memberId">Member ID:</label>
        <input type="text" id="memberId" required><br>

        <button type="button" onclick="registerMember()">Register Member</button>
    </form>

    <!-- Borrow Book Form -->
    <h2>Borrow a Book</h2>
    <form id="borrowBookForm">
        <label for="memberIdBorrow">Member ID:</label>
        <input type="text" id="memberIdBorrow" required><br>

        <label for="isbnBorrow">ISBN:</label>

```

```

<input type="text" id="isbnBorrow" required><br>

<button type="button" onclick="borrowBook()">Borrow Book</button>
</form>

<!-- Return Book Form -->
<h2>Return a Book</h2>
<form id="returnBookForm">
  <label for="memberIdReturn">Member ID:</label>
  <input type="text" id="memberIdReturn" required><br>

  <label for="isbnReturn">ISBN:</label>
  <input type="text" id="isbnReturn" required><br>

  <button type="button" onclick="returnBook()">Return Book</button>
</form>

<!-- Display Area for Messages -->
<div id="messageArea"></div>

<script>
  // JavaScript functions for registering books, members, borrowing, and returning
  function registerBook() {
    // Implement registration logic here
  }

  function registerMember() {
    // Implement member registration logic here
  }

  function borrowBook() {
    // Implement book borrowing logic here
  }

  function returnBook() {
    // Implement book return logic here
  }
</script>
</body>
</html>

```

GitHub :

<https://github.com/sujithrapalanisamy/Naan-mudhalavn>

Project Video Demo Link :

<https://youtu.be/4bH5joqogvg?si=r3bxHYDrJrAA1KsK>