

2008 2014 2019 2020 2021

Female

Male



## BANKING DASHBOARD

LOAN DEPOSIT

DEPOSIT ANALYSIS

SUMMARY

Joining Year

Gender

Total Clients

Total Loan

Total Deposit

Checking Accounts

Savings Accounts

Business Lending

HOME

LOAN ANALYSIS

DEPOSIT ANALYSIS

SUMMARY



## BANKING DASHBOARD

LOAN ANALYSIS

DEPOSIT ANALYSIS

SUMMARY

Joining Year

2013

2018

2019

2020

2021

Gender

Female

Male

Total Clients

3000



Total Loan

4.38bn



Total Deposit

3.77bn



Checking Accounts

963.28M



Savings Accounts

698.73M



Business Lending

2.60bn



[HOME](#)[LOAN ANALYSIS](#)[DEPOSIT ANALYSIS](#)[SUMMARY](#)

2013

2018

2019

2020

2021

## Banking Relationship

Banking Relationship

Commercial

Institutional

Private Bank

Retail

## Gender

GenderId

Female

Male

## Institution Advisor

All

## Total Loan

4.38bn

## Bank Loan

1.77bn

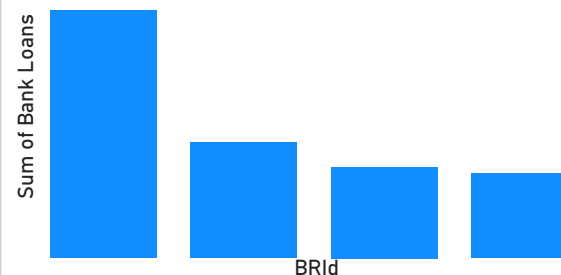
## Business Lending

2.60bn

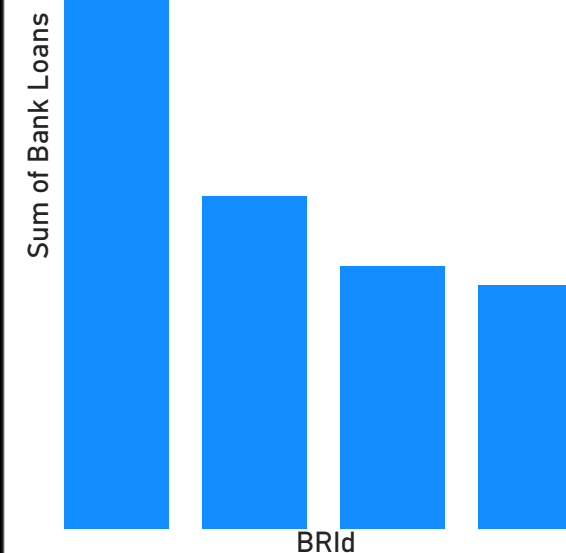
## CC Balance

9.53M

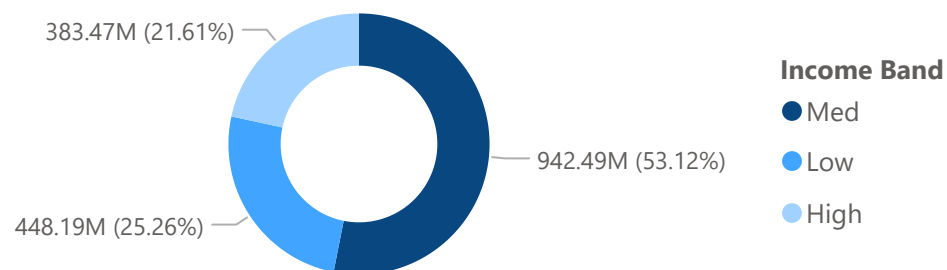
## Bank Loan by BR



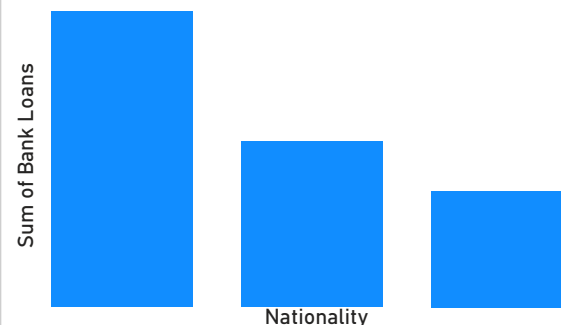
## Bank Loan by Occupation



## Bank Loan by Income Band



## Bank Loan by Nationality



Banking Relationship

Banking Relationship

Commercial

Institutional

Private Bank

Retail

Gender

GenderId

Female

Male

Institution Advisor

All

Total Deposit

3.77bn

Bank Deposit

2.01bn

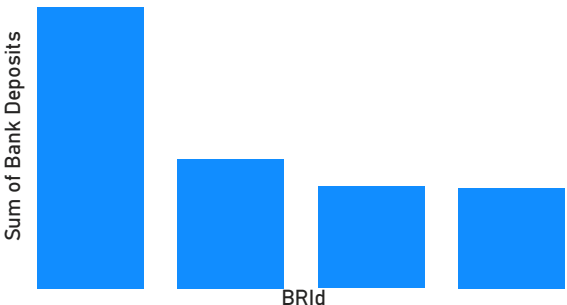
Saving Account Amt

698.7...

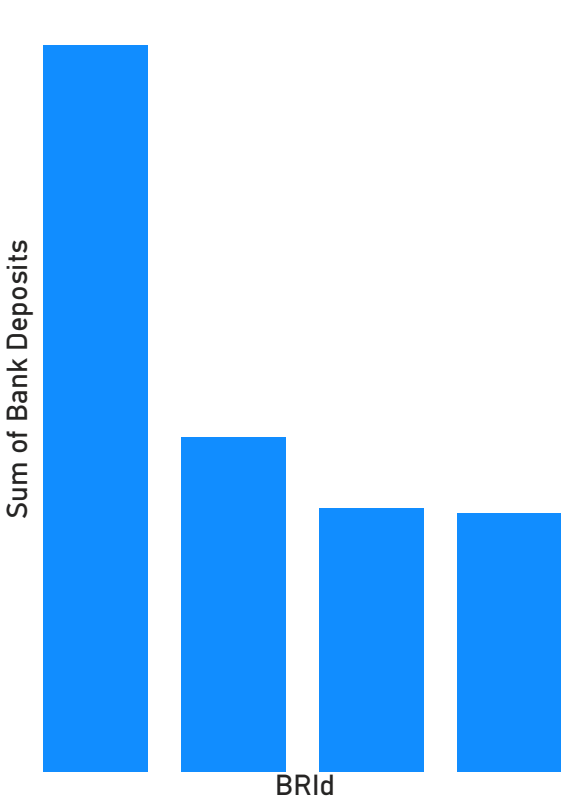
Checking Account Amt

963.2...

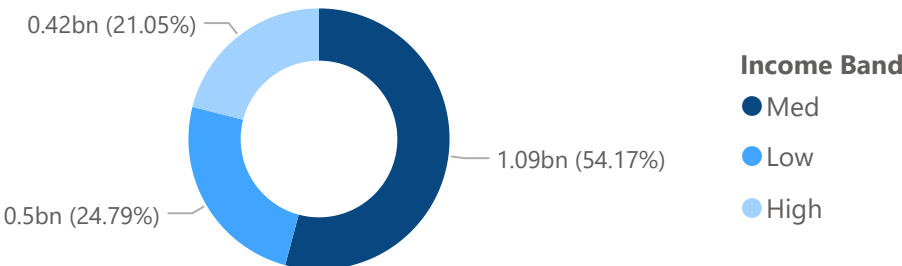
Bank Deposit by BR



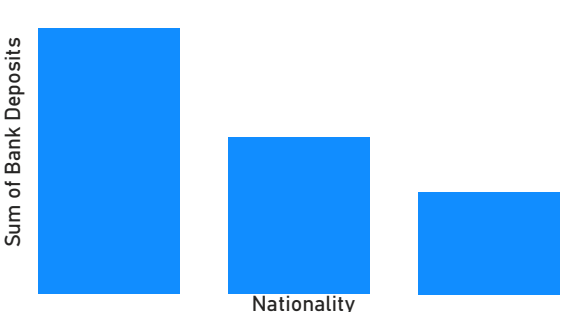
Bank Deposit by Occupation



Bank Deposit by Income Band



Bank Deposit by Nationality





Ask a question about your data



Try one of these to get started

top BR ids by total loan

top BR ids by total  
deposit

top occupations by total  
deposit

top fee structures by total  
loan

top income bands by total  
deposit

what is the total loan by  
income band

Show all suggestions