

# financial dashboard

Year

2013

2014

\$3.9M

Sum of Profit

\$28.6M

Sum of Gross Sales

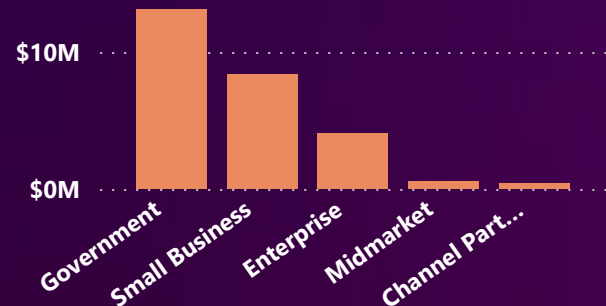
\$26.4M

Sum of Sales

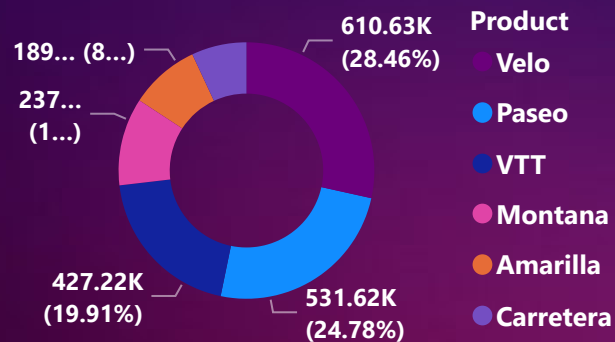
0.3M

Sum of Units Sold

Sum of Sales by Segment



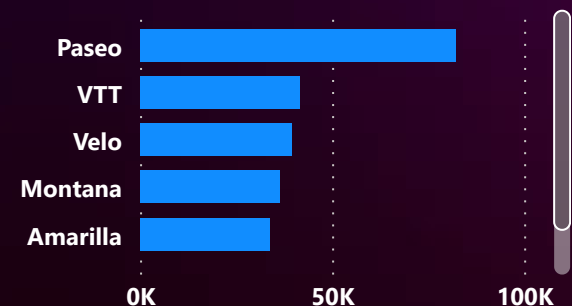
Sum of Discounts by Product



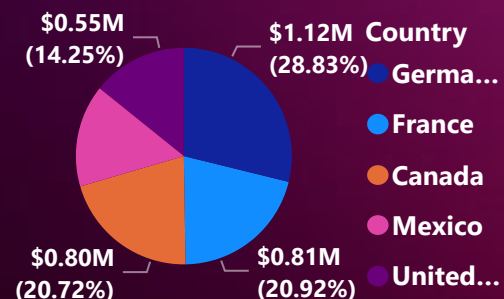
Sum of Units Sold by Country



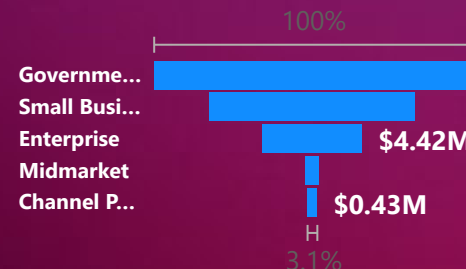
Sum of Units Sold by Product



Sum of Profit by Country



Sum of Gross Sales by Segment



Sum of Profit by Product

