



# HALLOWTHON 3.0

Ed-tech

Hocus Phocus

**Sujay R**

**Suki Perumal**

**Yash Nagraj**

**B C Samrudh**

PES University



# Submission Details

1. Upload the file to drive and make sure you have given appropriate access before sharing the drive link.
2. Submission must be a PDF of this presentation. No other file formats will be accepted.
3. Please ensure that you use only this template. No other presentation templates will be accepted.
4. Using of points rather than paragraphs is appreciated .Use appropriate diagrams wherever necessary
5. Delete this slide before submitting. Please ensure that your presentation has a maximum of 8 slides (including the title slide).



# Student Details

Name	College	Department	Phone No.	Email
Sujay R	PES University	CSE(AI/ML)	9686510067	pes1202203596@pesu.pes.edu
Yash Nagraj	PES University	CSE(AI/ML)	8431858145	pes1202203845@pesu.pes.edu
Suki Perumal	PES University	CSE(AI/ML)	9980297144	pes1202203842@pesu.pes.edu
B C Samrudh	PES University	CSE(AI/ML)	9353254650	pes1202203685@pesu.pes.edu



# The Problem

Imagine bidding farewell to the exhaustion of last-minute cramming for comprehensive syllabus coverage.

Our product can be used to create concise study guides, chapter summaries, generate questions and answers for practice, curate interactive practice quizzes, realistic exam simulations, answer doubts and much more.

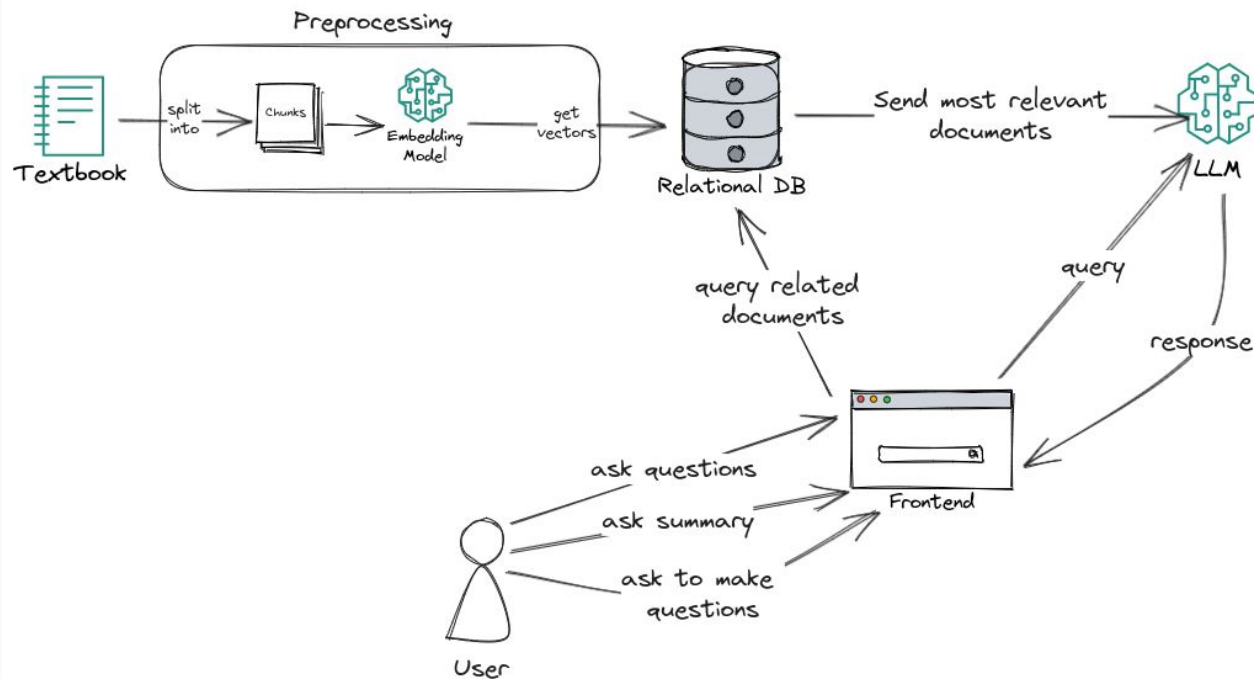


# Solution






Our product will be your companion to answer all your doubts and give you questions for revision making learning more personalized and efficient.

# How it works



# Tech Stack Used:



# Feasibility

- Students are our target audience
- To be a study companion
- For scaling, all the components are compartmentalized so it can be horizontally scaled



# Business Applications

1. **Personalized Learning Platforms** : Creating personalized learning platforms that adapt content and teaching methods based on individual student progress.
2. **Tutoring Services** : Tutors can retrieve relevant resources and generate explanations and examples tailored to individual student needs.
3. **Educational Data Analytics** : Automatically retrieve relevant data for analysis and generate reports, summaries, and visualizations for educators and administrators.

