

Finance Performance Dashboard

Units Sold  
1,125,806

Gross Sales Total  
127,931,599

Profit  
16,893,702

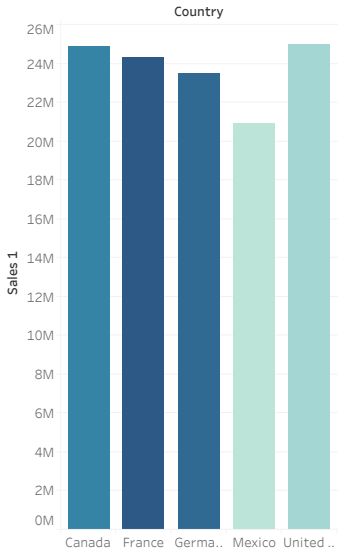
Date  
09-01-2013 to 12-01-2013  
and Null values

Country  
☒ Canada  
☒ France  
☒ Germany  
☒ Mexico  
☒ United States of..

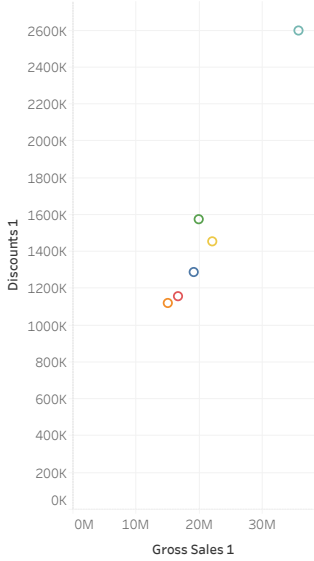
Discount Band  
☒ High  
☒ Low  
☒ Medium  
☒ None

Segment  
☒ Channel Partne..  
☒ Enterprise  
☒ Government  
☒ Midmarket  
☒ Small Business

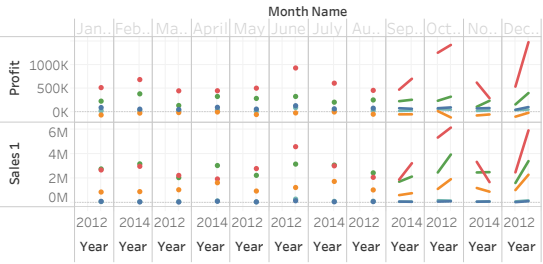
Sales and Profit by Country



Gross Sales vs Discounts



Sales and Profit Trend Over Time



Sales by Product and Discount Band

