

Credit Card Transaction Report

166M

Revenue

134M

Total Trans Amount

24M

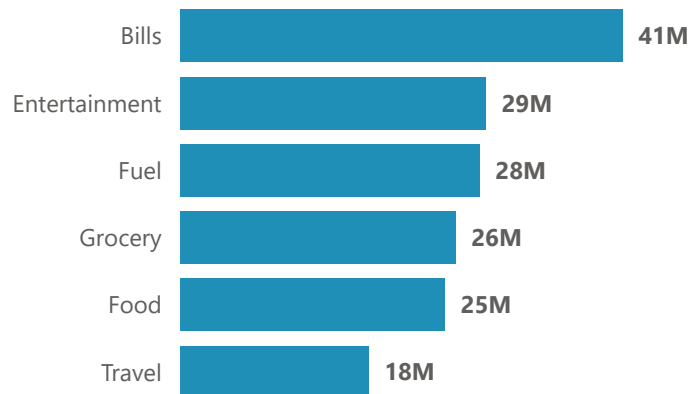
Total Interest

2M

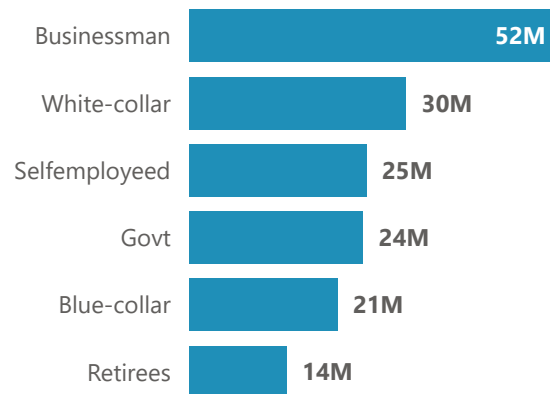
Total Trans Count

card_category	Sum of Revenue	Sum of total_trans_amt	Sum of interest_earned
Blue	138418193	110873625	19487663
Gold	7362216	6072234	1121352
Platinum	3406824	2859942	484887
Silver	16758997	13760238	2436244
Total	165946231	133566039	23530147

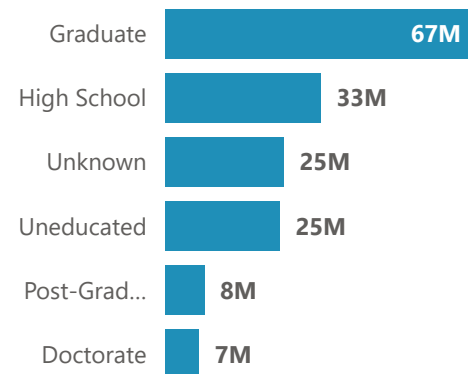
Revenue by Expenditure Type



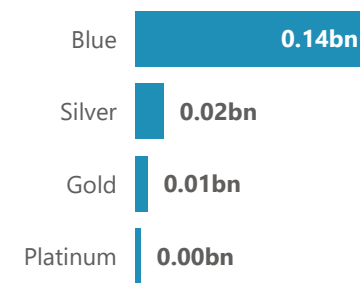
Revenue by Customer job



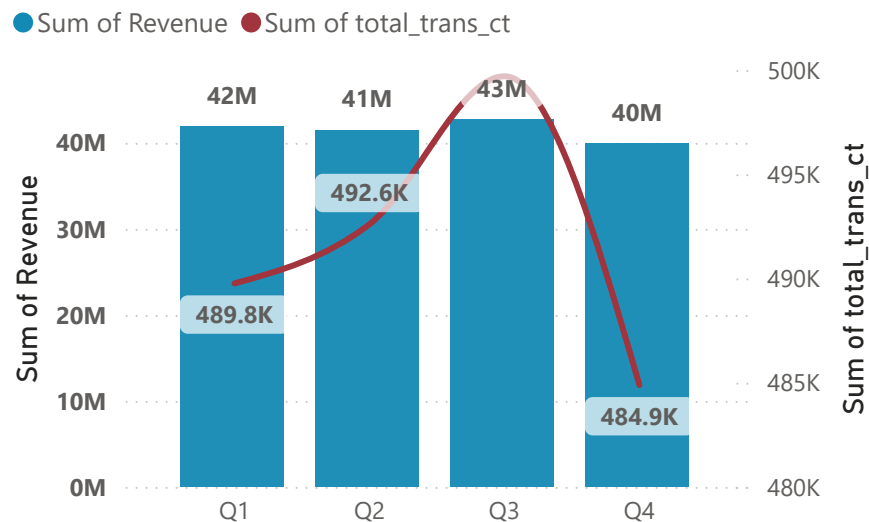
Revenue by Education level



Revenue by Card Category



QTR Revenue and Total trans count



Week Start Date

All

F

M

Silver

Gold

Blue

Platinum

Low

Med

High

Revenue by Use Chip

