

Sameday_Mobil__i-saku

Execution Environment

Host name	raiha - LAPTOP-UT2QLFD0
Local OS	Windows 10 64bit
Katalon version	8.5.5.208
Browser	null

Summary

ID	Test Suites/Checkout/Sameday_Mobil/Sameday_Mobil__i-saku		
Description	Test module Checkout produk, Pengiriman Sameday Mobil, Pembayaran i-saku		
Total	4		
Passed	4	Failed	0
Error	0	Incomplete	0
Skipped	0		
Start	2023-07-28 16:17:49	End	2023-07-28 16:18:59
Elapsed	1m - 9.820s		

#	ID	Description	Status
1	Test Cases/Checkout/Keranjang/TC_Pesan_Ulang	Test case cek fungsi pesan ulang produk	PASSED
2	Test Cases/Checkout/Pengiriman/TC_Sameday_Mobil	Test case pengiriman sameday mobil	PASSED
3	Test Cases/Checkout/Pembayaran/TC_Bayar_i.saku	Test case pembayaran dengan i.saku	PASSED
4	Test Cases/Checkout/TC_Checkout_i-saku	Test case tap tombol Checkout	PASSED

TC_Pesan_Ulang

Information

ID	Test Cases/Checkout/Keranjang/TC_Pesan_Ulang		
Description	Test case cek fungsi pesan ulang produk		
Tag			
Start	2023-07-28 16:17:49	End	2023-07-28 16:18:09
Elapsed	20.372s		
Status	PASSED		

Details

#	Description	Elapsed	Status
1	startExistingApplication(APP_EXIST, CONTINUE_ON_FAILURE) Starting app with application ID: 'com.indogrosir.sd1.klikdev'	13.108s	PASSED
2	waitForElementPresent(findTestObject("Kategori/Minuman"), 0) Element 'Object Repository/Kategori/Minuman' is present	0.517s	PASSED
3	if (waitForElementPresent(findTestObject("Homepage/Pesan Ulang"), 0) == true) Tapped on element 'Object Repository/Homepage/Pesan Ulang'	1.059s	PASSED
4	waitForElementPresent(findTestObject("Homepage/Tutup Pop-up Pesan Ulang"), 0) Element 'Object Repository/Homepage/Tutup Pop-up Pesan Ulang' is present	0.922s	PASSED
5	Tap tombol "Tutup" pada pop-up berhasil pesan ulang Tapped on element 'Object Repository/Homepage/Tutup Pop-up Pesan Ulang'	0.981s	PASSED
6	Tap tombol icon "Keranjang" pada homepage Tapped on element 'Object Repository/Homepage/Keranjang Home 1'	1.326s	PASSED
7	waitForElementPresent(findTestObject("Checkout/Pengiriman/NEW Tombol Pengiriman"), 0) Element 'Object Repository/Checkout/Pengiriman/NEW Tombol Pengiriman' is present	0.724s	PASSED

TC_Pesan_Ulang

#	Description	Elapsed	Status
8	if (verifyElementExist(findTestObject("Checkout/Keranjang/Case Potongan Pengiriman/Dji Sam Soe/Gambar Rokok"), 1, OPTIONAL)) Element 'Object Repository/Checkout/Keranjang/Case Potongan Pengiriman/Dji Sam Soe/Gambar Rokok' not found	1.158s	PASSED
9	else Element 'Object Repository/Checkout/Pengiriman/NEW Tombol Pengiriman' is exist	0.242s	PASSED

TC_Sameday_Mobil

Information

ID	Test Cases/Checkout/Pengiriman/TC_Sameday_Mobil		
Description	Test case pengiriman sameday mobil		
Tag			
Start	2023-07-28 16:18:09	End	2023-07-28 16:18:32
Elapsed	22.876s		
Status	PASSED		

Details

#	Description	Elapsed	Status
1	callTestCase(findTestCase("Checkout/Pengiriman/TC_Tambah_Kurang_Produk"), [:], CONTINUE_ON_FAILURE) Call Test Case 'Test Cases/Checkout/Pengiriman/TC_Tambah_Kurang_Produk' successfully	6.307s	PASSED
2	Tap icon 'panah ke atas' Tapped on element 'Object Repository/Checkout/Keranjang/Rincian Promosi/Panah Ke atas Rincian Promosi'	0.762s	PASSED
3	Tap tombol 'Pengiriman' Tapped on element 'Object Repository/Checkout/Pengiriman/NEW Tombol Pengiriman'	1.050s	PASSED
4	waitForElementPresent(findTestObject("Checkout/Pembayaran/Tombol Pembayaran"), 0) Element 'Object Repository/Checkout/Pembayaran/Tombol Pembayaran' is present	3.811s	PASSED
5	Tap tombol 'Pembayaran' Tapped on element 'Object Repository/Checkout/Pembayaran/Tombol Pembayaran'	0.993s	PASSED

TC_Sameday_Mobil

#	Description	Elapsed	Status
6	takeScreenshot(getReportFolder() + "Belum pilih pengiriman.png", CONTINUE_ON_FAILURE) Screenshot is taken	0.951s	PASSED

TC_Sameday_Mobil





#


Description

Elapsed


Status

4:18 PM







Pengiriman



Gift dan Poin

Anda berkesempatan mendapatkan :


 POIN IGR senilai 0




Alamat Pengiriman

Kota Tangerang

Kota Tangerang jauh, Cikokol, Tangerang, Kota
Tangerang, Banten, 081808195603


 Lokasi sudah ditandai

Ganti Alamat




Cabang

INDOGROSIR CIKOKOL




Pilihan Pengiriman



Ambil di Toko Indogrosir

Anda masih memiliki pesanan yang
belum di ambil



Indopakot Mobil (Max 200kg)
SAMEDAY

Gratis (Pesan < jam 12.00 dikirim Hari
yang sama, Pesan > jam 12.00 dikirim

Total

Pembayaran

Pengiriman

TC_Sameday_Mobil

#	Description	Elapsed	Status
7	delay(3, CONTINUE_ON_FAILURE) Delayed 3 second(s)	3.016s	PASSED
8	waitForElementPresent(findTestObject("Checkout/Pengiriman/Indopakot Mobil SAMEDAY"), 0) Element 'Object Repository/Checkout/Pengiriman/Indopakot Mobil SAMEDAY' is present	0.236s	PASSED
9	Tap opsi pengiriman 'Sameday Mobil' Tapped on element 'Object Repository/Checkout/Pengiriman/Indopakot Mobil SAMEDAY'	0.773s	PASSED

TC_Sameday_Mobil

#	Description	Elapsed	Status
10	takeScreenshot(getReportFolder() + "Sameday Mobil.png", CONTINUE_ON_FAILURE) Screenshot is taken	1.177s	PASSED

TC_Sameday_Mobil

The screenshot shows the 'Pengiriman' (Shipping) screen of the Indogrosir mobile application. At the top, the status bar displays the time as 4:18 PM and various system icons. The app header includes a back arrow and the title 'Pengiriman'. The main content is organized into several sections: 1. 'Gift dan Poin' (Gift and Points): A red gift icon is followed by the text 'Anda berkesempatan mendapatkan : POIN IGR senilai 0' (You have a chance to get: 0 IGR points). 2. 'Alamat Pengiriman' (Shipping Address): A red location pin icon is followed by the address 'Kota Tangerang' and a detailed description 'Kota Tangerang jauh, Cikokol, Tangerang, Kota Tangerang, Banten, 081808195603'. A green checkmark icon indicates 'Lokasi sudah ditandai' (Location is marked). A blue button labeled 'Ganti Alamat' (Change Address) is positioned at the bottom right of this section. 3. 'Cabang' (Branch): A red and white storefront icon is followed by the text 'INDOGROSIR CIKOKOL'. 4. 'Pilihan Pengiriman' (Shipping Options): A red and blue truck icon is followed by the title 'Ambil di Toko Indogrosir' (Pick up at Indogrosir store). Below this, a red text box states 'Anda masih memiliki pesanan yang belum di ambil' (You still have orders that have not been picked up). Further down, the 'Indopakot Mobil (Max 200kg) SAMEDAY' option is shown with the Indogrosir logo and a green checkmark icon, indicating it is 'Gratis' (Free) for orders placed before 12:00 PM on the same day. At the bottom of the screen, the 'Total' amount is displayed as 'Rp 649.900' in red, and a blue button labeled 'Pembayaran' (Payment) is located on the right. The bottom of the image shows the standard Android navigation bar with back, home, and recent apps buttons.

TC_Sameday_Mobil

#	Description	Elapsed	Status
11	Tap tombol 'Pembayaran'	0.724s	PASSED
	Tapped on element 'Object Repository/Checkout/Pembayaran/Tombol Pembayaran'		
12	waitForElementPresent(findTestObject("Checkout/Checkout/Tombol Checkout"), 0)	2.671s	PASSED
	Element 'Object Repository/Checkout/Checkout/Tombol Checkout' is present		

TC_Bayar_i.saku

Information

ID	Test Cases/Checkout/Pembayaran/TC_Bayar_i.saku		
Description	Test case pembayaran dengan i.saku		
Tag			
Start	2023-07-28 16:18:32	End	2023-07-28 16:18:40
Elapsed	7.513s		
Status	PASSED		

Details

#	Description	Elapsed	Status
1	tap(findTestObject("Checkout/Checkout/Tombol Checkout"), 0) Tapped on element 'Object Repository/Checkout/Checkout/Tombol Checkout'	2.963s	PASSED

TC_Bayar_i.saku

#	Description	Elapsed	Status
2	takeScreenshot(getReportFolder() + "Gagal Checkout.png", CONTINUE_ON_FAILURE) Screenshot is taken	1.101s	PASSED

TC_Bayar_i.saku

#	Description	Elapsed	Status
3	swipe(0, 475, 0, 0) Swiped from 0,475 to 0,0	1.087s	PASSED
4	tap(findTestObject("Checkout/Pembayaran/i-Saku"), 0) Tapped on element 'Object Repository/Checkout/Pembayaran/i-Saku'	1.262s	PASSED

TC_Bayar_i.saku

#	Description	Elapsed	Status
5	takeScreenshot(getReportFolder() + "i-saku.png", CONTINUE_ON_FAILURE) Screenshot is taken	0.781s	PASSED

TC_Bayar_i.saku

#	Description	Elapsed	Status
			

TC_Checkout_i-saku

Information

ID	Test Cases/Checkout/TC_Checkout_i-saku		
Description	Test case tap tombol Checkout		
Tag			
Start	2023-07-28 16:18:40	End	2023-07-28 16:18:59
Elapsed	18.808s		
Status	PASSED		

Details

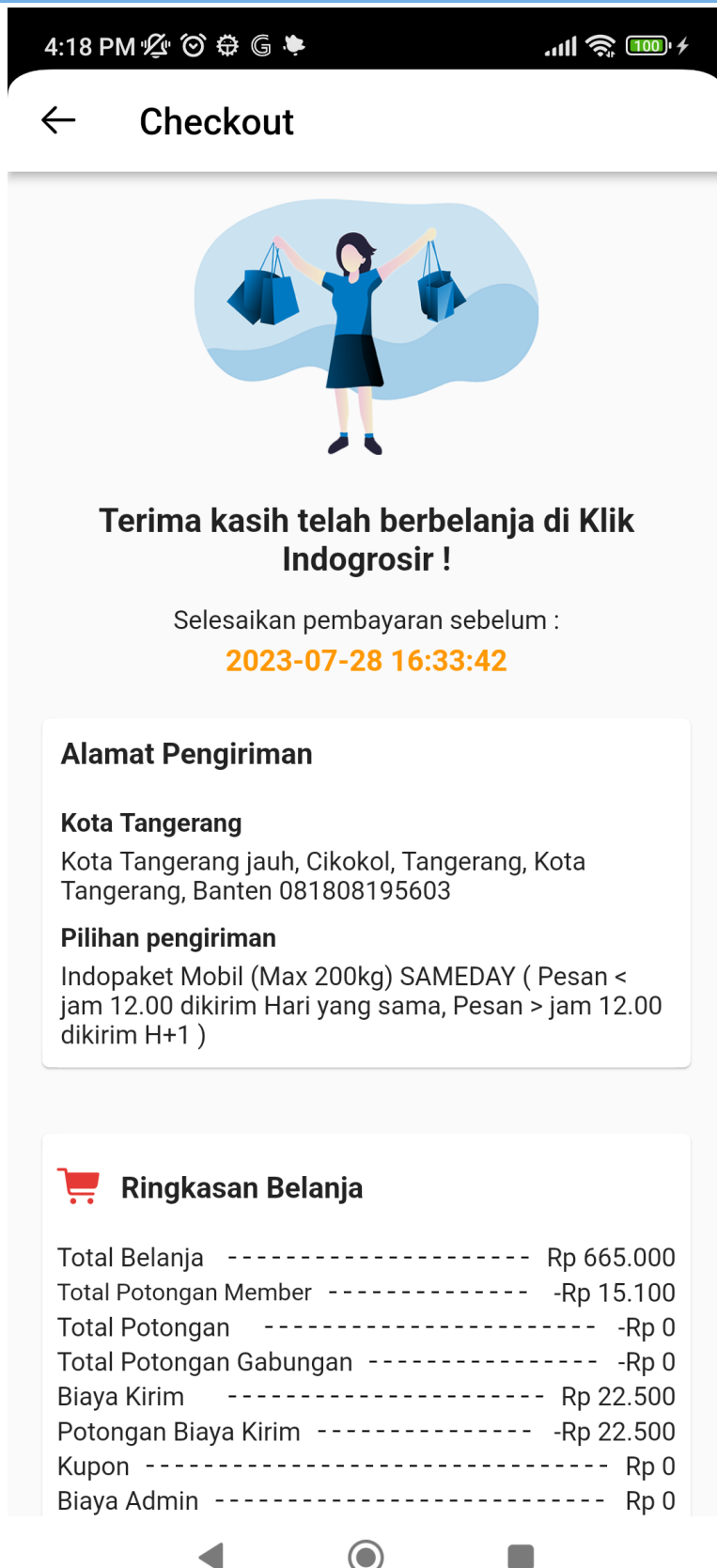
#	Description	Elapsed	Status
1	Tap tombol 'Checkout' Tapped on element 'Object Repository/Checkout/Checkout/Tombol Checkout'	1.035s	PASSED
2	waitForElementPresent(findTestObject("Checkout/Checkout/Label Terima Kasih telah Belanja"), 0) Element 'Object Repository/Checkout/Checkout/Label Terima Kasih telah Belanja' is present	1.588s	PASSED

TC_Checkout_i-saku

#	Description	Elapsed	Status
3	takeScreenshot(getReportFolder() + "Checkout.png", CONTINUE_ON_FAILURE) Screenshot is taken	1.119s	PASSED

TC_Checkout_i-saku

#	Description	Elapsed	Status
---	-------------	---------	--------



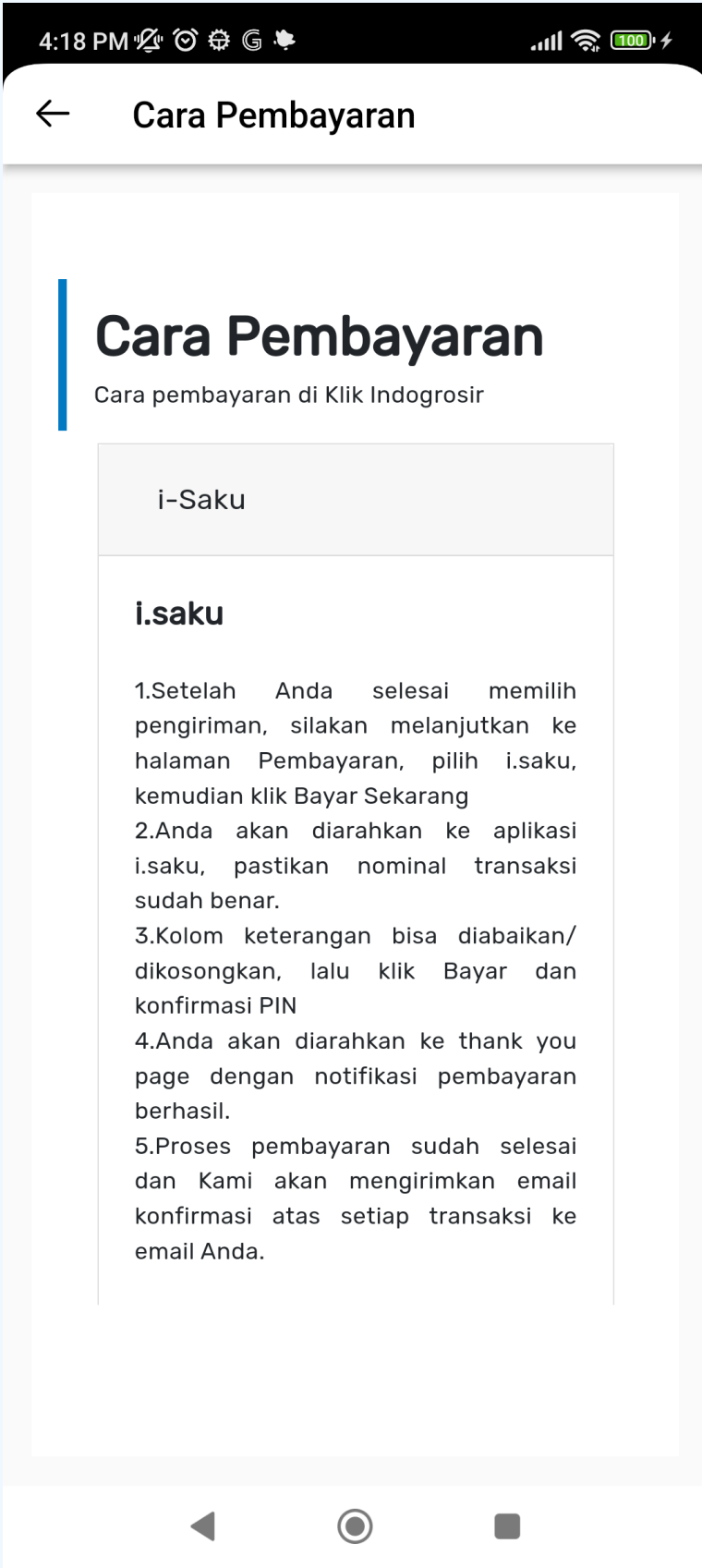
TC_Checkout_i-saku

#	Description	Elapsed	Status
4	swipe(0, 600, 0, 0) Swiped from 0,600 to 0,0	1.087s	PASSED
5	waitForElementPresent(findTestObject("Checkout/Checkout/Lihat Cara Pembayaran"), 0) Element 'Object Repository/Checkout/Checkout/Lihat Cara Pembayaran' is present	0.121s	PASSED
6	Tap tombol 'Lihat cara pembayaran' Tapped on element 'Object Repository/Checkout/Checkout/Lihat Cara Pembayaran'	1.083s	PASSED
7	delay(1, CONTINUE_ON_FAILURE) Delayed 1 second(s)	1.007s	PASSED

TC_Checkout_i-saku

#	Description	Elapsed	Status
8	takeScreenshot(getReportFolder() + "Lihat Cara Pembayaran.png", CONTINUE_ON_FAILURE) Screenshot is taken	1.164s	PASSED

TC_Checkout_i-saku

#	Description	Elapsed	Status
			

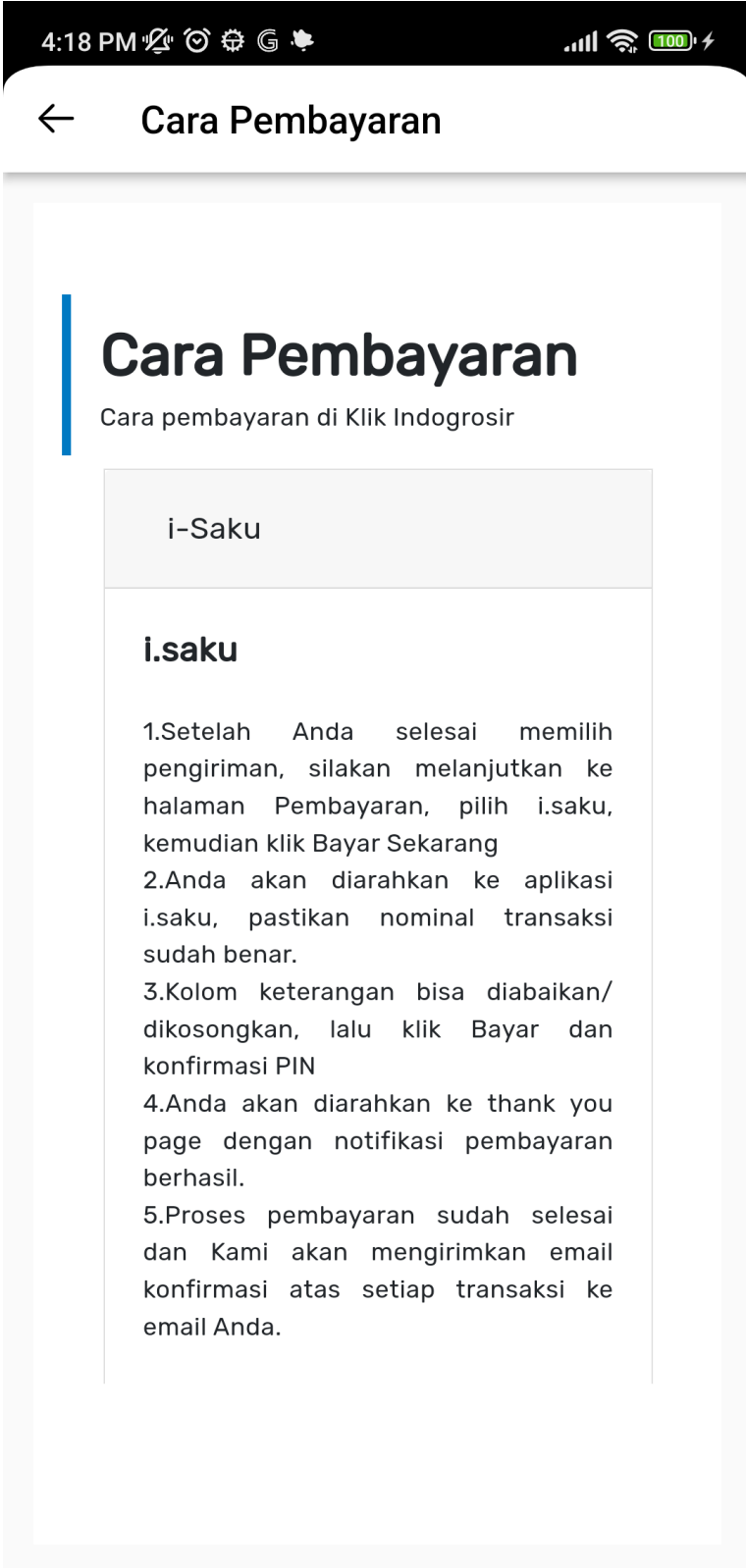
TC_Checkout_i-saku

#	Description	Elapsed	Status
9	swipe(100, 600, 0, 0) Swiped from 100,600 to 0,0	1.839s	PASSED
10	delay(1, CONTINUE_ON_FAILURE) Delayed 1 second(s)	1.010s	PASSED

TC_Checkout_i-saku

#	Description	Elapsed	Status
11	takeScreenshot(getReportFolder() + "Lihat Cara Pembayaran Bawah.png", CONTINUE_ON_FAILURE)	1.361s	PASSED
	Screenshot is taken		

TC_Checkout_i-saku

#	Description	Elapsed	Status
	 <p>4:18 PM</p> <p>← Cara Pembayaran</p> <h3>Cara Pembayaran</h3> <p>Cara pembayaran di Klik Indogrosir</p> <h4>i-Saku</h4> <h5>i.saku</h5> <ol style="list-style-type: none">1.Setelah Anda selesai memilih pengiriman, silakan melanjutkan ke halaman Pembayaran, pilih i.saku, kemudian klik Bayar Sekarang2.Anda akan diarahkan ke aplikasi i.saku, pastikan nominal transaksi sudah benar.3.Kolom keterangan bisa diabaikan/ dikosongkan, lalu klik Bayar dan konfirmasi PIN4.Anda akan diarahkan ke thank you page dengan notifikasi pembayaran berhasil.5.Proses pembayaran sudah selesai dan Kami akan mengirimkan email konfirmasi atas setiap transaksi ke email Anda.		

TC_Checkout_i-saku

#	Description	Elapsed	Status
12	Tap icon 'Back' dari laman Lihat Cara Pembayaran Tapped on element 'Object Repository/Checkout/Checkout/Back Checkout'	1.634s	PASSED
13	tap(findTestObject("Checkout/Pembayaran/Bayar Sekarang"), 0) Tapped on element 'Object Repository/Checkout/Pembayaran/Bayar Sekarang'	0.211s	PASSED
14	delay(3, CONTINUE_ON_FAILURE) Delayed 3 second(s)	3.013s	PASSED

TC_Checkout_i-saku

#	Description	Elapsed	Status
15	takeScreenshot(getReportFolder() + "i-saku.png", CONTINUE_ON_FAILURE) Screenshot is taken	1.185s	PASSED

TC_Checkout_i-saku

#	Description	Elapsed	Status
			