

Inspection Date

1/1/1900



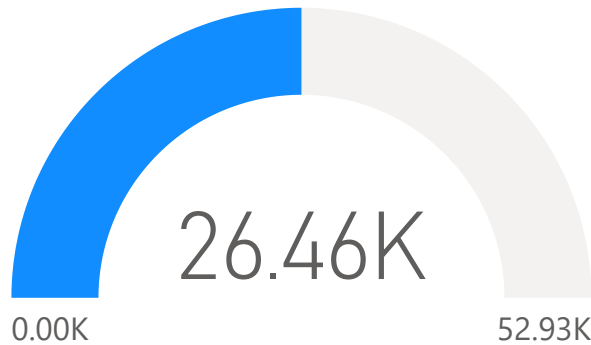
9/24/2022



Total Restaurants Inspected

26,463

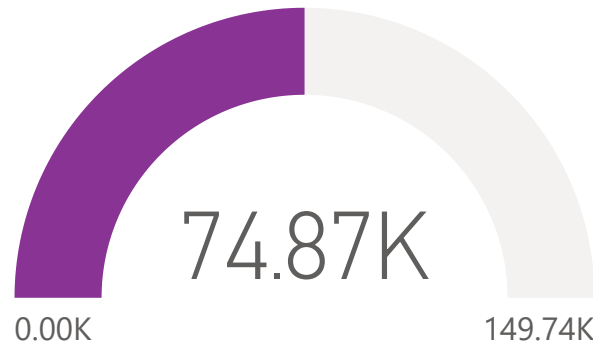
Total Restaurants Inspected



Total Inspections Executed

74,871

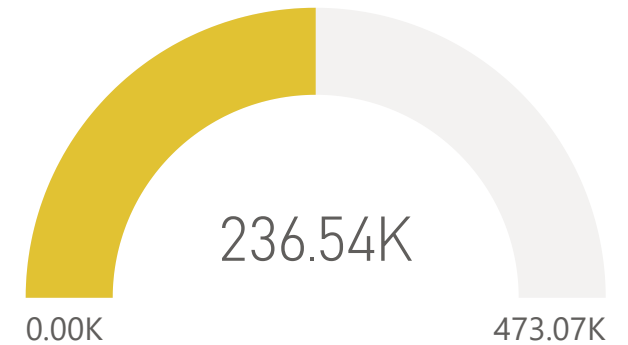
Total Inspections Executed



Total Violations Cited

236,537

Total Violations Cited





Inspection Date

1/1/1900 9/24/2022



Filter: Restaurant Name

- Select all
- #1 GARDEN CHINESE RESTAURANT
- #1 SABOR LATINO RESTAURANT
- \$1 PIZZA
- \$1 PIZZA SLICE
- \$1 SLICE PIZZA
- & MORE BY SHERATON
- & PIZZA
- & SON STEAKEASY
- (FSE LOCATED IN JFK TERMINAL 8)
- (LEWIS DRUG STORE) LOCANDA VINI E OLII
- (PUBLIC FARE) 81st street and central park we...
- 1 BANANA QUEEN
- 1 DEGREE UP
- 1 DOZEN
- 1 EAST 66TH STREET KITCHEN
- 1 HOTEL BROOKLYN BRIDGE
- 1 HOTEL EMPLOYEE DINING KITCHEN #36
- 1 OAK

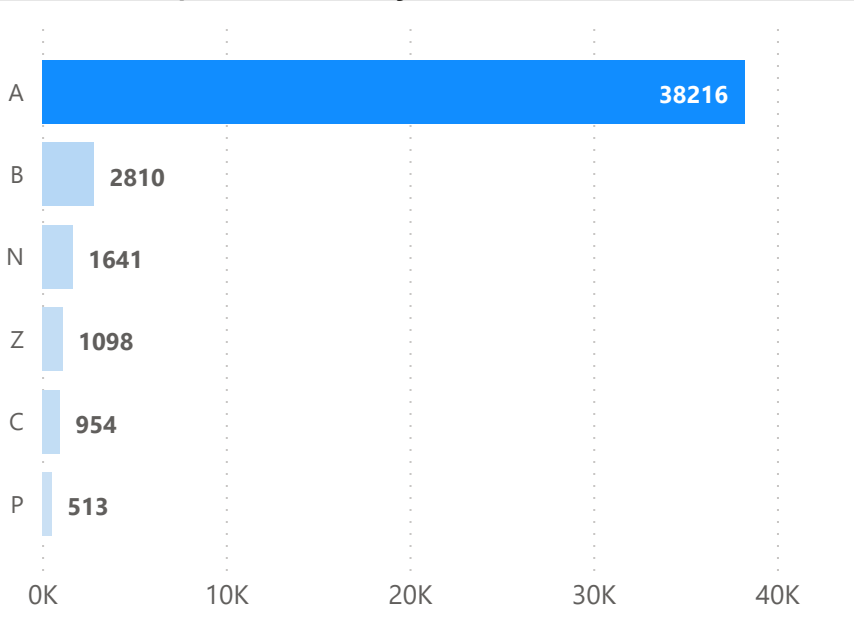
Inspection Grades by Restaurant

Year	Month	Restaurant Name	Grade
2017	November		A
2018	June		A
2019	May		A
2019	July		A
2019	July	#1 GARDEN CHINESE RESTAURANT	B
2019	December	#1 GARDEN CHINESE RESTAURANT	A
2020	January	#1 SABOR LATINO RESTAURANT	A
2019	September	\$1 PIZZA	A
2022	February	\$1 PIZZA	B
2022	June	\$1 PIZZA	Z
2022	September	\$1 PIZZA	Z
2022	April	\$1 PIZZA SLICE	Z
2021	November	\$1 SLICE PIZZA	A
2019	January	& MORE BY SHERATON	A
2019	May	& MORE BY SHERATON	A
2019	September	& MORE BY SHERATON	A
2020	January	& MORE BY SHERATON	A
2022	January	& MORE BY SHERATON	A
2019	April	& PIZZA	A
2019	August	& PIZZA	A
2020	March	& PIZZA	A
2021	September	& PIZZA	A
2022	May	& PIZZA	A
2022	June	& PIZZA	A
2022	September	& SON STEAKEASY	N

Total Inspections by Grade

Grade	Total Grade Count
A	38216
B	2810
C	954
N	1641
P	513
Z	1098
Total	45221

Total Inspections by Grade





Inspection Date

12/11/2013 9/24/2022



Filter: Restaurant Name

- ☐ Select all
- ☐ #1 GARDEN CHINESE RESTAURANT
- ☐ #1 SABOR LATINO RESTAURANT
- ☐ \$1 PIZZA
- ☐ \$1 PIZZA SLICE
- ☐ \$1 SLICE PIZZA
- ☐ & MORE BY SHERATON
- ☐ & PIZZA
- ☐ & SON STEAKEASY
- ☐ (LEWIS DRUG STORE) LOCANDA VINI E OLII
- ☐ (PUBLIC FARE) 81st street and central park we...
- ☐ 1 BANANA QUEEN
- ☐ 1 DEGREE UP
- ☐ 1 DOZEN
- ☐ 1 EAST 66TH STREET KITCHEN
- ☐ 1 HOTEL BROOKLYN BRIDGE
- ☐ 1 HOTEL EMPLOYEE DINING KITCHEN #36
- ☐ 1 OAK
- ☐ 1 QUETZAL

Inspection Scores by Restaurant

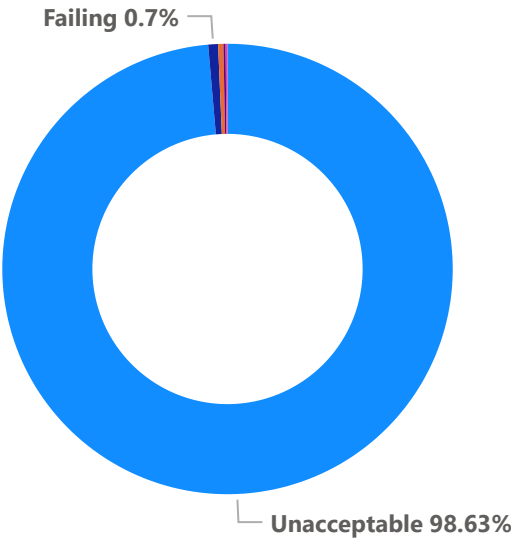
Year	Month	Restaurant Name	Average Score
2018	May	PROSPECT PARK WILDLIFE CENTER	140.00
2022	August	EMPANADAS Y MAS DON ANGEL	140.00
2022	August	TONY'S BILLIARD AND CAFE	139.00
2017	July	MARGARITA ISLAND	137.73
2019	July	THE STRANGER	133.00
2022	May	Pueblamex Restaurant Bakery	132.00
2022	July	BB JUICE BAR	127.00
2021	September	RD CARIDAD	123.00
2022	June	COBBLEFISH	120.00
2021	October	MEXICOCINA AGAVERIA	119.00
2022	July	LA GATA GOLOSA BAKERY , YOGURTBERRY	118.00
2022	March	15 FLAVORS	115.00
2022	June	PAULETTE & DANNY JAMAICAN REST.	115.00
2019	July	JORGE'S	114.25
2019	October	MALIBU FARM	114.00
2022	September	PIZZA D'AMORE	111.00
2022	September	SUPREME CARIBBEAN RESTAURANT	108.00
2018	January	GREAT N.Y. NOODLETOWN	107.93
2019	September	LE SONG	107.00
2021	November	LULU'S PIZZA	107.00
2022	July	EL PRIMO CHUY	107.00
2022	July	PI GREEK BAKERIE	106.00
2022	May	HUSKY-P MEALS DIRECT	105.53

Select all Failing Good

Inspection Results by Satisfaction Level

Satisfaction Level	Total Inspections
Unacceptable	68920
Failing	491
Passing	266
Very Good	107
Good	94

Inspection Results by Satisfaction Level





Inspection Date

1/1/1900

9/24/2022

Filter: Violation Code

- ☐ Select all
- ☐ 02A
- ☐ 02B
- ☐ 02C
- ☐ 02D
- ☐ 02F
- ☐ 02G
- ☐ 02H
- ☐ 02I
- ☐ 02J
- ☐ 03A
- ☐ 03B
- ☐ 03C
- ☐ 03D
- ☐ 03E
- ☐ 03F
- ☐ 03G
- ☐ 03I
- ☐ 04A

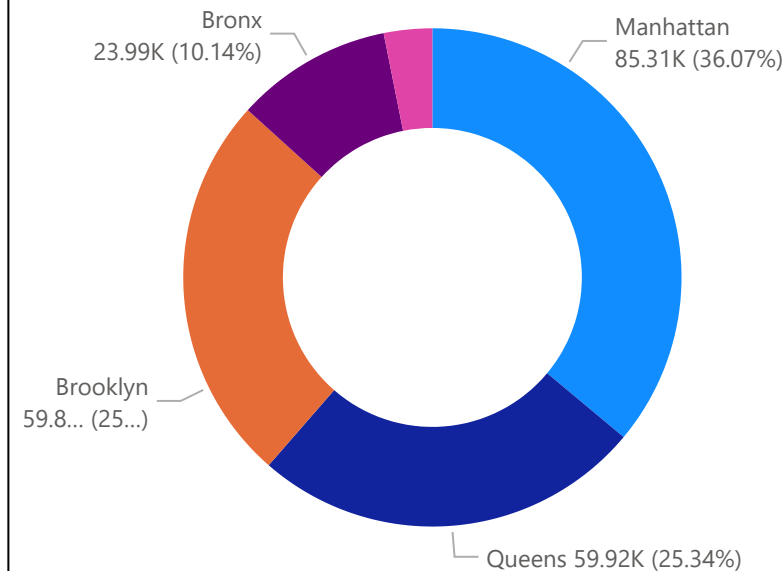
Total Violations by Time

Year	2013		2014		2015					2016						
ViolationCode	July	Total	September	October	Total	April	June	July	September	October	November	December	Total	January	February	March
02A																
02B														1		
02C																
02D																
02F																
02G														1	1	
02H														1		
Total	1	1	3	2	5	1	2	3	5	5	10	15	41	16	19	

Total Violations by Borough over Time

Year	Bronx	Brooklyn	Manhattan	Queens	Staten Island	Total
2022	6799	19407	28209	16297	2284	72996
September	625	1434	2238	1510	235	6042
August	1044	2063	3801	2138	329	9375
July	685	1896	3447	1877	245	8150
June	797	2191	3427	1674	192	8281
May	796	3146	3319	2082	239	9582
April	805	2266	3318	1859	187	8435
March	800	2507	3923	2098	245	9573
February	630	1775	2425	1513	287	6630
January	617	2129	2311	1546	325	6928
2021	2094	7452	7552	6047	792	23937
December	267	1105	1188	828	58	3446
November	255	1034	1237	779	86	3391
October	201	505	591	603	70	1970
September	379	1043	942	992	118	3474
August	728	2624	2665	1974	319	8310
Julv	255	1116	897	833	141	3242
Total	23989	59860	85308	59921	7420	236498

Total Violations by Borough

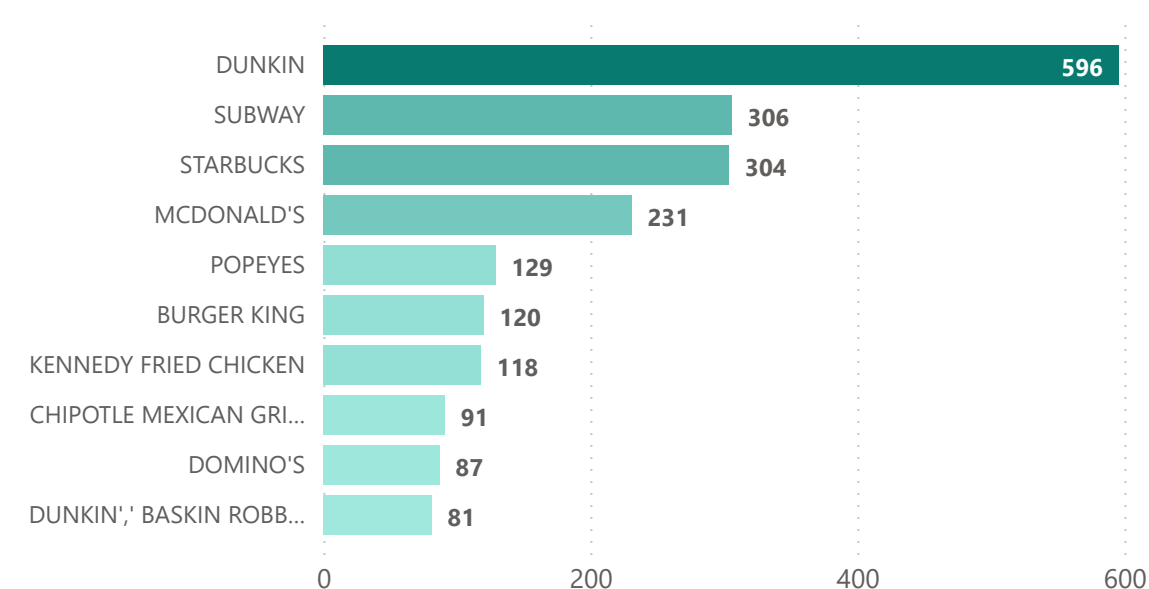




Top 10 Restaurants by Most Inspections

Restaurant Name	2021	2022	Total
DUNKIN	195	401	596
SUBWAY	108	198	306
STARBUCKS	117	187	304
MCDONALD'S	99	132	231
POPEYES	39	90	129
BURGER KING	55	65	120
KENNEDY FRIED CHICKEN	38	80	118
CHIPOTLE MEXICAN GRILL	25	66	91
DOMINO'S	20	67	87
DUNKIN', BASKIN ROBBINS	31	50	81
Total	727	1336	2063

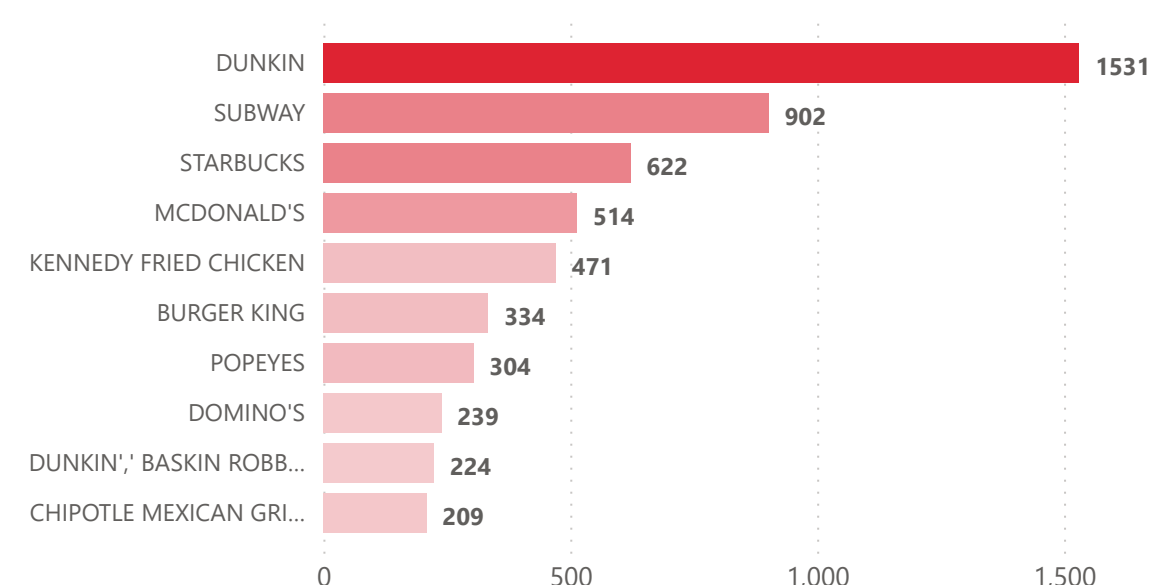
Top 10 Restaurants by Most Inspections



Top 10 Restaurants by Worst Results (Violations)

Restaurant Name	2021	2022	Total
DUNKIN	505	1026	1531
SUBWAY	321	581	902
STARBUCKS	245	377	622
MCDONALD'S	222	292	514
KENNEDY FRIED CHICKEN	145	326	471
BURGER KING	137	197	334
POPEYES	87	217	304
CROWN FRIED CHICKEN	53	228	281
GOLDEN KRUST CARIBBEAN BAKERY & GRILL	80	191	271
DOMINO'S	50	189	239
Total	1845	3624	5469

Top 10 Restaurants by Worst Results (Violations)





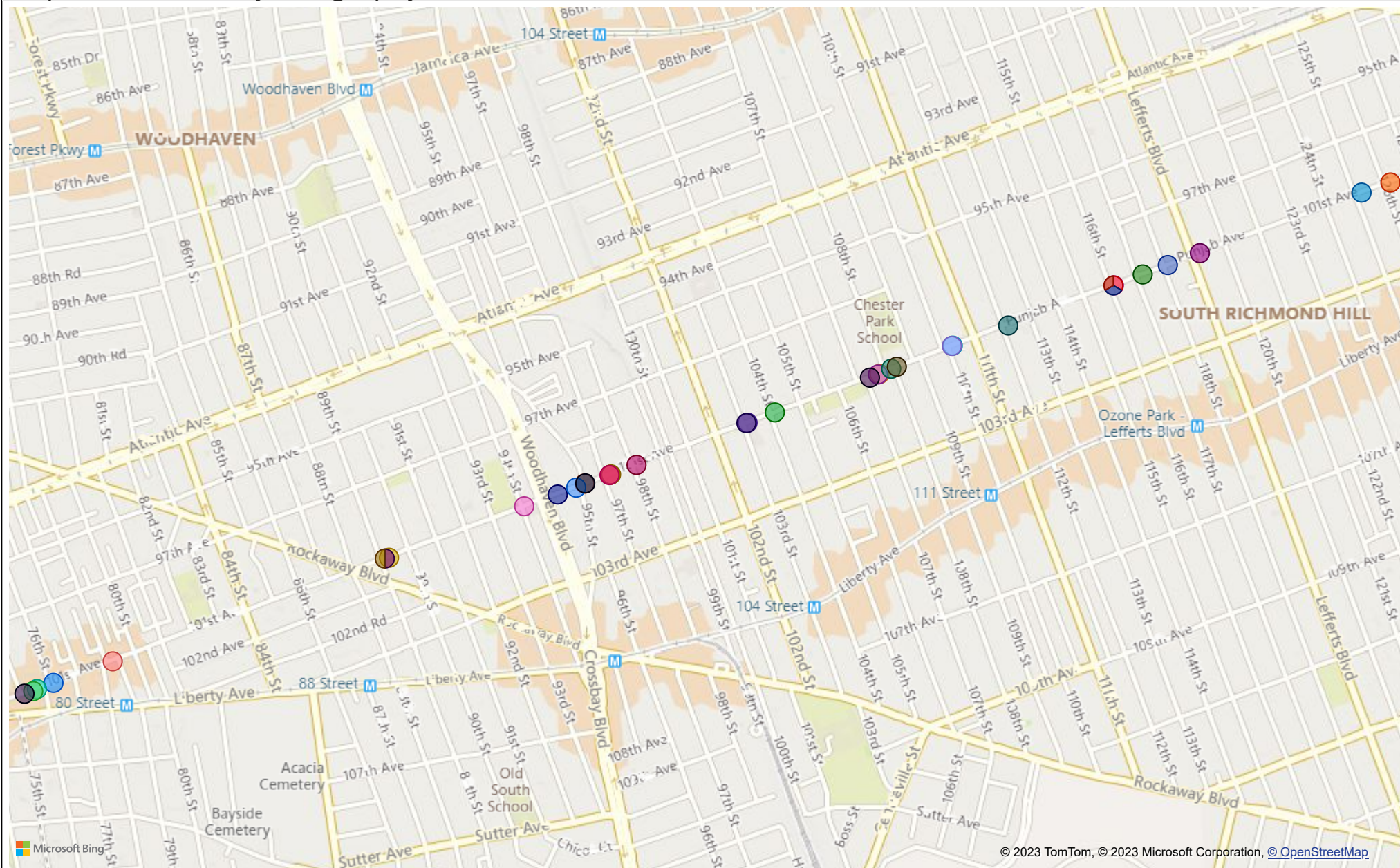
Filter: Street Address

- ☒ Select all
- ☐ - JFK AIRPORT
- ☐ @ GRAND CENTRAL
- ☐ @ WEST 43 STREET
- ☐ 1 AVENUE
- ☐ 10 AVENUE
- ☐ 10 STREET
- ☐ 100 STREET
- ☐ 101 AVENUE
- ☒ 101ST AVE
- ☐ 102 STREET
- ☐ 102ND ST
- ☐ 103 STREET
- ☐ 103RD AVE
- ☐ 103RD ST
- ☐ 104 STREET

Filter: Grade

- ☐ Select all
- ☐ A
- ☐ B
- ☐ C
- ☐ N
- ☐ P
- ☐ Z

Inspection Grade by Geography





Filter: Cuisine Type

- ☐ Select all
- ☐ Afghan
- ☐ African
- ☐ American
- ☐ Armenian
- ☐ Asian/Asian Fusion
- ☐ Australian
- ☐ Bagels/Pretzels
- ☐ Bakery Products/Desserts
- ☐ Bangladeshi
- ☐ Barbecue
- ☐ Basque
- ☐ Bottled Beverages
- ☐ Brazilian
- ☐ Cajun
- ☐ Californian
- ☐ Caribbean
- ☐ Chicken
- ☐ Chilean
- ☐ Chinese
- ☐ Chinese/Cuban
- ☐ Chinese/Japanese
- ☐ Coffee/Tea
- ☐ Continental
- ☐ Creole
- ☐ Creole/Cajun
- ☐ Czech

Cuisine Distribution by Restaurants

Cuisine Description	Total Restaurants
American	4689
Chinese	2057
Coffee/Tea	1651
Pizza	1485
Italian	930
Mexican	848
Japanese	829
Latin American	793
Bakery Products/Desserts	769
Caribbean	701
Chicken	624
Spanish	572
Donuts	564
Sandwiches	496
Hamburgers	469
Juice, Smoothies, Fruit Salads	402
Other	398
Asian/Asian Fusion	381
Tex-Mex	347
Thai	315
Frozen Desserts	307
Jewish/Kosher	291
Korean	290
Indian	282
Total	23839

Cuisine Type Distribution by Restaurants

American	Italian	Mexican	Japanese	Latin Amer...																																																																																																																																																																																																																																																																																																																																																																																																																																																																																																																																																																																										
	930	848	829	793																																																																																																																																																																																																																																																																																																																																																																																																																																																																																																																																																																																										
	Bakery Pro...	Caribbean	Chicken	Spanish	Donuts																																																																																																																																																																																																																																																																																																																																																																																																																																																																																																																																																																																									
4,689	769	701	624	572	564																																																																																																																																																																																																																																																																																																																																																																																																																																																																																																																																																																																									
Chinese	Sandwiches	Tex-M...	Thai	Froze...	Jewi...	Kore...																																																																																																																																																																																																																																																																																																																																																																																																																																																																																																																																																																																								
	496	347	315	307	291	290																																																																																																																																																																																																																																																																																																																																																																																																																																																																																																																																																																																								
	Hamburgers																																																																																																																																																																																																																																																																																																																																																																																																																																																																																																																																																																																													
2,057	469	Indian	Mid...	Irish	Bag...	Bot...																																																																																																																																																																																																																																																																																																																																																																																																																																																																																																																																																																																								
Coffee/Tea	Juice, Smoothi...	282	174	169	167	145																																																																																																																																																																																																																																																																																																																																																																																																																																																																																																																																																																																								
	402	French	Greek	86	82																																																																																																																																																																																																																																																																																																																																																																																																																																																																																																																																																																																									



Filter: Critical Flag

- ☒ Select all
- ☒ Critical
- ☒ Not Applicable
- ☒ Not Critical

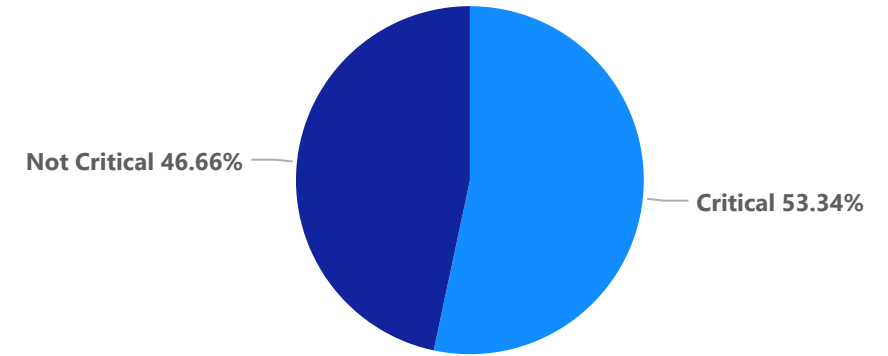
Filter: Neighborhood

- ☒ Select all
- ☒ Bronx
- ☒ Brooklyn
- ☒ Manhattan
- ☒ Queens
- ☒ Staten Island

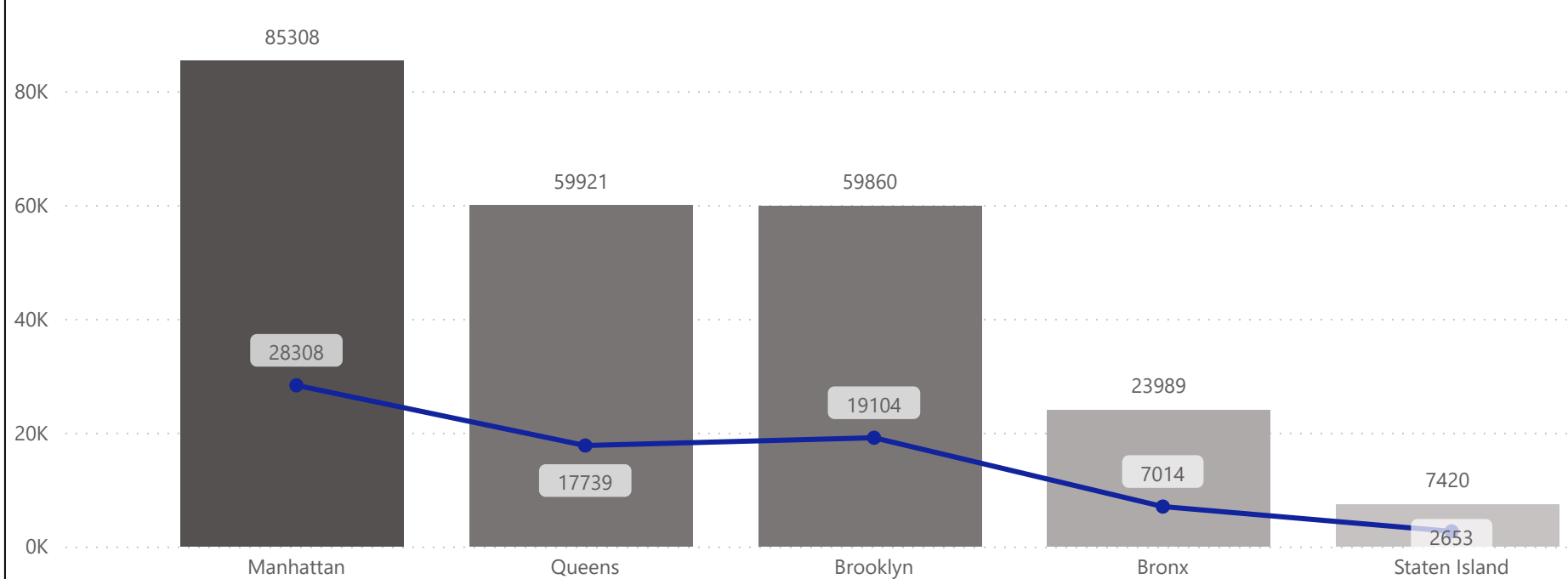
Critical Flag Distribution by Neighborhood

Borough	Critical	Not Critical	Total
Bronx	12790	11199	23989
Brooklyn	31876	27984	59860
Manhattan	45350	39958	85308
Queens	32059	27862	59921
Staten Island	4067	3353	7420
Total	126142	110356	236498

Total Violations by Critical Flag



Critical Flag Distribution by Neighborhood





Inspection Date

4/21/2015



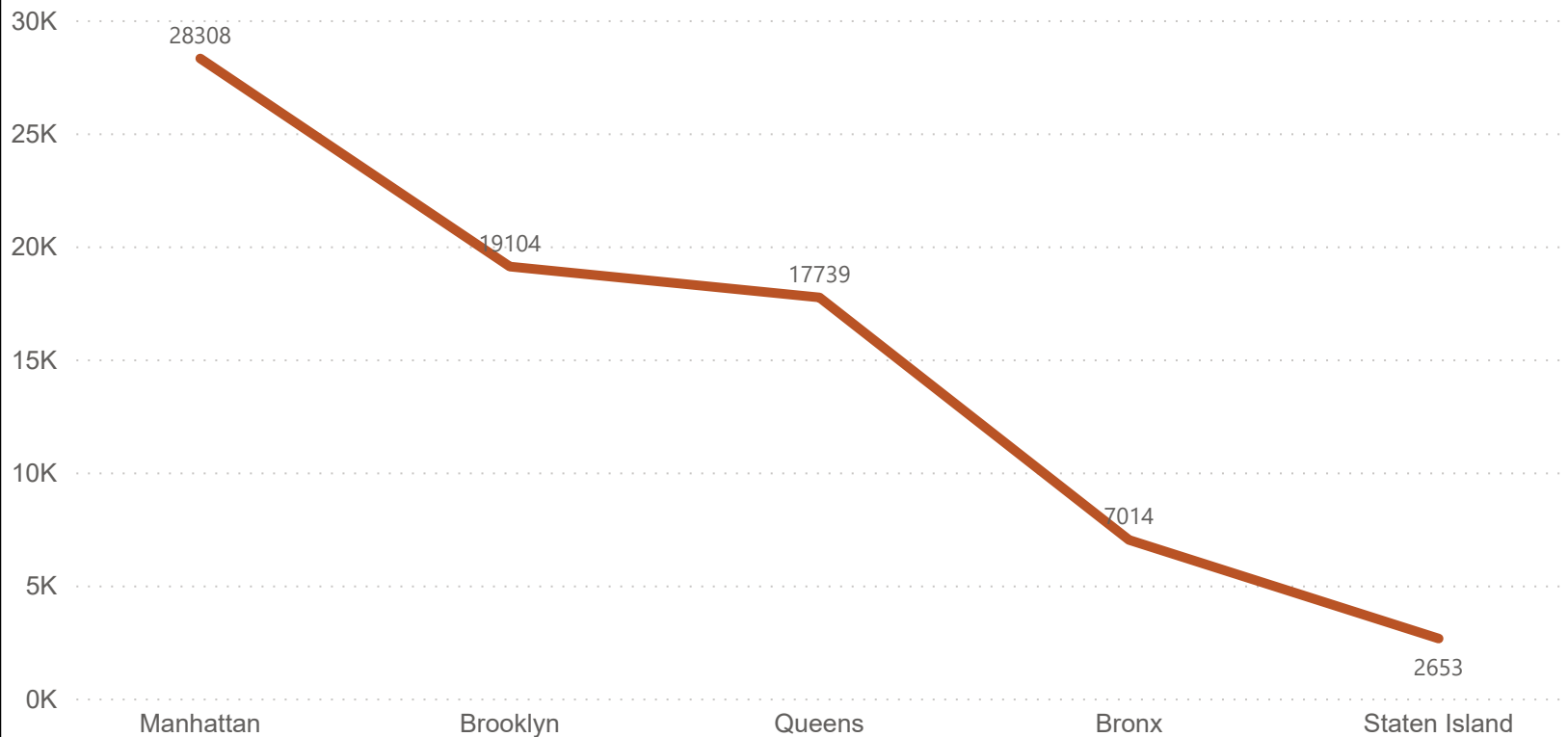
12/31/2020



Filter: Neighborhood

- ☒ Select all
- ☒ Bronx
- ☒ Brooklyn
- ☒ Manhattan
- ☒ Queens
- ☒ Staten Island

Total Inspections by Neighborhood



Total Inspections by Neighborhood over Time

Borough	Total Inspections
<input checked="" type="checkbox"/> Bronx	6694
2015	2
2016	42
2017	316
2018	554
2019	2533
2020	706
2021	659
2022	1882
<input checked="" type="checkbox"/> Brooklyn	18061
2015	2
2016	125
2017	526
2018	1031
2019	6641
2020	1918
2021	2277
2022	5541
<input checked="" type="checkbox"/> Manhattan	26664
2013	1
2014	2
2015	9
2016	290
2017	1247
2018	2172
2019	9636
2020	2941
2021	2405
2022	7961
<input checked="" type="checkbox"/> Queens	16749
2015	3
Total	70678



Inspection Date

1/1/1900



9/24/2022



Filter: Grade



☒ Select all

☒ A

☒ B

☒ C

☒ N

☒ P

☒ Z

Filter: Neighborhood



☒ Select all

☒ Bronx

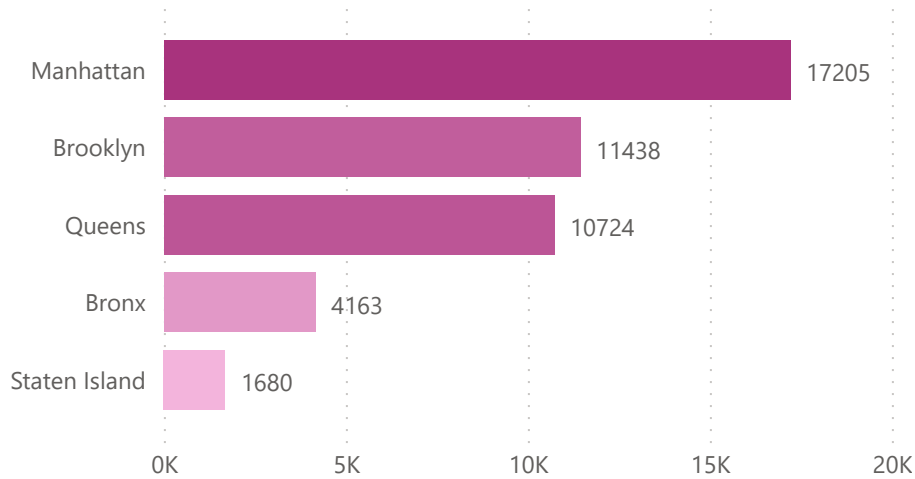
☒ Brooklyn

☒ Manhattan

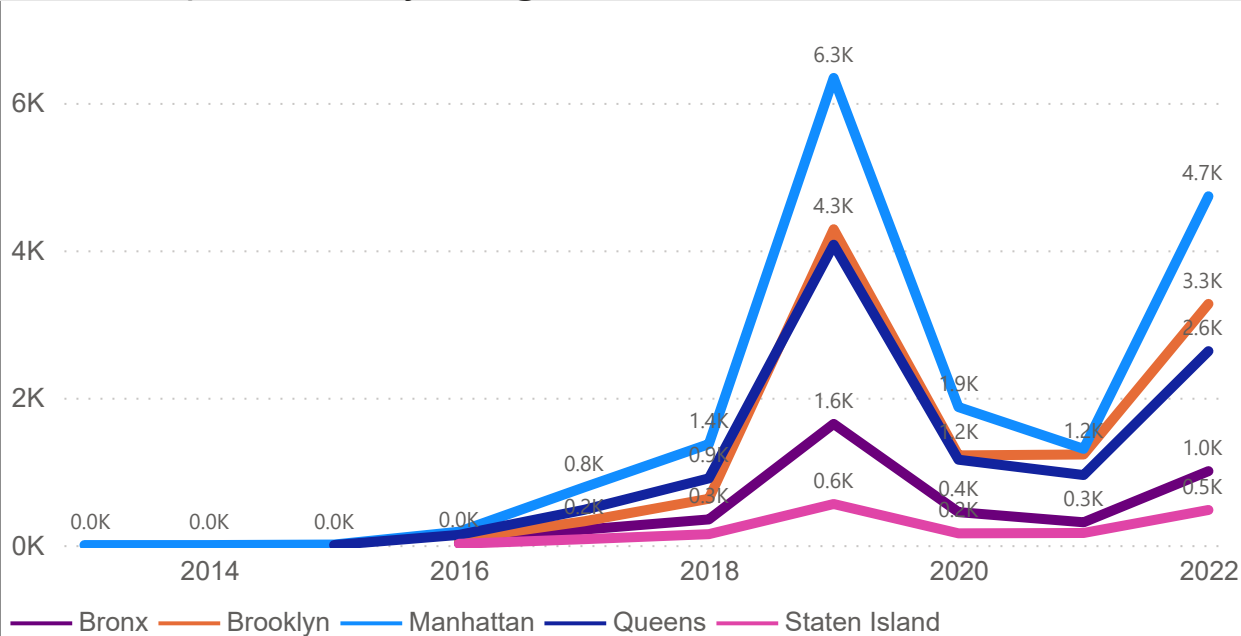
☒ Queens

☒ Staten Island

Grade Distributions by Neighborhood



Total Inspections by Neighborhood over Grade Date



Grade Distributions by Neighborhood

Borough	Total Grading
Manhattan	17205
A	14728
B	970
N	609
Z	395
C	332
P	175
Brooklyn	11438
A	9589
B	725
N	398
Z	343
C	223
P	160
Queens	10724
A	9046
B	669
N	387
C	269
Z	235
P	123
Bronx	4163
A	3392
B	353
N	175
Z	104
C	101
P	40
Staten Island	1680
A	1450
R	93
Total	45210



Inspection Date ▼

1/1/1900



9/24/2022



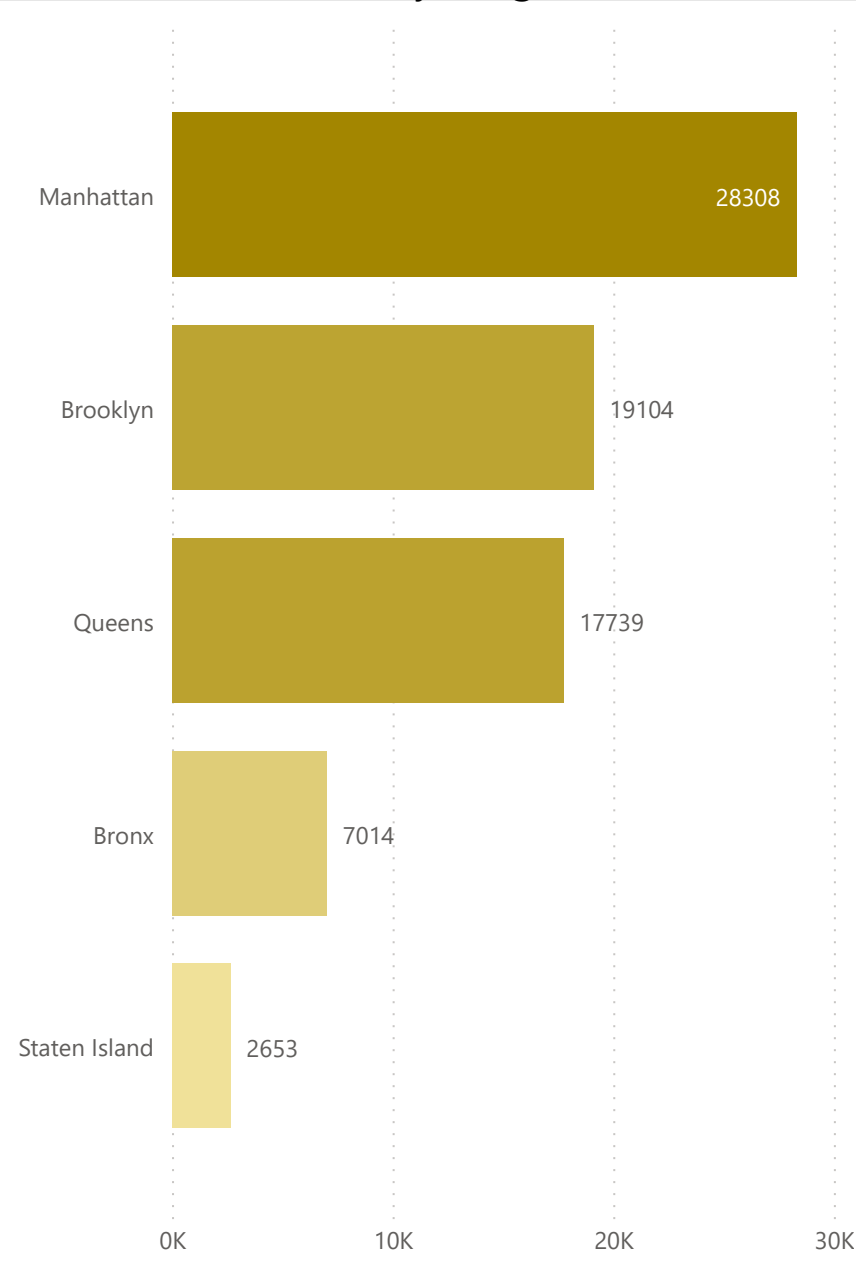
Filter: Action ▼

- ☒ Select all
- ☒ Establishment Closed by DOHMH. Violations were...
- ☒ Establishment re-closed by DOHMH.
- ☒ Establishment re-opened by DOHMH.
- ☒ No violations were recorded at the time of this ins...
- ☒ Violations were cited in the following area(s).

Filter: Neighborhood ▼

- ☒ Select all
- ☒ Bronx
- ☒ Brooklyn
- ☒ Manhattan
- ☒ Queens
- ☒ Staten Island

Action Distributions by Neighborhood



Action Distributions by Neighborhood

Borough	Total Inspections
⊕ Manhattan	28308
⊕ Brooklyn	19104
⊕ Queens	17739
⊕ Bronx	7014
⊕ Staten Island	2653
Total	74818



Inspection Date

1/1/1900



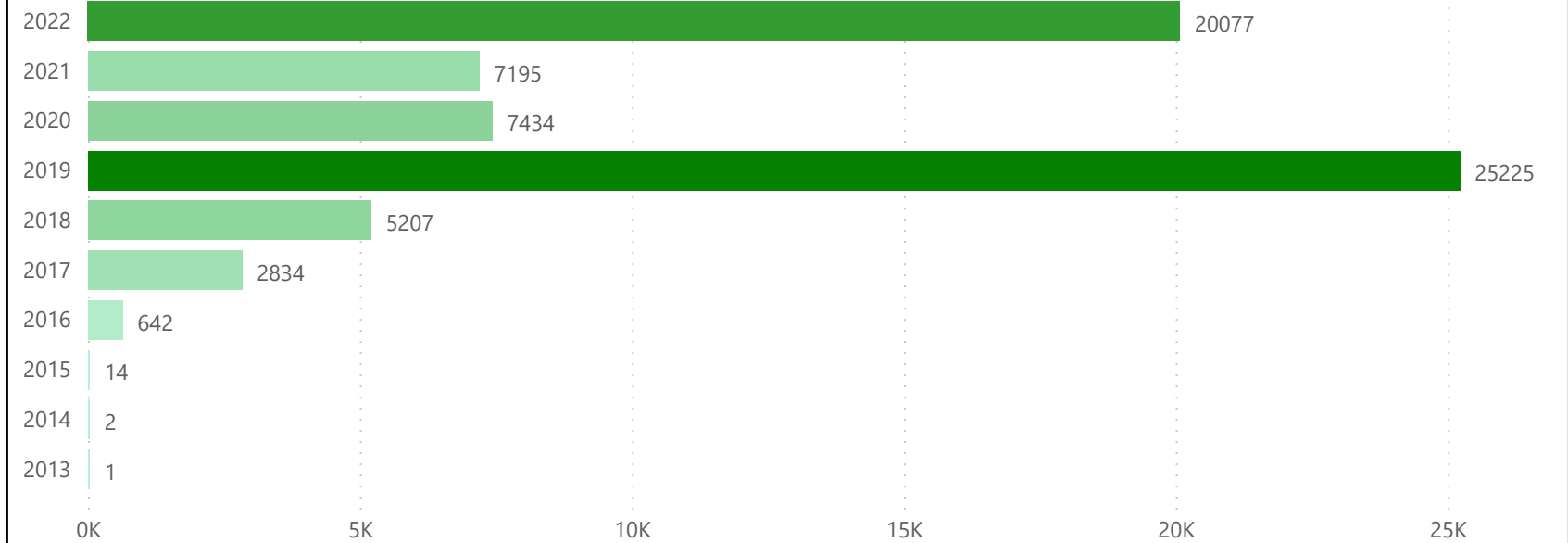
9/24/2022



Filter: Inspection Type

- ☐ Select all
- ☐ Administrative Miscellaneous / Compliance Inspection
- ☐ Administrative Miscellaneous / Initial Inspection
- ☐ Administrative Miscellaneous / Re-inspection
- ☐ Administrative Miscellaneous / Reopening Inspection
- ☐ Administrative Miscellaneous / Second Compliance Inspection
- ☐ Calorie Posting / Initial Inspection
- ☐ Calorie Posting / Re-inspection
- ☐ Cycle Inspection / Compliance Inspection
- ☐ Cycle Inspection / Initial Inspection
- ☐ Cycle Inspection / Re-inspection
- ☐ Cycle Inspection / Reopening Inspection
- ☐ Cycle Inspection / Second Compliance Inspection
- ☐ Inter-Agency Task Force / Initial Inspection
- ☐ Inter-Agency Task Force / Re-inspection
- ☐ Pre-permit (Non-operational) / Compliance Inspection
- ☐ Pre-permit (Non-operational) / Initial Inspection
- ☐ Pre-permit (Non-operational) / Re-inspection
- ☐ Pre-permit (Non-operational) / Second Compliance Inspection
- ☐ Pre-permit (Operational) / Compliance Inspection

Inspection Type Distribution over Inspection Year



Inspection Type Distribution by Geography

