

Note app using Node.js and Vue.js

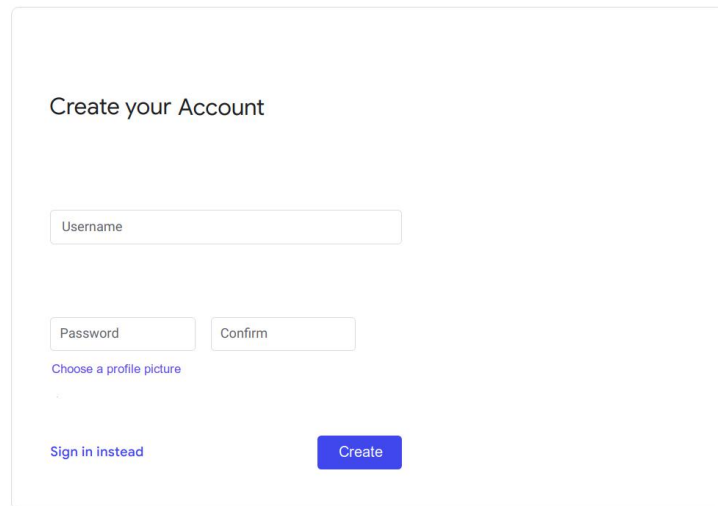
Introduction:

This is a practice assignment to create a web app named 'Notes', which is to be implemented by both Sumaiya Azad and Mir Mahathir Mohammad. The task specified for both of them are written below.

Person	Task	Framework
Sumaiya Azad	Design the server, storage and back-end of the notes app	Node.js
Mir Mahathir Mohammad	Design the GUI and front-end of the application	Vue.js

Features:

- This is a web application where users can write notes.
- A person must create an account in order to begin. This is also the start page of the app.



Create your Account

Username

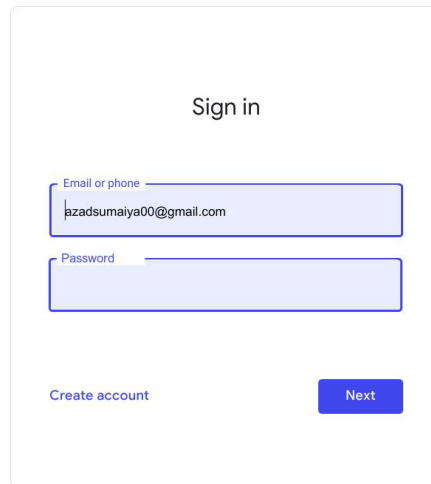
Password Confirm

[Choose a profile picture](#)

[Sign in instead](#) [Create](#)

Image 1 Sign up page

- The user must upload a profile picture to complete the sign up process.
- A user must sign in to use the app.



Sign in

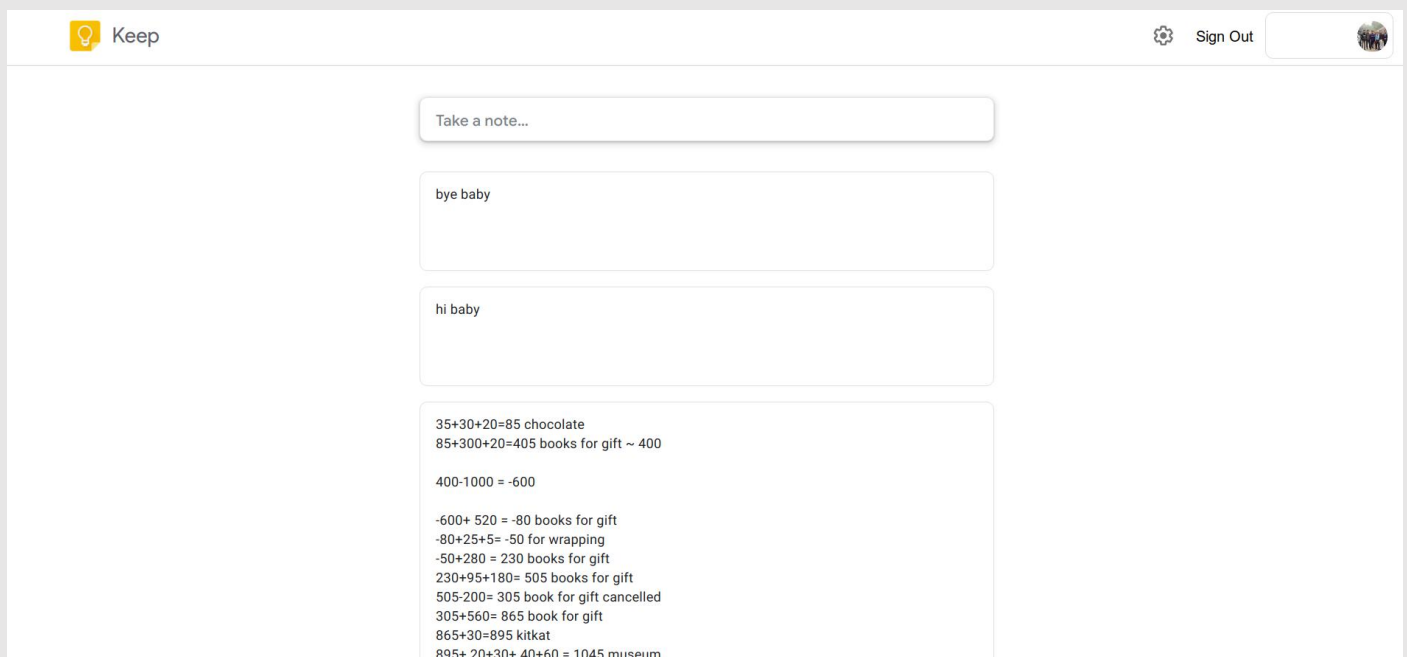
Email or phone
azadsumaiya00@gmail.com

Password

Create account Next

Image 2 Sign In page

- After successful sign in, the user will be directed to the home page shown below.



Keep Sign Out

Take a note...

bye baby

hi baby

35+30+20=85 chocolate
85+300+20=405 books for gift ~ 400
400-1000 = -600
-600+ 520 = -80 books for gift
-80+25+5= -50 for wrapping
-50+280 = 230 books for gift
230+95+180= 505 books for gift
505-200= 305 book for gift cancelled
305+560= 865 book for gift
865+30=895 kitkat
895+ 20+30+ 40+60 = 1045 museum

Image 3 Home page

-When the user clicks on 'Take a note...' box or any of the previously written notes- he/she will be redirected to the page shown below

35+30+20=85 chocolate
85+300+20=405 books for gift ~ 400

400-1000 = -600

-600+ 520 = -80 books for gift
-80+25+5= -50 for wrapping
-50+280 = 230 books for gift
230+95+180= 505 books for gift
505-200= 305 book for gift cancelled
305+560= 865 book for gift
865+30=895 kitkat
895+ 20+30+ 40+60 = 1045 museum
1045+15+50= 1110
1110+160+160+174= 1604
1604+190+15+60= 1869
1869+20+40=1929

1929-2000= -71

-71+15+850+80 = 874 blood test

Delete Cancel Save

Image 4 Edit page

In case of creating a note, the text field will appear blank, but in case of editing an existing note, the field will contain the previously written note.

- The user can cancel the editing, delete the note or save the note.

-The user will be able to update his/ her password/ profile picture from the settings menu.

Settings

Type old password

Password

Type new password

Password Confirm

[Choose a profile picture](#)

Delete Cancel Save

-The user will also be able to delete his/ her account permanently.

The whole frontend must be built using Vue.js. And the whole back-end and storage of the notes should be implemented using node.js.

Deadline:

The deadline will be fixed by project manager baby pakhi Bhootuu pudding Taaha. But she will be advised to follow every bit of the advises her hubby tells her regarding the project. And Taaha is requested to kiss her hubby as much as her hubby wants.