

CREDIT CARD TRANSACTION REPORT

Week_Start_Date

All

Q1

Q2

Q3

Q4

Revenue

57M

Amount

45.5M

count

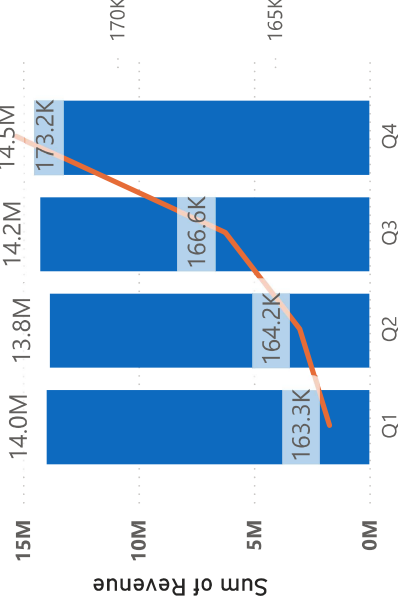
667.2K

Total interest

8.0M

QTR Revenue and total trans count

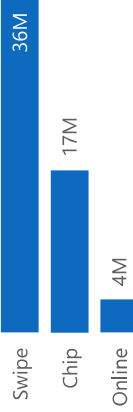
Sum of Revenue Sum of Total_Trans_Vol



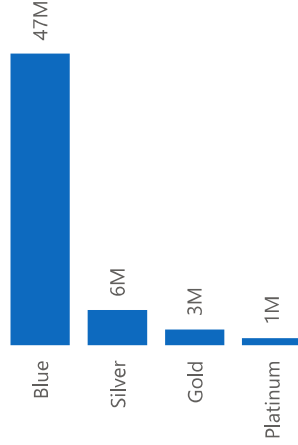
Gold Silver Blue Platinum

Low Med high

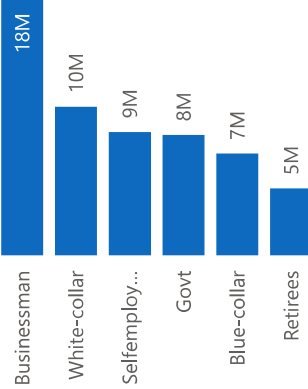
Revenue by Expenditure Type



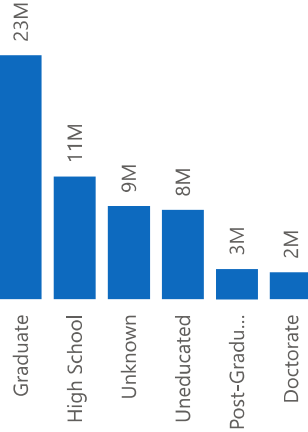
Revenue by Expenditure Type



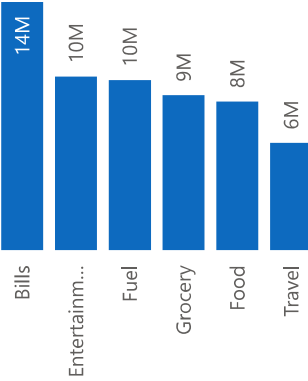
Revenue by Expenditure Type



Revenue by Expenditure Type



Revenue by Expenditure Type



Card_Category Sum of Revenue Sum of Total_Trans_Amt Sum of Interest_Earned

Blue	47188612	37840749	66,14,172.62
Silver	5659109	4647596	8,21,922.98
Gold	2533682	2091362	3,84,755.16
Platinum	1135608	953314	1,61,629.05
Total	56517011	45533021	79,82,479.81