

FILTER PANEL

Outlet Location Type

All

Outlet Size

All

Item Type

All

1.20M

TOTAL SALES

141

AVG SALES

8523

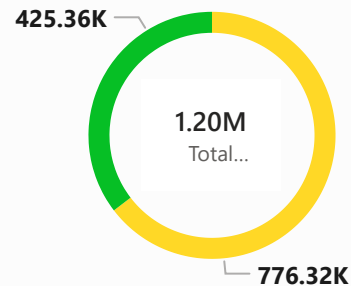
NO OF ITEMS

3.9

AVG RATING

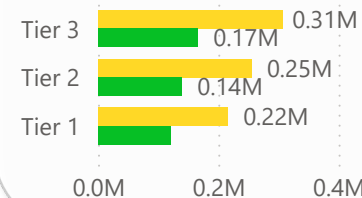
FAT CONTENT

Low Fat Regular

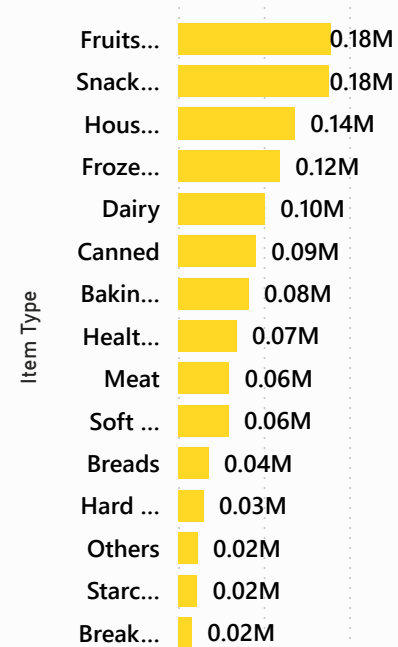


FAT BY OUTLET

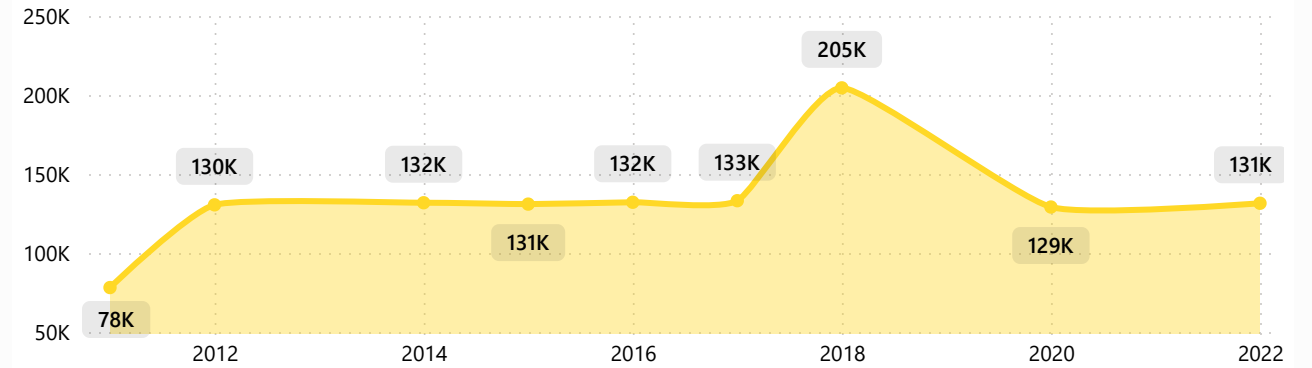
Low Fat Regular



ITEM TYPE

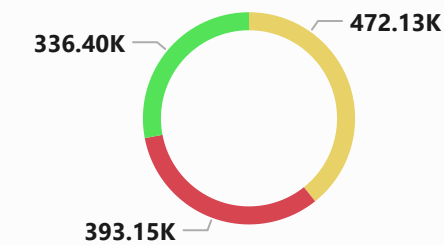


OUTLET ESTABLISHMENT

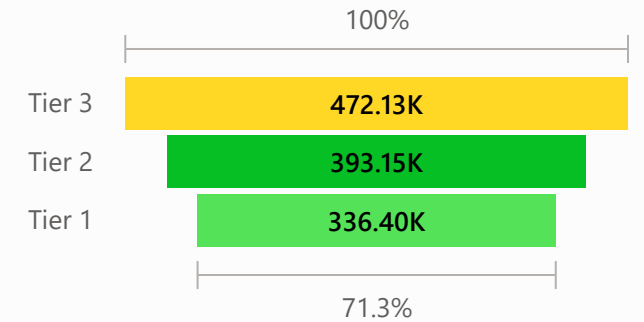


OUTLATE SIZE

Tier 3 Tier 2 Tier 1



OUTLATE LOCATION



OUTLATE TYPE

Outlet Type	Total Sales	No of Items	Avg Sales	Avg Rating	Sum of Item Visibility
Grocery Store	151939.15	1083	140	4	113.57
Supermarket Type1	787549.89	5577	141	4	338.65
Supermarket Type2	131477.78	928	142	4	56.62
Supermarket Type3	130714.67	935	140	4	54.80