

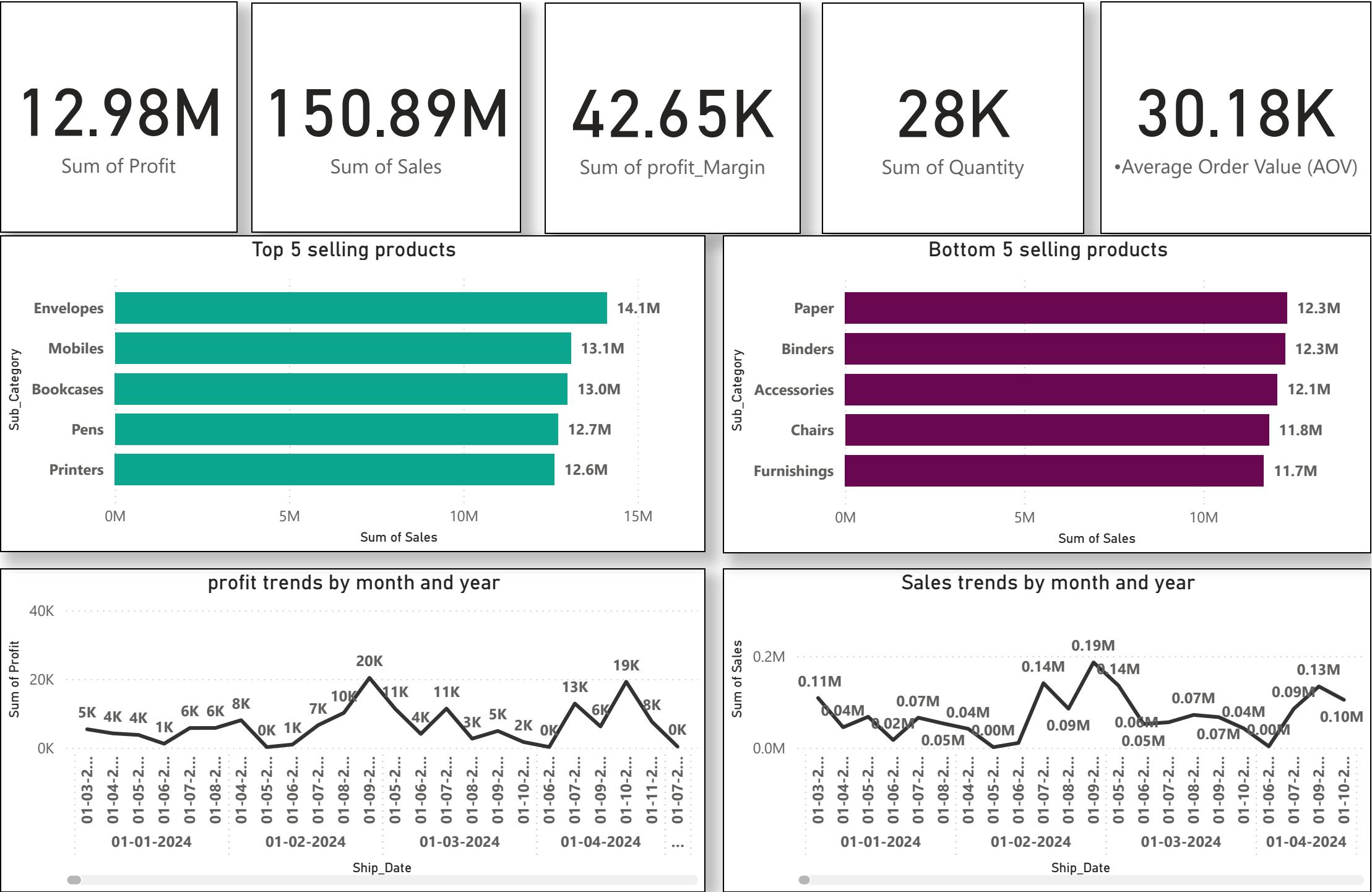
Overview

Customer Page

Product Page

Regional Page

Time Analysis Page



Customer Page

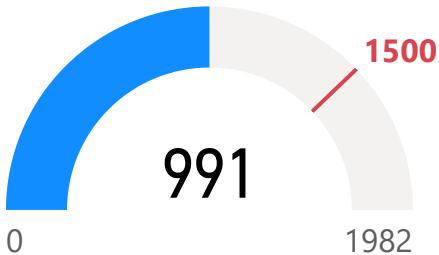
Overview

Product Page

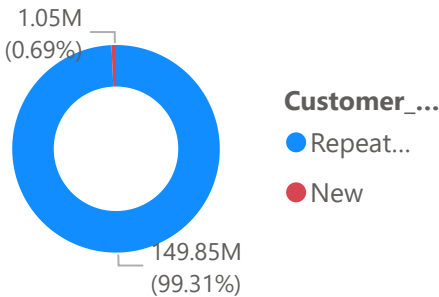
Regional Page

Time Analysis Page

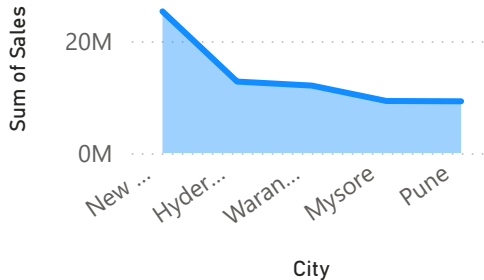
Total_Customers



Sum of Sales by Customer_Type



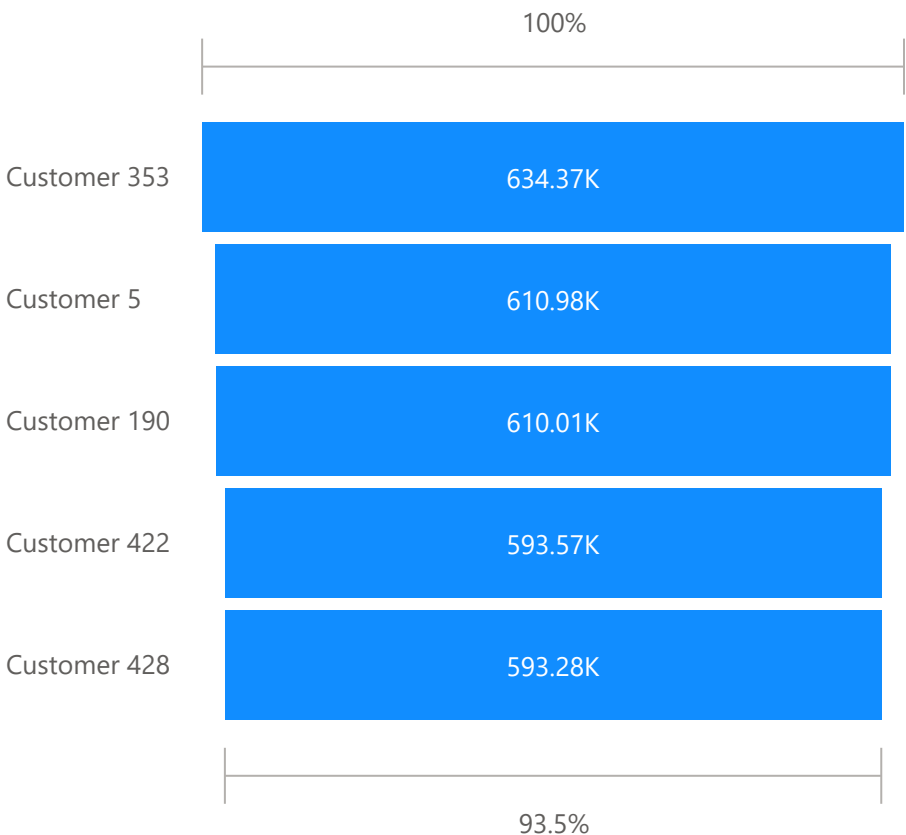
Top 5 City



City

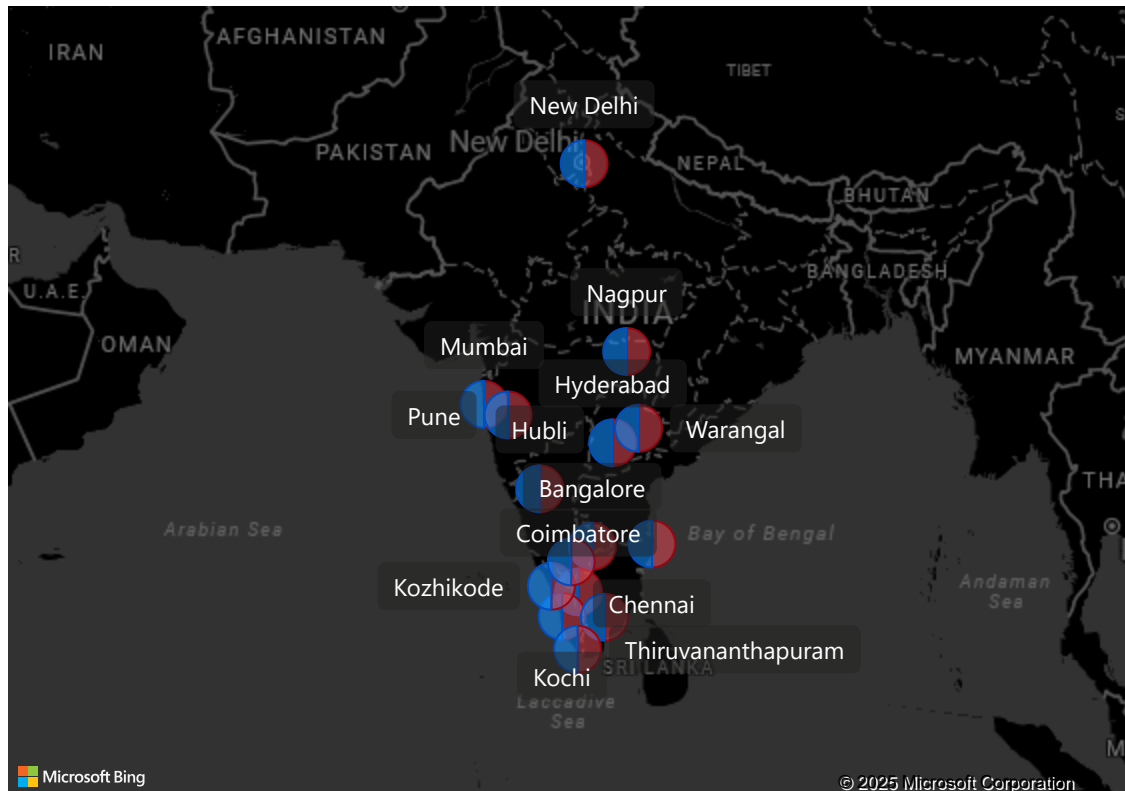
- ☐ Bangalore
- ☐ Chennai
- ☐ Coimbatore
- ☐ Hubli
- ☐ Hyderabad
- ☐ Kochi

Top 5 Customers



City and Customer Type wise sales

City and Customer_Type wise sales



Product Report

Overview



Customer Page



Regional Page

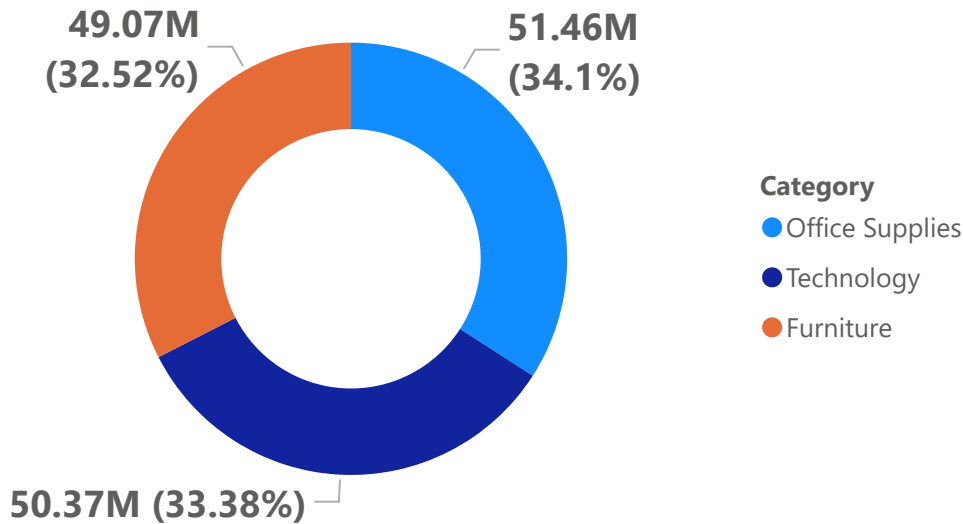


Time Analysis Page

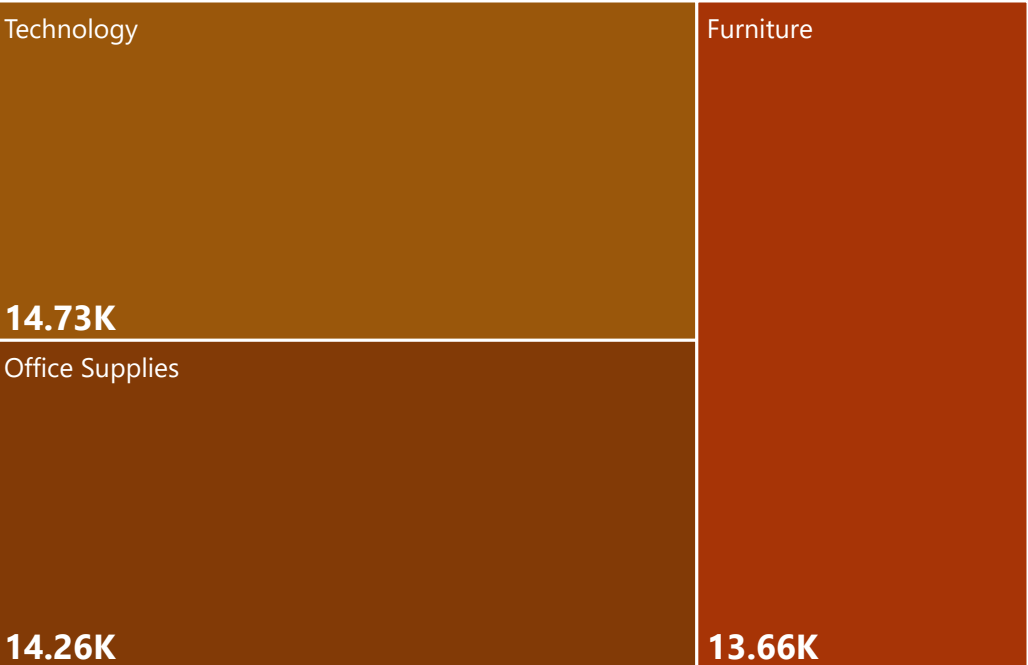


Category	Sub_Category	Product_Name	Sum of Sales	Sum of Profit
Furniture	Bookcases	Bookcases Model 1	2,44,097.79	14,966.12
Furniture	Bookcases	Bookcases Model 10	3,86,012.69	31,953.65
Furniture	Bookcases	Bookcases Model 11	3,63,850.53	34,476.80
Furniture	Bookcases	Bookcases Model 12	1,78,566.60	17,178.95
Furniture	Bookcases	Bookcases Model 13	1,78,635.64	22,074.01
Furniture	Bookcases	Bookcases Model 14	3,01,805.09	26,951.21
Furniture	Bookcases	Bookcases Model 15	1,18,748.44	10,138.94
Furniture	Bookcases	Bookcases Model 16	3,08,904.25	33,821.64
Furniture	Bookcases	Bookcases Model 17	2,05,572.95	14,113.84
Furniture	Bookcases	Bookcases Model 18	4,36,281.69	32,715.73
Furniture	Bookcases	Bookcases Model 19	23,780.91	1,101.25
Furniture	Bookcases	Bookcases Model 2	2,06,648.37	19,185.93
Furniture	Bookcases	Bookcases Model 20	2,95,515.67	21,580.13
Total			15,08,94,850.15	1,29,83,837.08

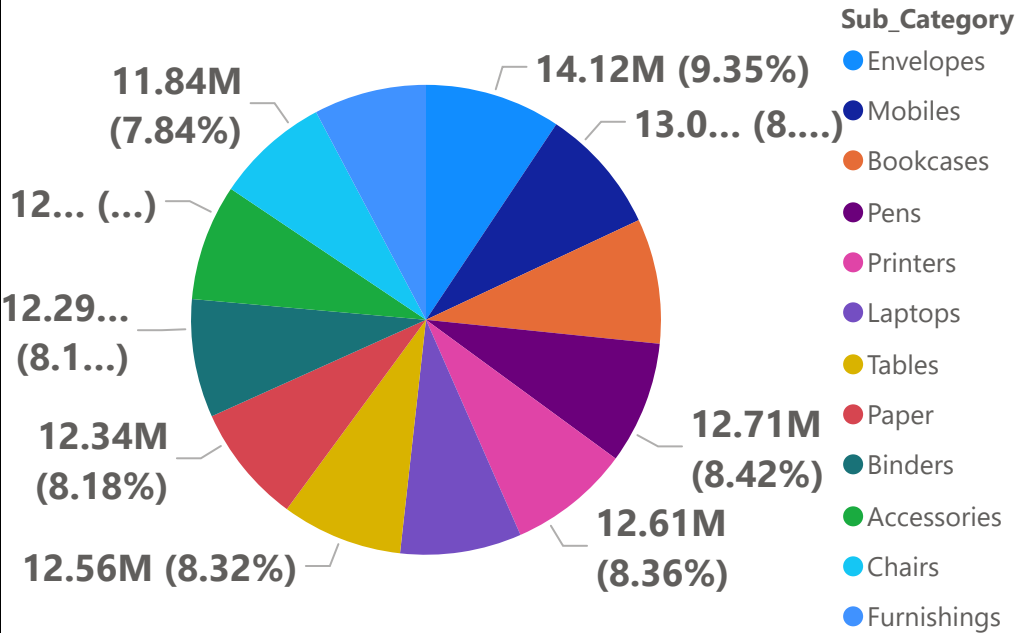
Sum of Sales by Category



profit margin heatmap



Sum of Sales by Sub_Category



Regional Report

Overview



Customer Page



Product Page



Time Analysis Page



Sales by city

100%

New Delhi

25.29M

Hyderabad

12.75M

Warangal

12.04M

Mysore

9.29M

Pune

9.23M

Chennai

9.21M

Mumbai

8.70M

Kozhikode

8.57M

Bangalore

8.50M

Madurai

8.48M

Hubli

8.09M

Coimbatore

7.94M

Kochi

7.70M

Thiruvananthapuram

7.59M

Nagpur

7.53M

29.8%

Profit by city

100%

New Delhi

2.15M

Hyderabad

1.11M

Warangal

0.99M

Mysore

0.89M

Pune

0.79M

Chennai

0.78M

Madurai

0.77M

Kozhikode

0.77M

Kochi

0.73M

Mumbai

0.73M

Bangalore

0.73M

Hubli

0.68M

Coimbatore

0.64M

Nagpur

0.63M

Thiruvananthapuram

0.59M

27.4%

Time Analysis

Overview

Customer Page

Product Page

Regional Page

