



BUSINESS OWNER FINANCIAL DATA ANALYTICS

Manufacturing

Retail

Services

Technology

Janu...

Avg. Conversion Rate

46%

Febr...

March

Total Net Profit

₹ 34M

April

May

Total Cashflow

₹ 35M

June

July

Total Expense

₹ 71M

Aug...

Sept...

Total Revenue

₹ 105M

Octo...

Nov...

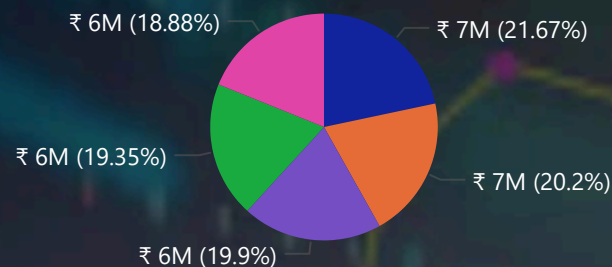
Dece...

Total Cash Flow (₹) by Business Owner



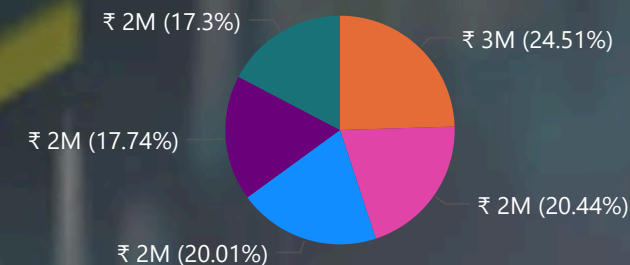
Top 5 business owners by revenue

Owner 9 Owner 12 Owner 14 Owner 4 Owner 7



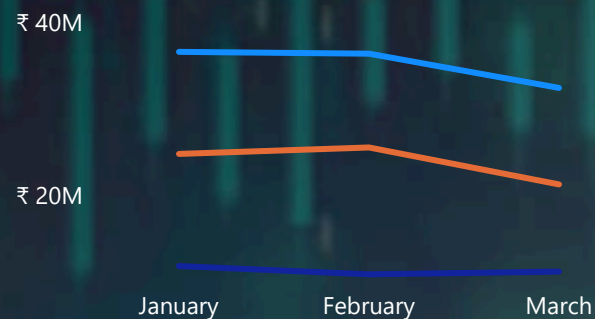
Top 5 Business Owners by net profit

Owner 12 Owner 7 Owner 18 Owner 6 Owner 3



Revenue vs Expense vs Netprofit

Sum of Revenue (₹) Sum of profit Sum of Expense



Total Conversions by Business Owner

