



SUPERSTORE DASHBOARD

State

- ☐ Alabama
- ☐ Arizona
- ☐ Arkansas
- ☐ California
- ☒ Colorado
- ☐ Connecticut
- ☐ Delaware
- ☐ District of Columb...
- ☐ Florida
- ☐ Georgia
- ☐ Idaho
- ☐ Illinois
- ☐ Indiana
- ☐ Iowa
- ☐ Kansas
- ☐ Kentucky
- ☐ Louisiana
- ☐ Maine
- ☐ Maryland
- ☐ Massachusetts
- ☐ Michigan
- ☒ Minnesota
- ☐ Mississippi
- ☐ Missouri
- ☒ Montana
- ☐ Nebraska

Sub-Category	Central	East	South	West	Total
Accessories	33,956.08	45,033.37	27,276.75	61,114.12	167,380
Appliances	23,582.03	34,188.47	19,525.33	30,236.34	107,532
Art	5,765.34	7,485.76	4,655.62	9,212.07	27,118
Binders	56,923.28	53,498.00	37,030.34	55,961.11	203,412
Bookcases	24,157.18	43,819.33	10,899.36	36,004.12	114,880
Chairs	85,230.65	96,260.68	45,176.45	101,781.33	328,449
Copiers	37,259.57	53,219.46	9,299.76	49,749.24	149,528
Envelopes	4,636.87	4,375.87	3,345.56	4,118.10	16,476
Fasteners	778.03	819.72	503.32	923.22	3,024
Furnishings	15,254.37	29,071.38	17,306.68	30,072.73	91,705
Labels	2,451.47	2,602.93	2,353.18	5,078.73	12,486
Machines	26,797.38	66,106.17	53,890.96	42,444.12	189,238
Paper	17,491.90	20,172.60	14,150.98	26,663.72	78,479
Phones	72,403.28	100,614.98	58,304.44	98,684.35	330,007
Total	501,239.89	678,781.24	391,721.91	725,457.82	2,297,200

2.30M

Sum of Sales

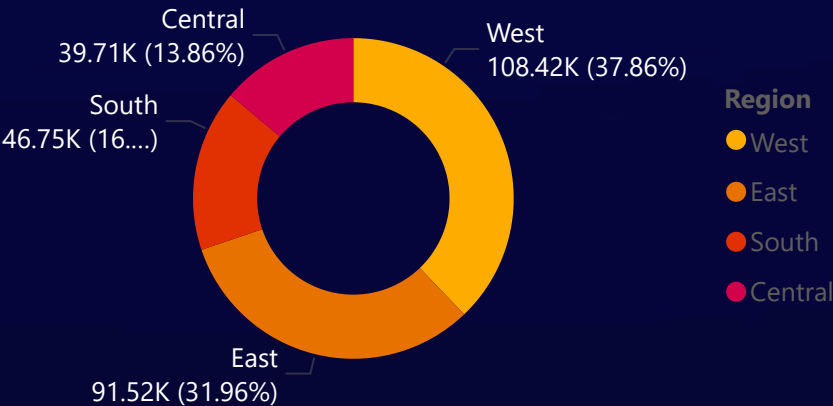
286.40K

Sum of Profit

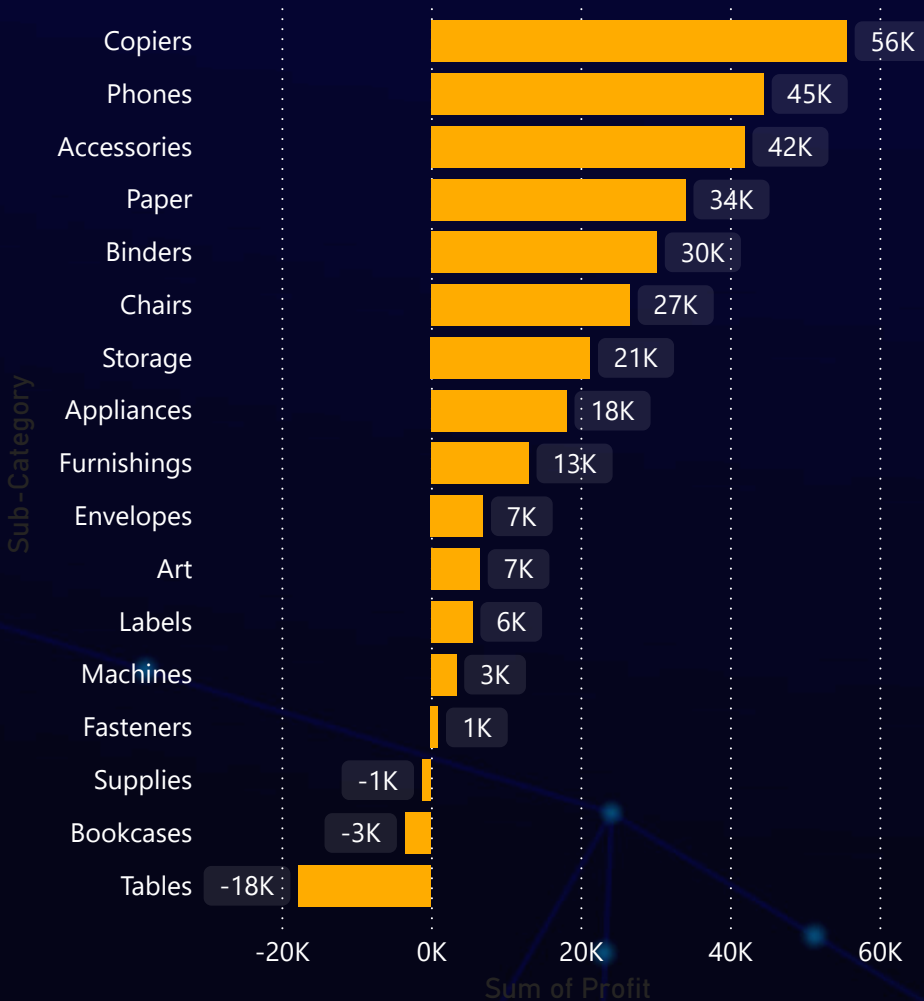
38K

Sum of Quantity

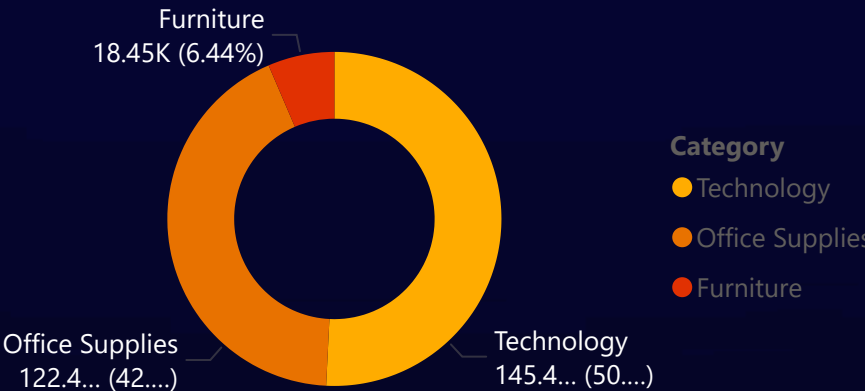
Sum of Profit by Region



Sum of Profit by Sub-Category



Sum of Profit by Category



Sum of Profit by Segment

