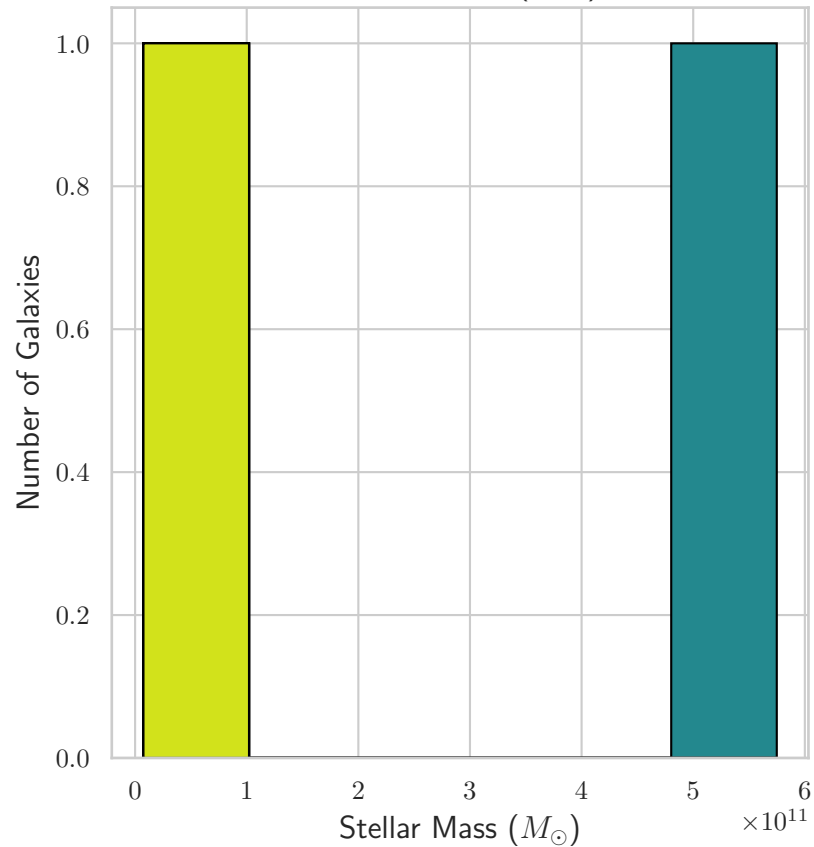
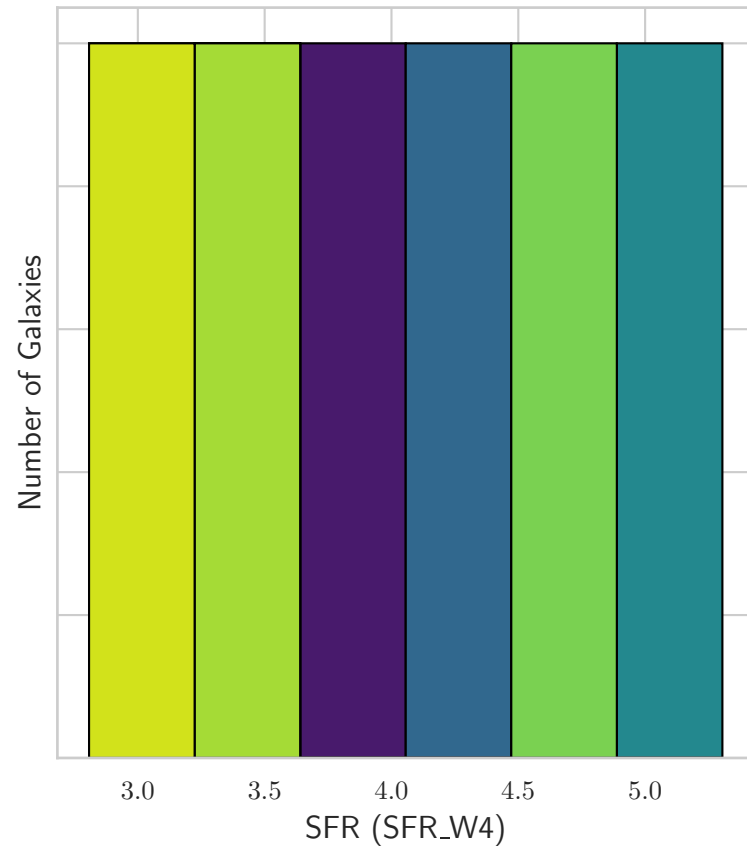
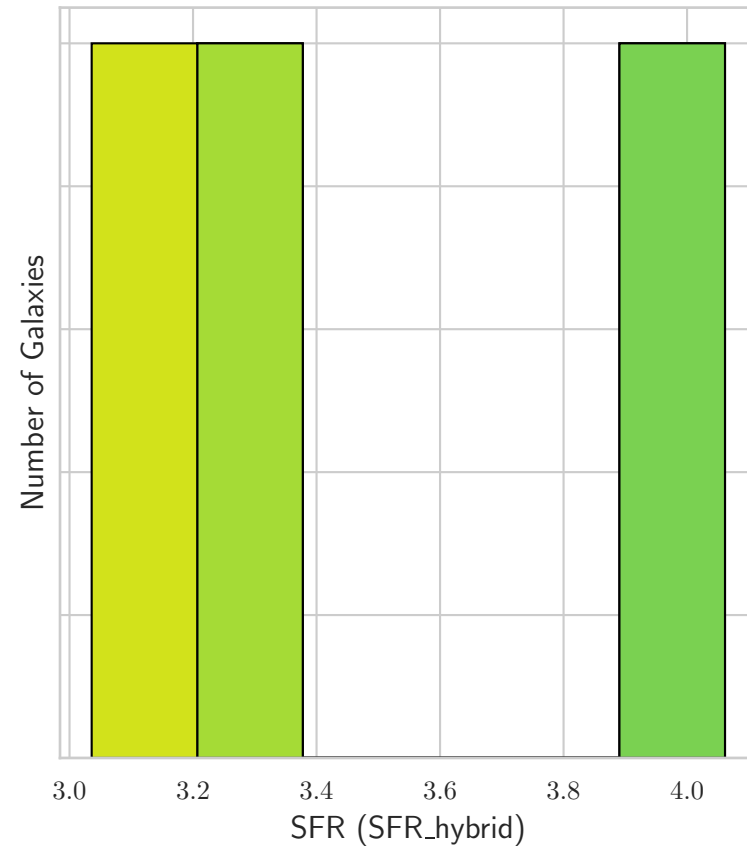


Stellar Mass ( $M_{\odot}$ )

SFR\_W4 Distribution



SFR\_hybrid Distribution



Galaxy Names

- SDSS J142629.46+334930.8
- WISEA J142633.23+335512.5
- GALEXMSC J142637.23+335234.9
- WISEA J142635.62+335159.7
- WISEA J142636.96+335239.2
- WISEA J142640.12+335056.9
- 2MASS J14263400+3351302
- WISEA J142636.14+335122.7
- SDSS J142641.59+335047.1
- WISEA J142621.72+335811.9
- SDSS J142646.58+334953.4
- SDSS J142648.52+334548.6
- WISEA J142625.16+340930.1
- WISEA J142649.24+334823.3
- WISEA J142646.89+334704.7
- DESI J216.7126+33.7307