

Credit Card Transaction Report

55M

Revenue

8M

Interest

45M

Amount

656K

Count

Card Category	Sum of Revenue	Sum of Total Trans Amt	Sum of Interest Earned
Blue	4,61,39,397.74	36957875	64,95,887.74
Silver	55,86,332.28	4586746	8,12,081.28
Gold	24,54,072.16	2024078	3,73,784.16
Platinum	11,35,608.05	953314	1,61,629.05
Total	5,53,15,410.23	44522013	78,43,382.23

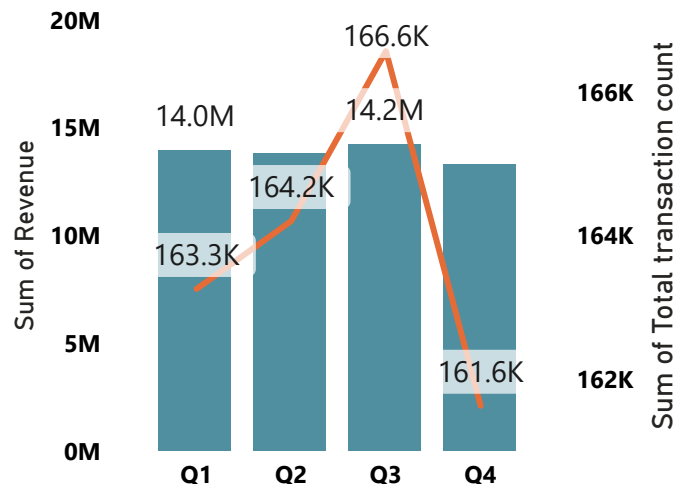


Week Start Date

All

Qtr Revenue and Total Transaction count

Sum of Revenue Sum of Total Trans count



Female

Male

Silver

Blue

Gold

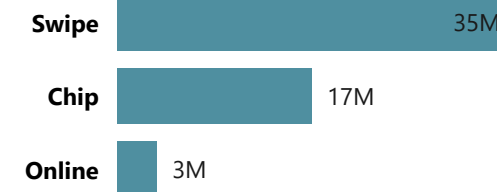
Platinum

Medium

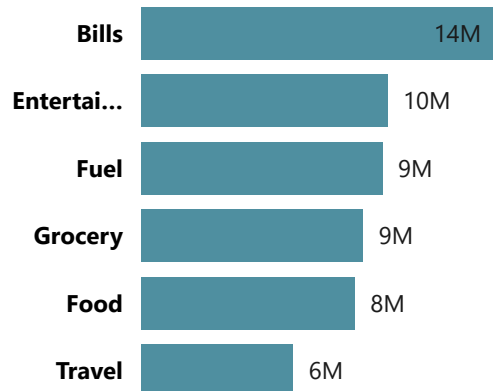
Low

High

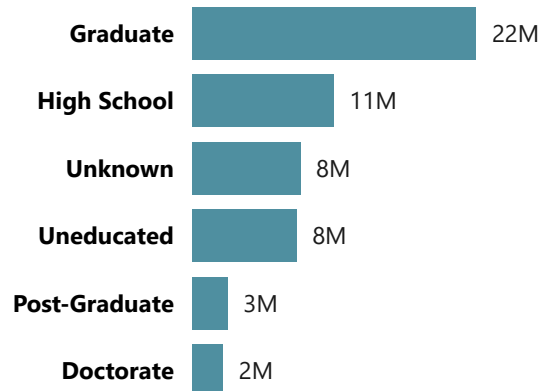
Revenue by Use Chip



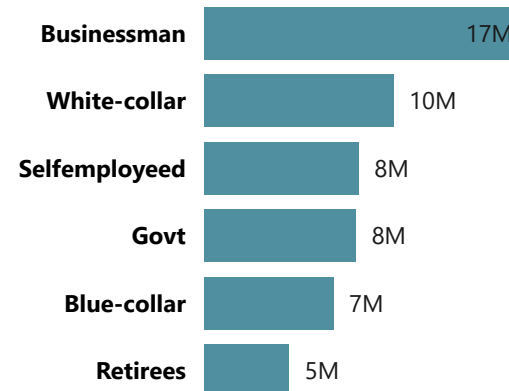
Revenue by Expenditure Type



Revenue by Education



Revenue by Customer Job



Customer Acquisition Cost

