

# Credit Card Transaction Report

Week\_Start\_Date

All

Sum\_Revenue

56.52M

Interest\_Earned

7.98M

Revoloving\_Bal

12M

Trans\_Amt

46M

Trans\_Volume

667K

Count of Client\_Num by Qtr



Count of Client\_Num by Qtr



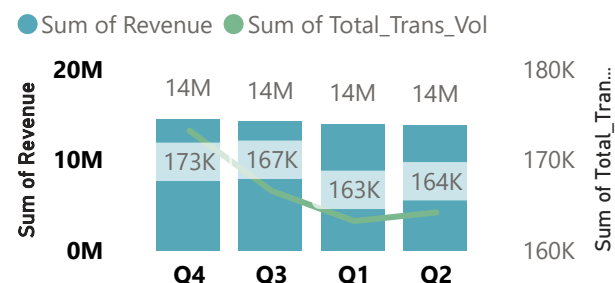
Count of Card\_Category by Gender



Count of Qtr by Gender

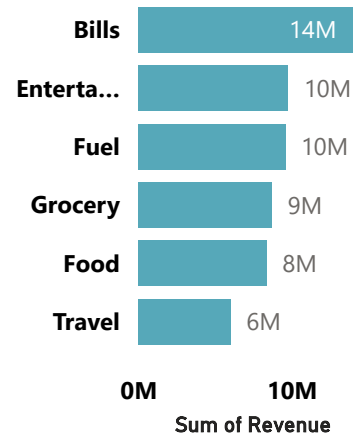


Sum of Revenue and Sum of Total\_Trans\_Vol by Qtr

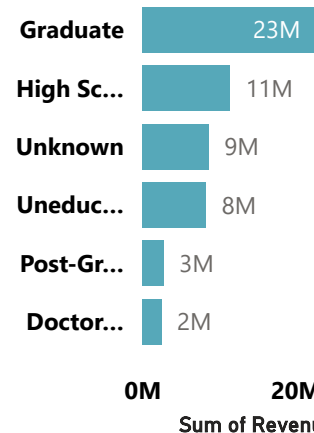


Card_Category	Sum of Revenue	Sum of Total_Trans_Amt	Sum of Interest_Earned
Blue	47,188,611.62	37840749	6,614,172.62
Silver	5,659,108.98	4647596	821,922.98
Gold	2,533,682.16	2091362	384,755.16
Platinum	1,135,608.05	953314	161,629.05
Total	56,517,010.81	45533021	7,982,479.81

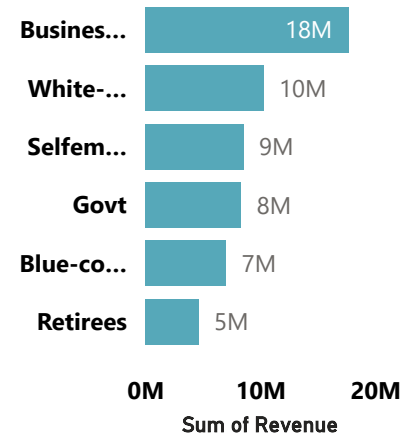
Revenue by Exp Type



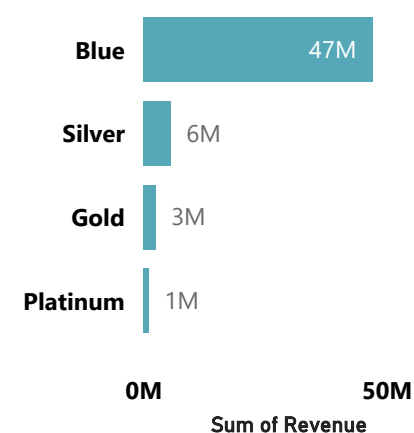
On Basis Of Educdion type



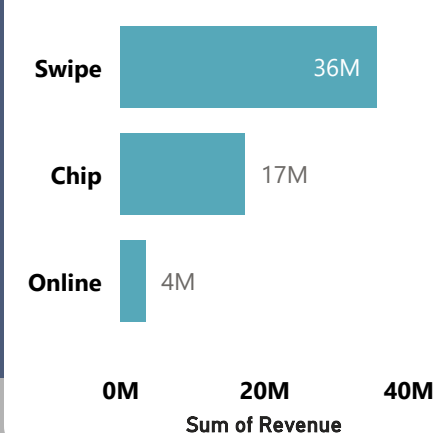
Revenue by Job Basis Type



Revenue card category Type



Revenue by Exp Type



# Credit Card Customer Report

Week\_Start\_Date

All

Q4

Q2

Q3

Q1

Sum\_Revenue

56.52M

Interest\_Earned

7.98M

CSS

3.19

Trans\_Amt

587.60M

M

30.93M

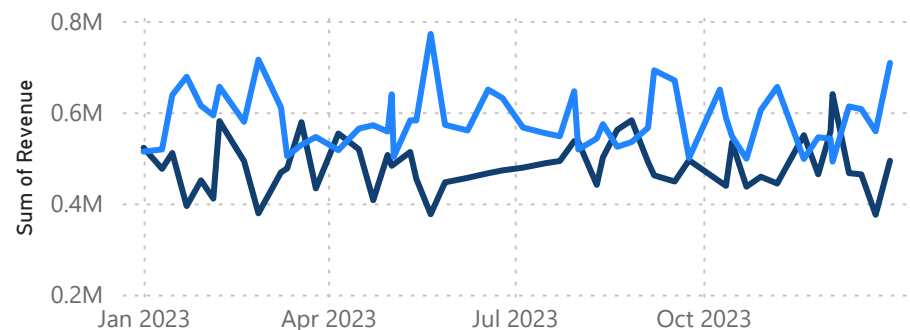
F

25.59M

Swipe

Chip

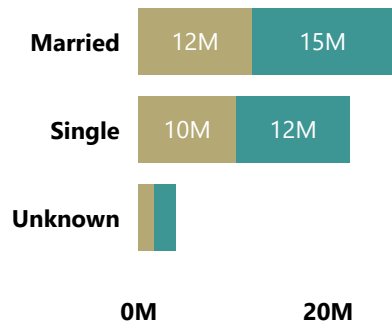
Revenue by Year, Month, Day and Gender



Customer_Job	Sum of Revenue	Sum of Income	Sum of Interest_Earned
Blue-collar	7,040,606.42	73516911	967,751.42
Businessman	17,697,472.01	190350431	2,584,604.01
Govt	8,335,533.84	90834727	1,182,230.84
Retirees	4,617,448.22	49619308	641,692.22
Selfemployeed	8,542,826.40	77659931	1,141,510.40
White-collar	10,283,123.92	105618475	1,464,690.92
Total	56,517,010.81	587599783	7,982,479.81

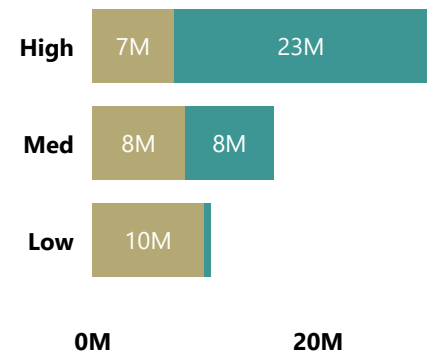
Revenue by Marital Level

Gender ● F ● M



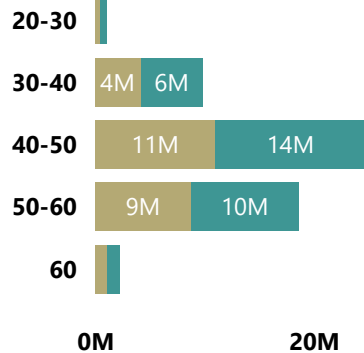
Revenue by income group

Gender ● F ● M



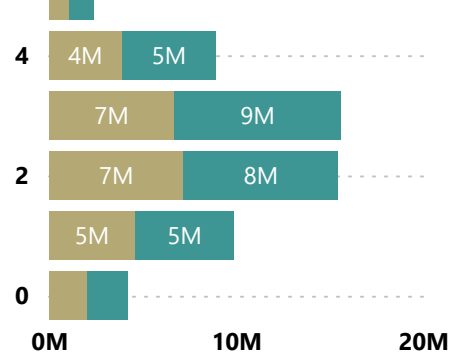
Revenue by Age group

Gender ● F ● M



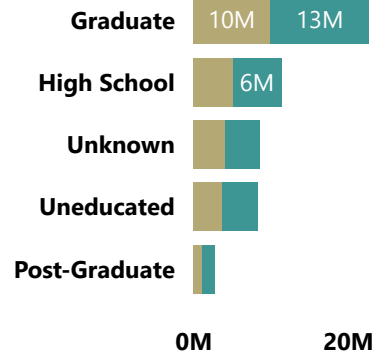
Revenue by Job group

Gender ● F ● M



Revenue by Education Level

Gender ● F ● M



Revenue by Education Level

Gen... ● F ● M

