

HR Analyst Dashboard

Associates
Degree

Bachelor's
Degree

Doctoral Degree

High School

Master's Degree

Overall employees

282

Attrition

44

Attrition rate

15.60%

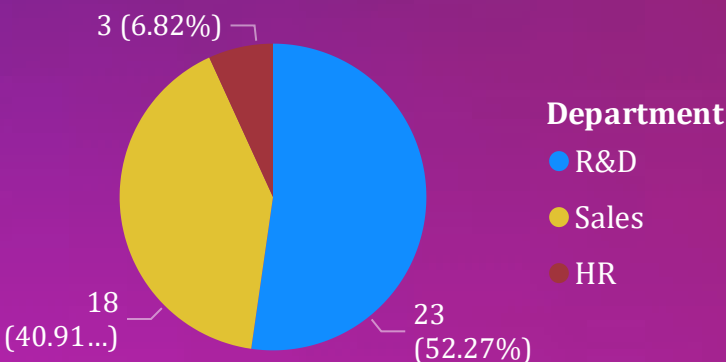
Active employees

238

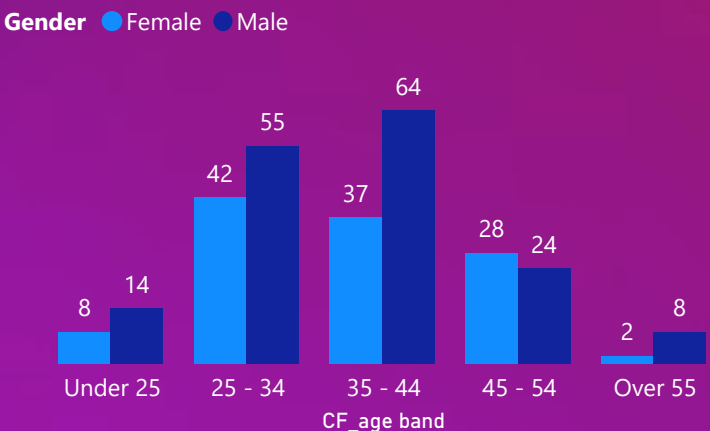
Average age

37

Department wise attrition



No. of Employee by age group



Job Satisfaction Rating

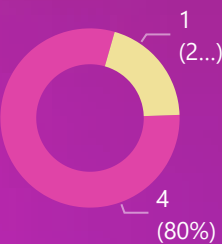
Job Role	1	2	3	4	Total
Healthcare Representative	7	3	5	6	21
Human Resources	2	5	1	4	12
Laboratory Technician	11	12	15	19	57
Manager	2	1	5	11	19
Manufacturing Director	6	6	11	10	33
Research Director	3	3	3	4	13
Research Scientist	10	6	18	12	46
Sales Executive	10	14	18	24	66
Sales Representative	1	4	7	3	15

Education Field wise Attrition

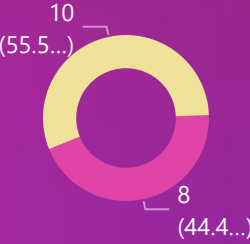


Attrition rate by gender for different age group

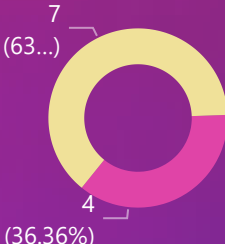
Under 25



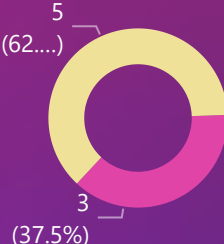
between 25 - 34



between 35 - 44



between 45 - 54



Over 55

