

Home page a kno product show korsa na.



What are you looking for?

NEW CATEGORY ▾


OUR LATEST PRODUCTS

First Product...

500 \$ - 1500\$

First Product...

CHOOSE OPTION



First Product...

New Customer Login/Registration hossa na.



What are you looking for?



NEW CATEGORY ▾

REGISTRATION

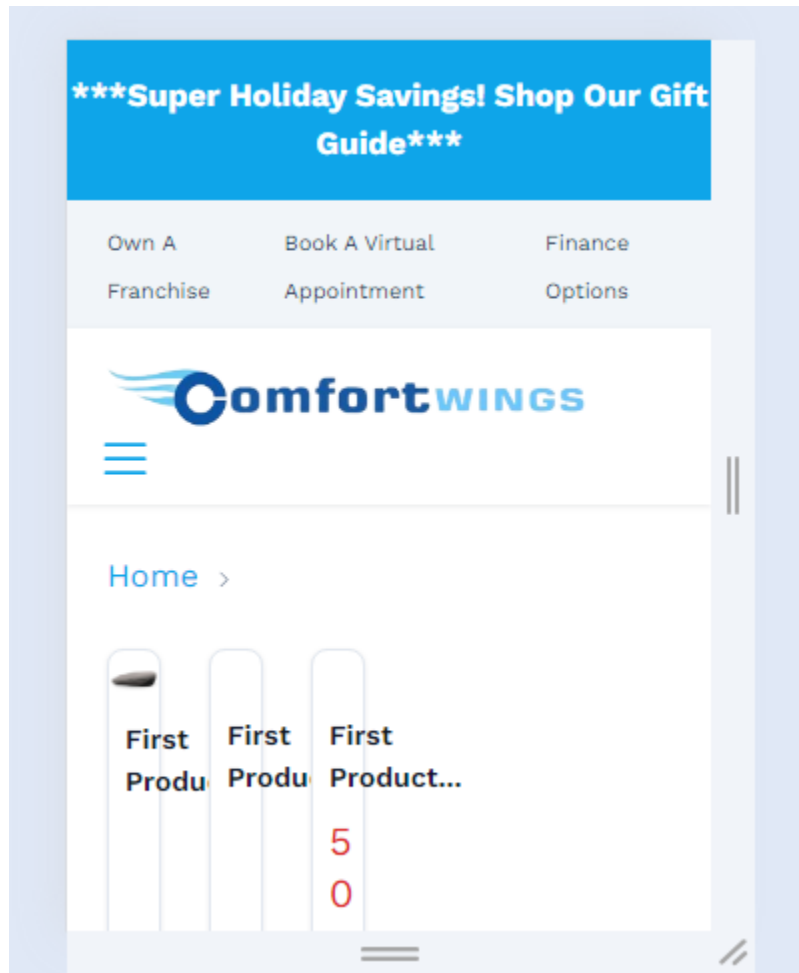
sumona

Eva

sumona@gmail.com

SIGN UP

Responsive kora hoini



1st variant add korar por 2nd variant add korla 1st variant ar data 0 hoia jassa

[Visit Website](#)

Product Variants

Product Images

Variation

Color

Variation Options

blue x green x

Add another option

PREVIEW

Variant	Price	Stock	Sku Id
blue/	0	0	
green/	450	67	8

Manage stock>> Dashboard a product delete korla reload dita hoi.otherwise product delete korar por o show kora.

Manage order ar edit button a click korla kno invoice e asa na.

omfortWINGS

[Visit Website](#)

Dashboard

POS

CUSTOM

Product

Manage Stoke

Order

Manage Order

Customer

Category

Brand

Order Areas

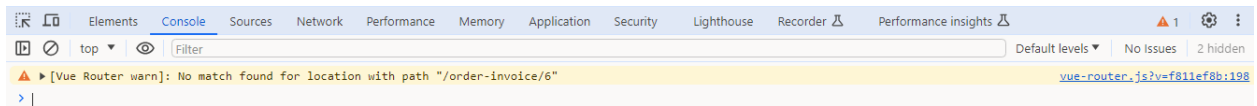
Reviews

localhost:5173/order-invoice/6

Order Details

ID	CUSTOMER	TOTAL	ORDER STATUS	TYPE	PAYMENT STATUS	PAYMENT METHOD	ORDER DATE	ACTIONS
1	Jugol Customer	2000.00 \$	Delivered	customer	Paid	Stripe	2024-03-28	Edit details
2	Jugol Customer	1150.00 \$	Pending	customer	Pending	Stripe	2024-03-28	
3	Jugol Customer	2000.00 \$	Pending	customer	Pending	Stripe	2024-03-28	
4	Jugol Customer	3150.00 \$	Received	customer	Cancelled	Stripe	2024-03-27	
5	Jugol Customer	3150.00 \$	Pending	customer	Pending	Stripe	2024-03-27	
6	Jugol Customer	3150.00 \$	Received	customer	Paid	Stripe	2024-03-27	

Aita asa..



Manage order>> Delete button click korla delete hoina

omfortwings <<

Visit Website

Dashboard

POS

CUSTOM

Product >

Manage Stoke >

Order >

Customer >

Category >

Brand >

Order Areas >

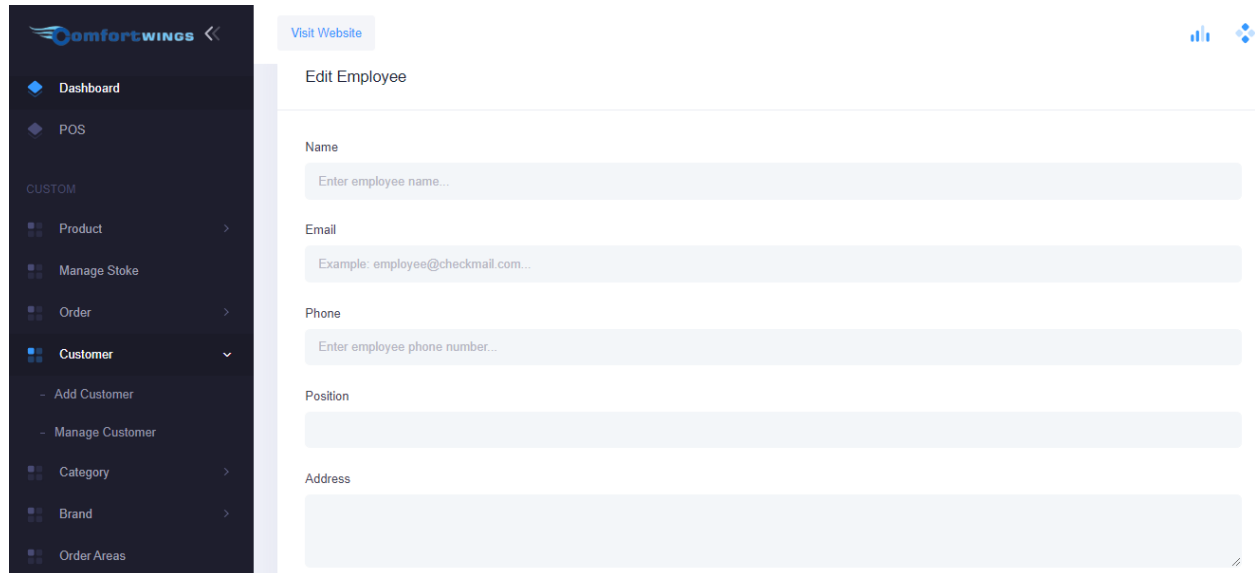
Reviews >

Questions >

Order Details

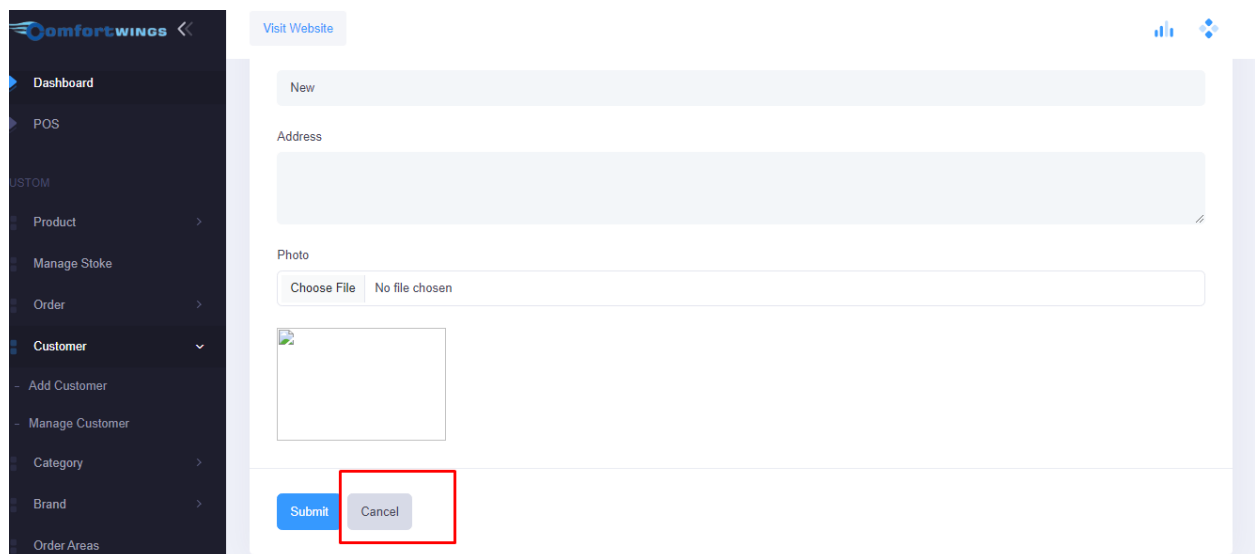
ID	CUSTOMER	TOTAL	ORDER STATUS	TYPE	PAYMENT STATUS	PAYMENT METHOD	ORDER DATE	ACTIONS
1	Jugol Customer	2000.00 \$	Delivered	customer	Paid	Stripe	2024-03-28	<div><div></div><div></div><div></div></div>
2	Jugol Customer	1150.00 \$	Pending	customer	Pending	Stripe	2024-03-28	<div><div></div><div></div><div></div></div>
3	Jugol Customer	2000.00 \$	Pending	customer	Pending	Stripe	2024-03-28	<div><div></div><div></div><div></div></div>
4	Jugol Customer	3150.00 \$	Received	customer	Cancelled	Stripe	2024-03-27	<div><div></div><div></div><div></div></div>
5	Jugol Customer	3150.00 \$	Pending	customer	Pending	Stripe	2024-03-27	<div><div></div><div></div><div></div></div>
6	Jugol Customer	3150.00 \$	Received	customer	Paid	Stripe	2024-03-27	<div><div></div><div></div><div></div></div>

Manage customer>> edit button a click korar por edit page a normaly agar data show kora jaita thaka edit korta hoi.but kno data e show krsa na thla edit korbo kivaba?



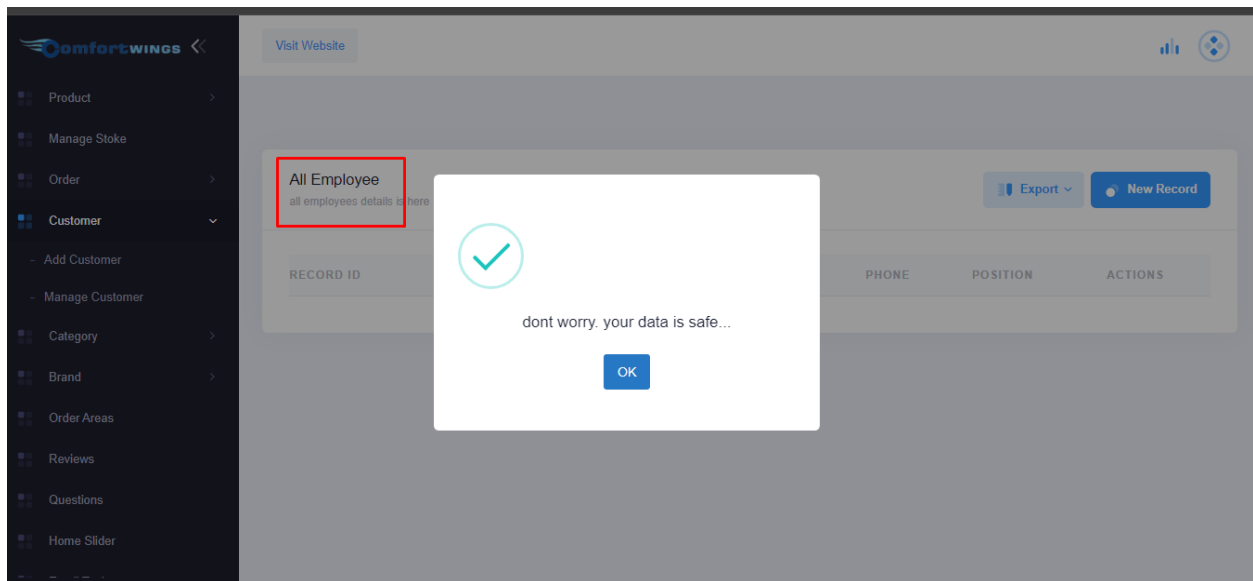
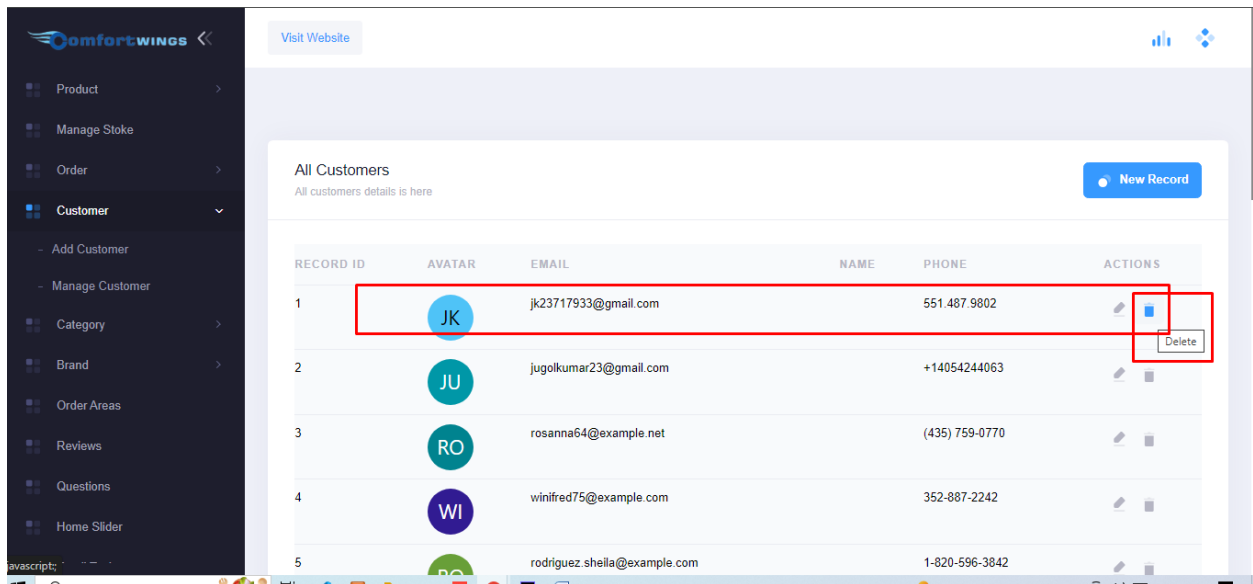
The screenshot shows the 'Edit Employee' form in the ComfortWings dashboard. The left sidebar contains a menu with options like Dashboard, POS, CUSTOM, Product, Manage Stoke, Order, Customer (expanded), Add Customer, Manage Customer, Category, Brand, and Order Areas. The main content area has a 'Visit Website' button and a title 'Edit Employee'. The form fields include Name (placeholder: Enter employee name...), Email (placeholder: Example: employee@checkmail.com...), Phone (placeholder: Enter employee phone number...), Position, and Address.

customer manage >> edit button thaka cancel button a click korla page chola jaowar kotha but jassa na.

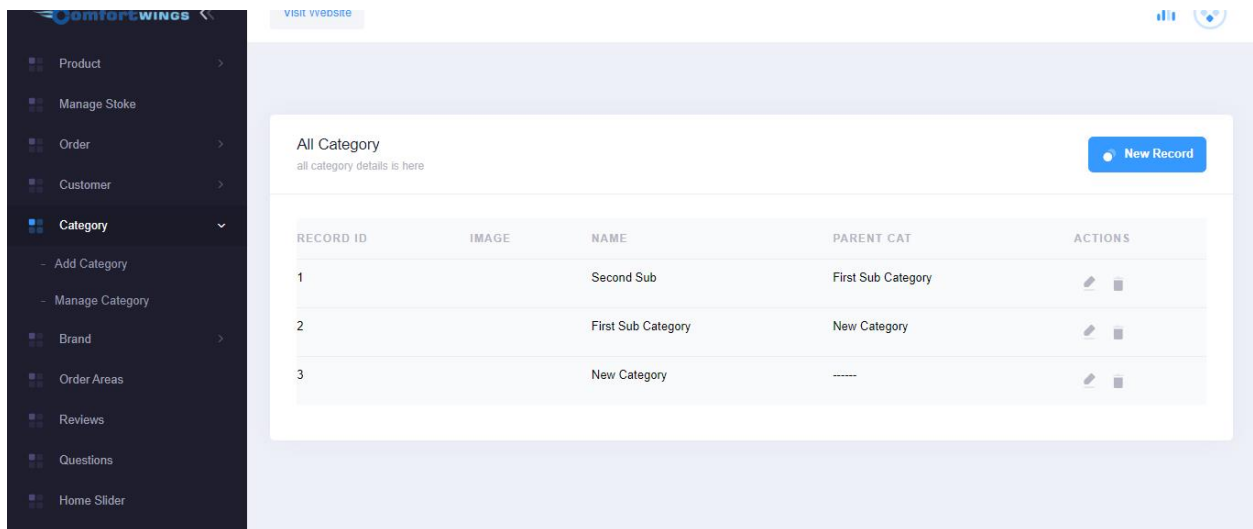
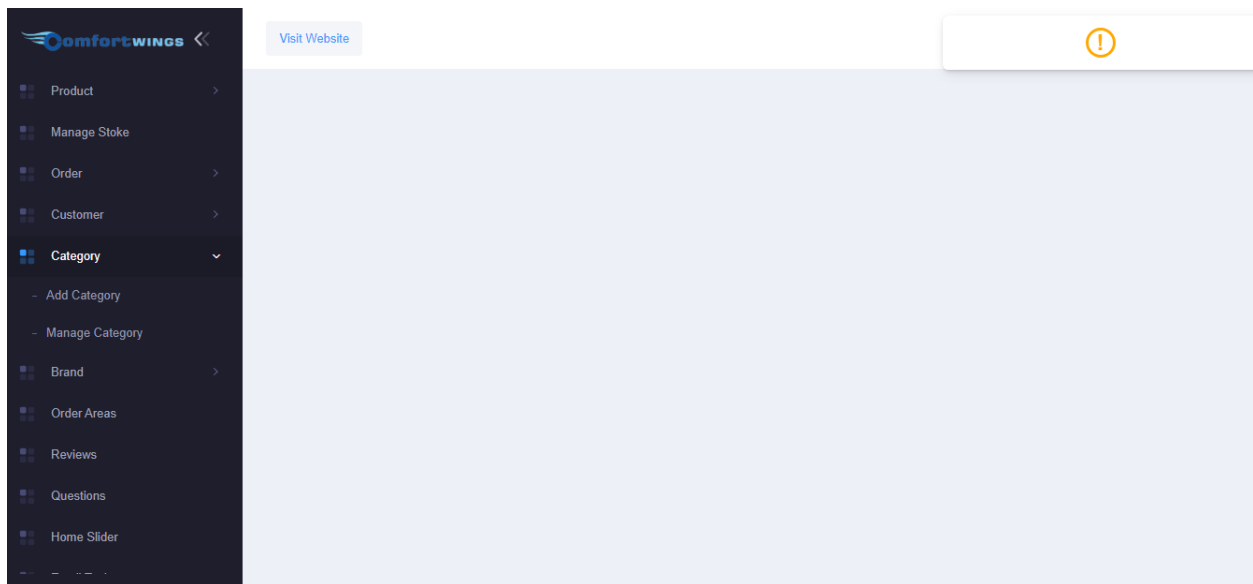


The screenshot shows the 'New' form in the ComfortWings dashboard. The left sidebar is the same as the previous screenshot. The main content area has a 'Visit Website' button and a title 'New'. The form fields include Address and Photo (with a 'Choose File' button and 'No file chosen' text). At the bottom, there are 'Submit' and 'Cancel' buttons, with the 'Cancel' button highlighted by a red rectangle.

Manage customer>> delete korla data to delete hoi e na...delete button a click korla employee page a nea jassa



Manage category >> new category create korla cetagory add hossa na



Manage category>> delete korla notification a data save successfully dekhassa

ComfortWINGS <<

Product >

Manage Stoke >

Order >

Customer >

Category >

- Add Category

- Manage Category

Brand >

Order Areas >

Reviews >

Questions >

Home Slider >



Visit Website

Category save successfully done.

All Category

all category details is here

New Record

RECORD ID	IMAGE	NAME	PARENT CAT	ACTIONS
1		headphone	-----	 

Home slider>> images show kora na

ComfortWINGS <<

Manage Stoke >

Order >

Customer >

Category >

Brand >

Order Areas >

Reviews >

Questions >



Home Slider >

Email Tools >

Pages >

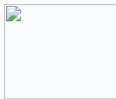


Setting >

Visit Website



e.g page going url

Save Slider

	test	
	test	
	http://localhost:5173/page/next-page	
	null	