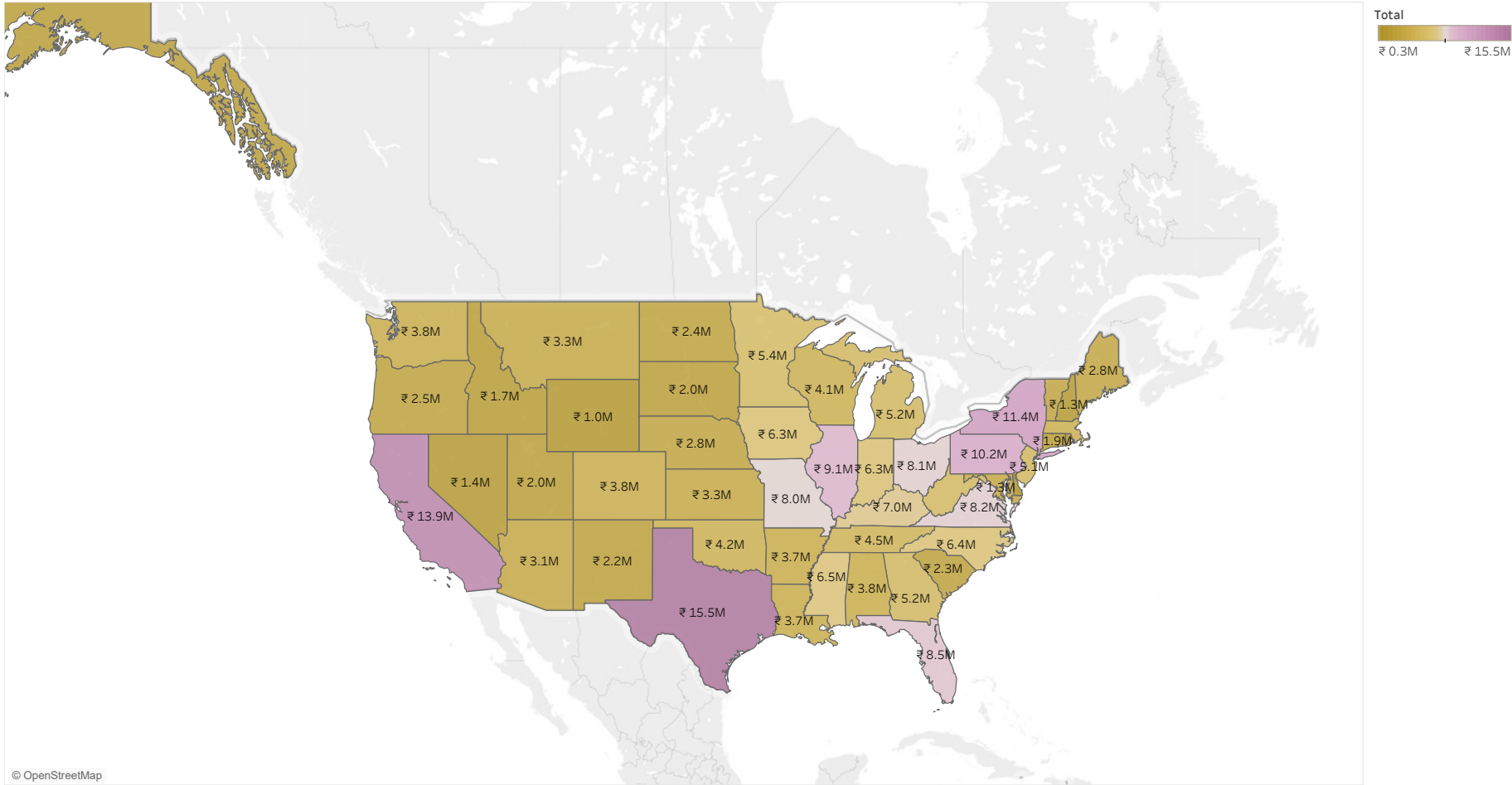
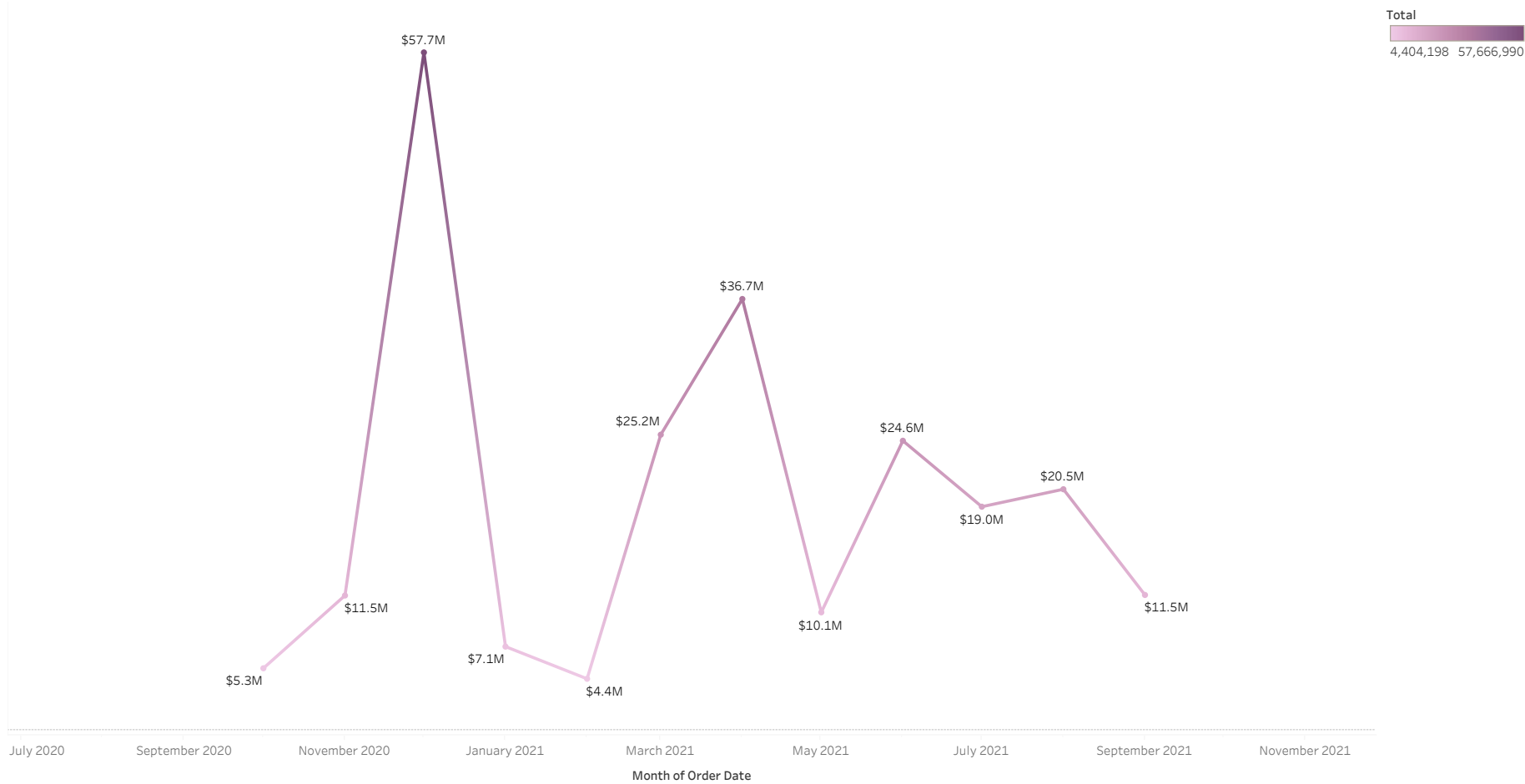


Revenue by state



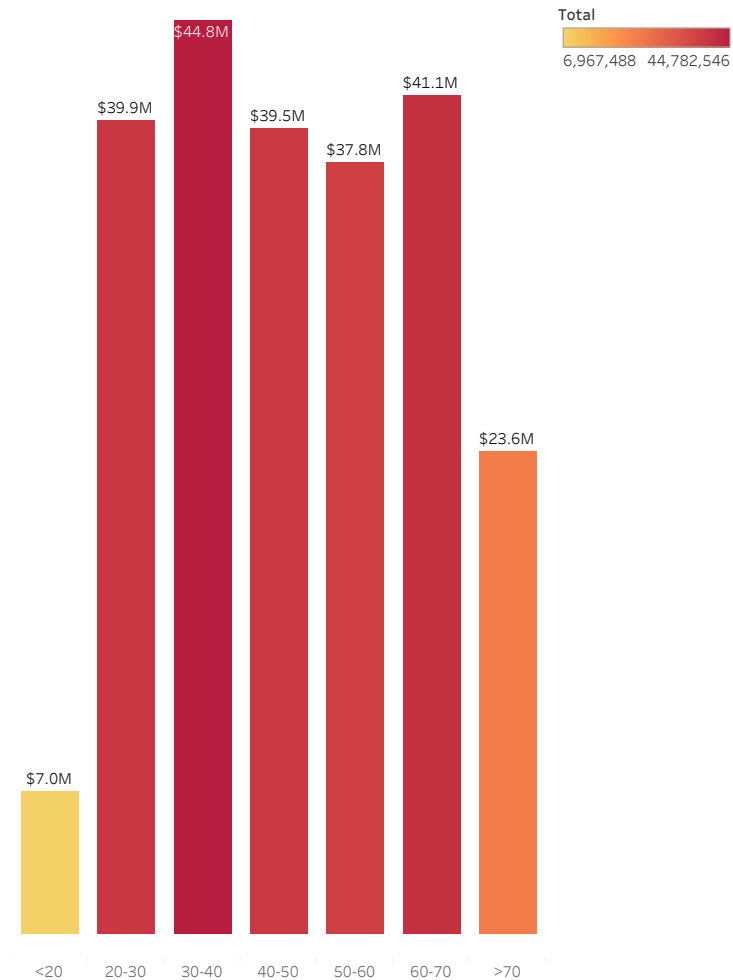
Map based on Longitude (generated) and Latitude (generated). Color shows sum of Total. The marks are labeled by sum of Total. Details are shown for State. The data is filtered on Category, Action (Discount Percent,Qty Ordered), Action (MONTH(Order Date)) and Action (Region). The Category filter keeps 15 of 15 members. The Action (Discount Percent,Qty Ordered) filter keeps 17,541 members. The Action (MONTH(Order Date)) filter keeps 12 members. The Action (Region) filter keeps 4 members.

Revenue by month



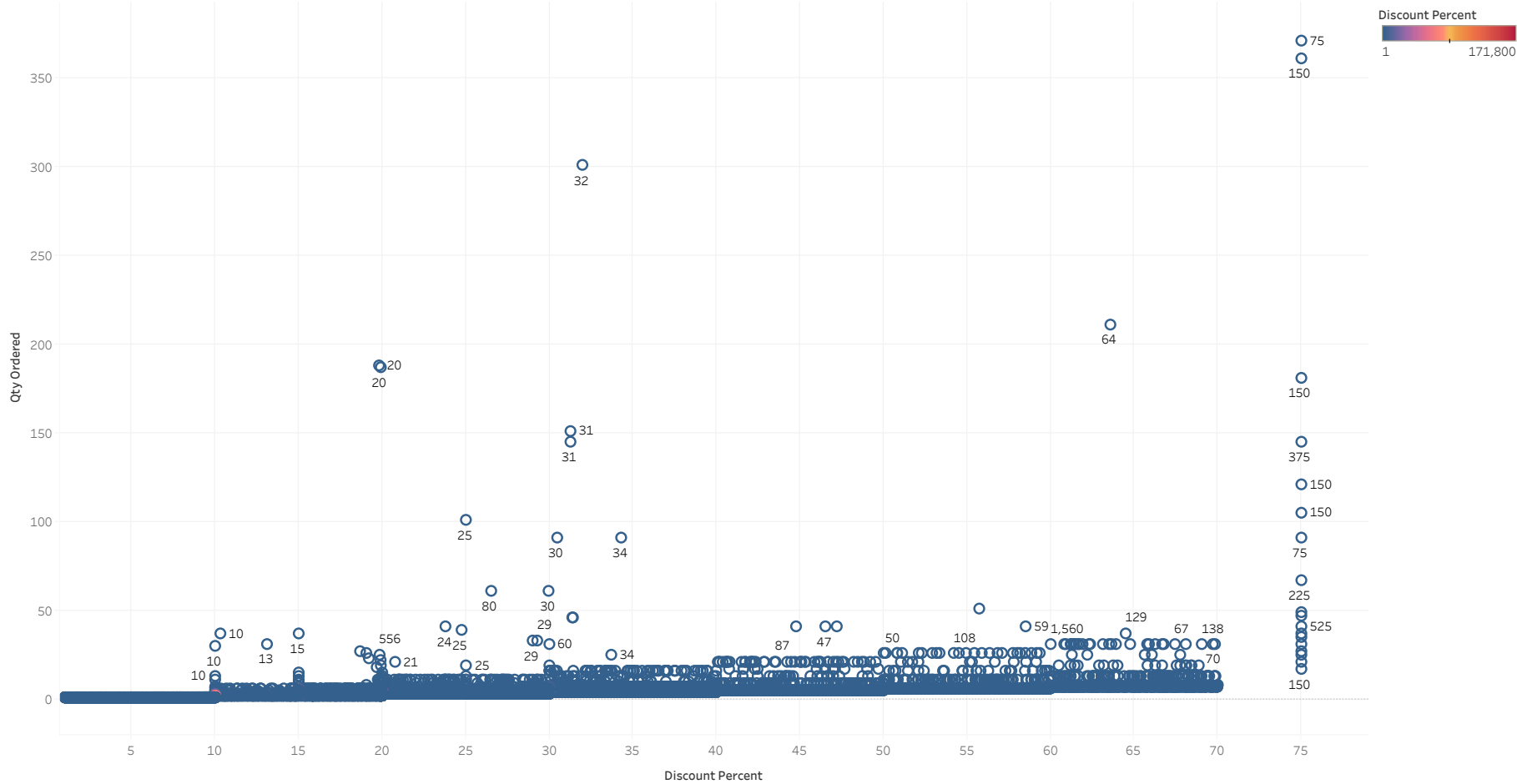
The trend of sum of Total for Order Date Month. Color shows sum of Total. The marks are labeled by sum of Total. The data is filtered on Category, Action (Discount Percent,Qty Ordered), Action (State) and Action (Region). The Category filter keeps 15 of 15 members. The Action (Discount Percent,Qty Ordered) filter keeps 17,541 members. The Action (State) filter keeps 51 members. The Action (Region) filter keeps 4 members.

Revenue by age



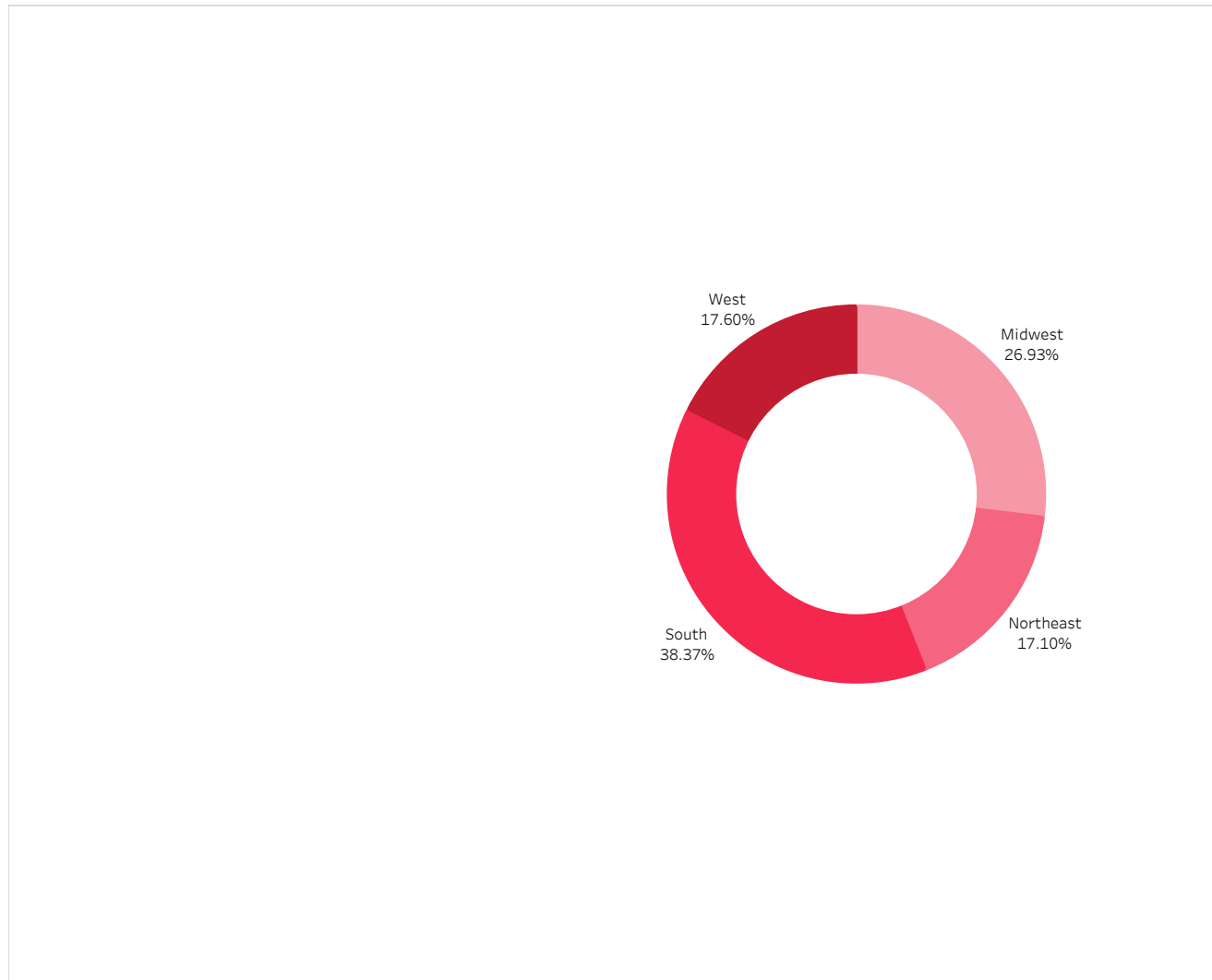
Sum of Total for each Age (bin). Color shows sum of Total. The marks are labeled by sum of Total. The data is filtered on Category, Action (Discount Percent,Qty Ordered), Action (State), Action (MONTH(Order Date)) and Action (Region). The Category filter keeps 15 of 15 members. The Action (Discount Percent,Qty Ordered) filter keeps 17,541 members. The Action (State) filter keeps 51 members. The Action (MONTH(Order Date)) filter keeps 12 members. The Action (Region) filter keeps 4 members.

Quantity - Discount correlation



Discount Percent vs. Qty Ordered. Color shows sum of Discount Percent. The marks are labeled by sum of Discount Percent. The data is filtered on Category, Action (State), Action (MONTH(Order Date)) and Action (Region). The Category filter keeps 15 of 15 members. The Action (State) filter keeps 51 members. The Action (MONTH(Order Date)) filter keeps 12 members. The Action (Region) filter keeps 4 members. The view is filtered on Discount Percent, which includes values greater than or equal to 1.00.

Revenue % by region



Total


233,650,194

Region

- Midwest
- Northeast
- South
- West

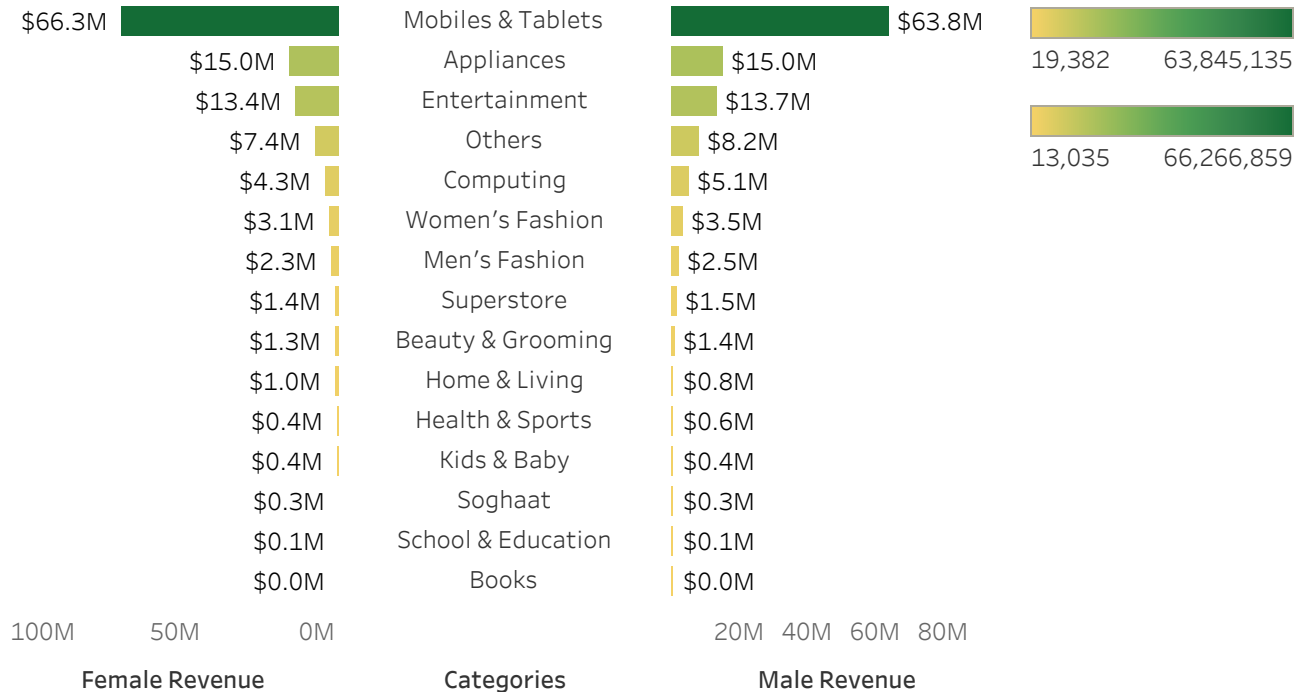
Sum of Zero axis and sum of Zero axis. For pane Sum of Zero axis: Color shows details about Region. Size shows sum of Total. The marks are labeled by Region and % of Total Total. The data is filtered on Category, Action (Discount Percent,Qty Ordered), Action (State) and Action (MONTH(Order Date)). The Category filter keeps 15 of 15 members. The Action (Discount Percent,Qty Ordered) filter keeps 17,541 members. The Action (State) filter keeps 51 members. The Action (MONTH(Order Date)) filter keeps 12 members.

Revenue % by region



Sum of Zero axis and sum of Zero axis. For pane Sum of Zero axis: Color shows details about Region. Size shows sum of Total. The marks are labeled by Region and % of Total Total. The data is filtered on Category, Action (Discount Percent,Qty Ordered), Action (State) and Action (MONTH(Order Date)). The Category filter keeps 15 of 15 members. The Action (Discount Percent,Qty Ordered) filter keeps 17,541 members. The Action (State) filter keeps 51 members. The Action (MONTH(Order Date)) filter keeps 12 members.

Revenue by category & gender



Sum of Female Revenue, sum of Zero axis and sum of Male Revenue for each Category.
 For pane Sum of Female Revenue: Color shows sum of Female Revenue. The marks are labeled by sum of Female Revenue. For pane Sum of Male Revenue: Color shows sum of Male Revenue. The marks are labeled by sum of Male Revenue. The data is filtered on Action (Discount Percent,Qty Ordered), Action (State), Action (MONTH(Order Date)) and Action (Region). The Action (Discount Percent,Qty Ordered) filter keeps 17,541 members. The Action (State) filter keeps 51 members. The Action (MONTH(Order Date)) filter keeps 12 members. The Action (Region) filter keeps 4 members. The view is filtered on Category, which keeps 15 of 15 members.

Total Revenue

\$233,650,194

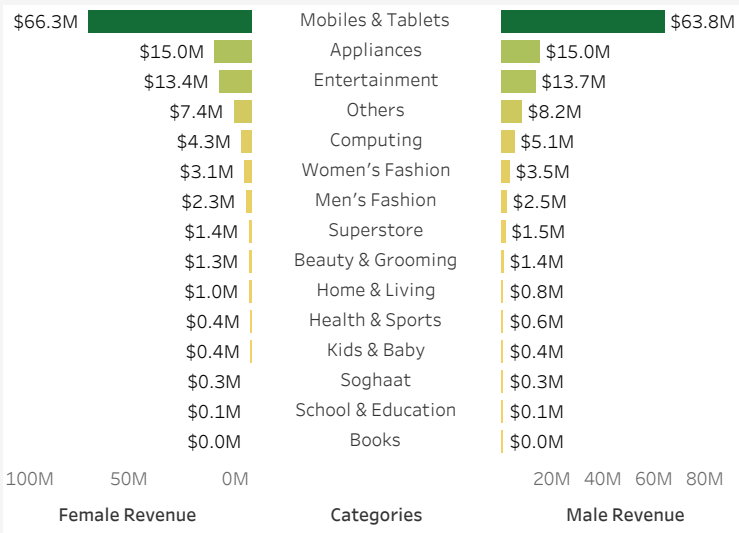
Sum of Total. The data is filtered on Category, Action (Discount Percent,Qty Ordered), Action (State), Action (MONTH(Order Date)) and Action (Region). The Category filter keeps 15 of 15 members. The Action (Discount Percent,Qty Ordered) filter keeps 17,541 members. The Action (State) filter keeps 51 members. The Action (MONTH(Order Date)) filter keeps 12 members. The Action (Region) filter keeps 4 members.

Customer Data Analysis

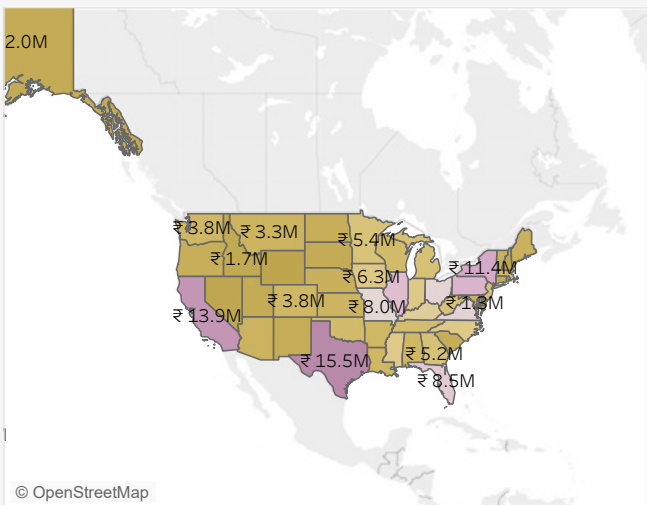
Category
All

Total Revenue
\$233,650,194

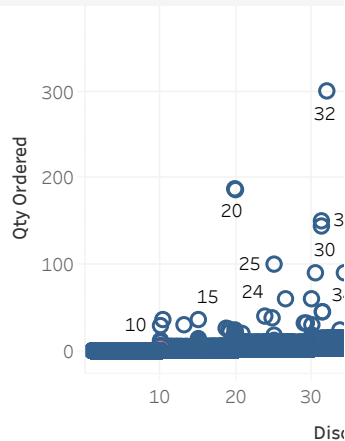
Revenue by category & gender



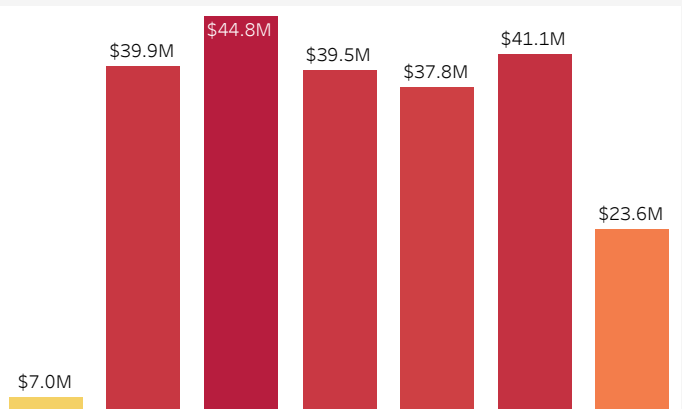
Revenue by state



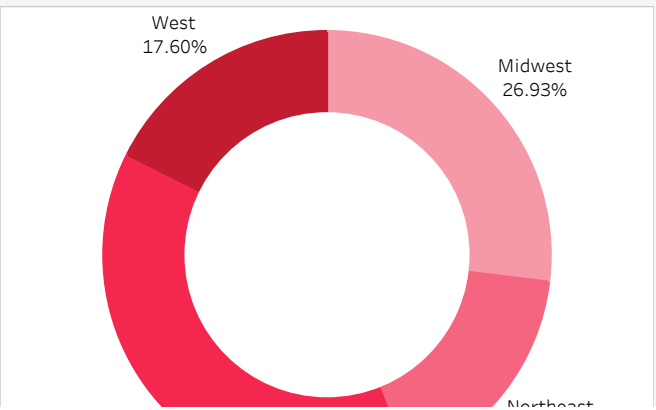
Quantity - Disco



Revenue by age



Revenue % by region



Revenue

