

Cucumber Report

11 Jan 2023, 12:38:27

Start : Jan 11, 12:36:48.928 pm

End : Jan 11, 12:38:26.923 pm

Duration : 1 m 37.995 s

Features

Scenarios

Steps

PASSED - 2

FAILED - 1

SKIPPED - 0

PASSED - 6

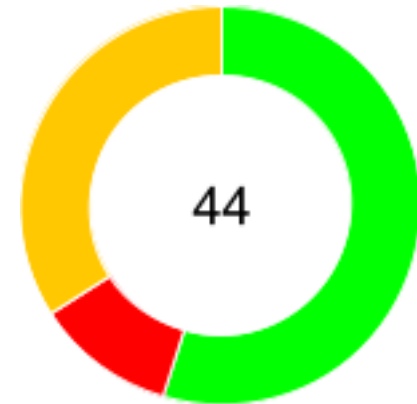
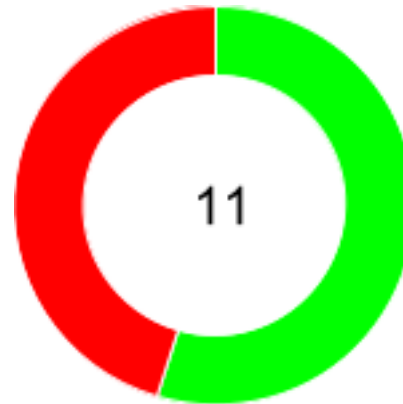
FAILED - 5

SKIPPED - 0

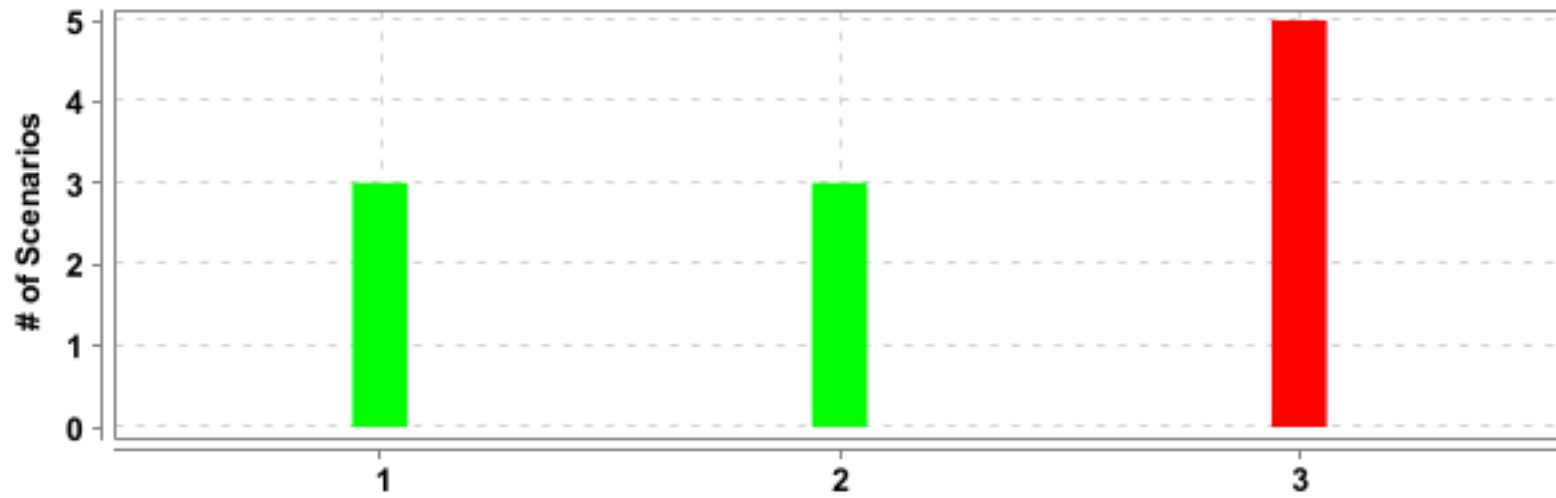
PASSED - 24

FAILED - 5

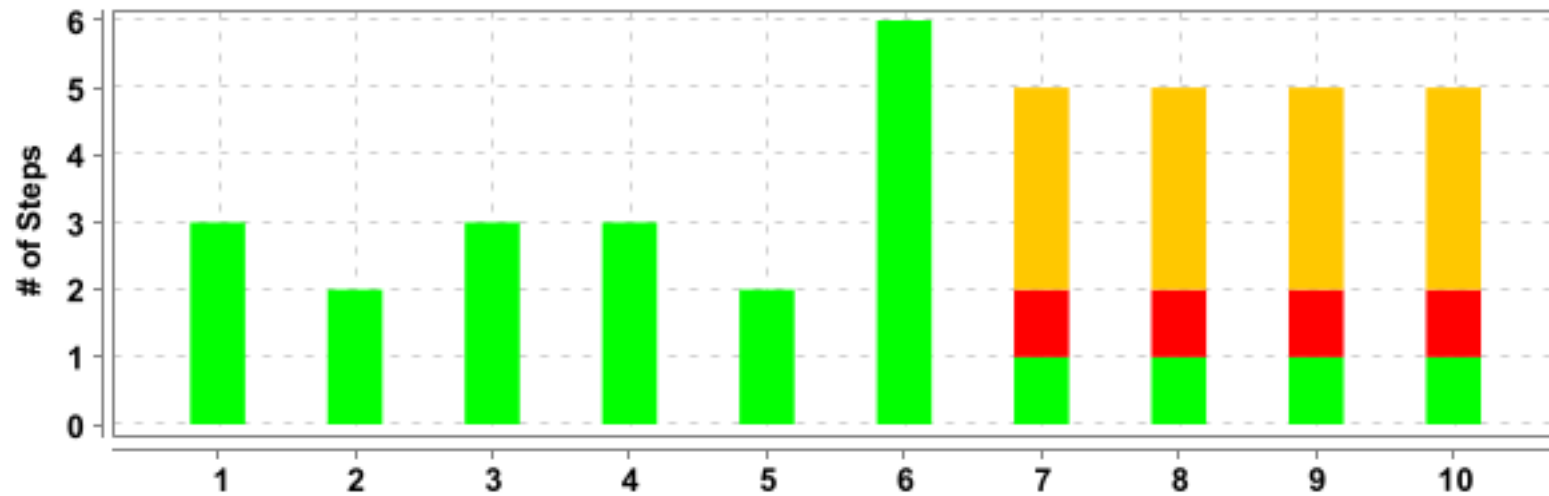
SKIPPED - 15



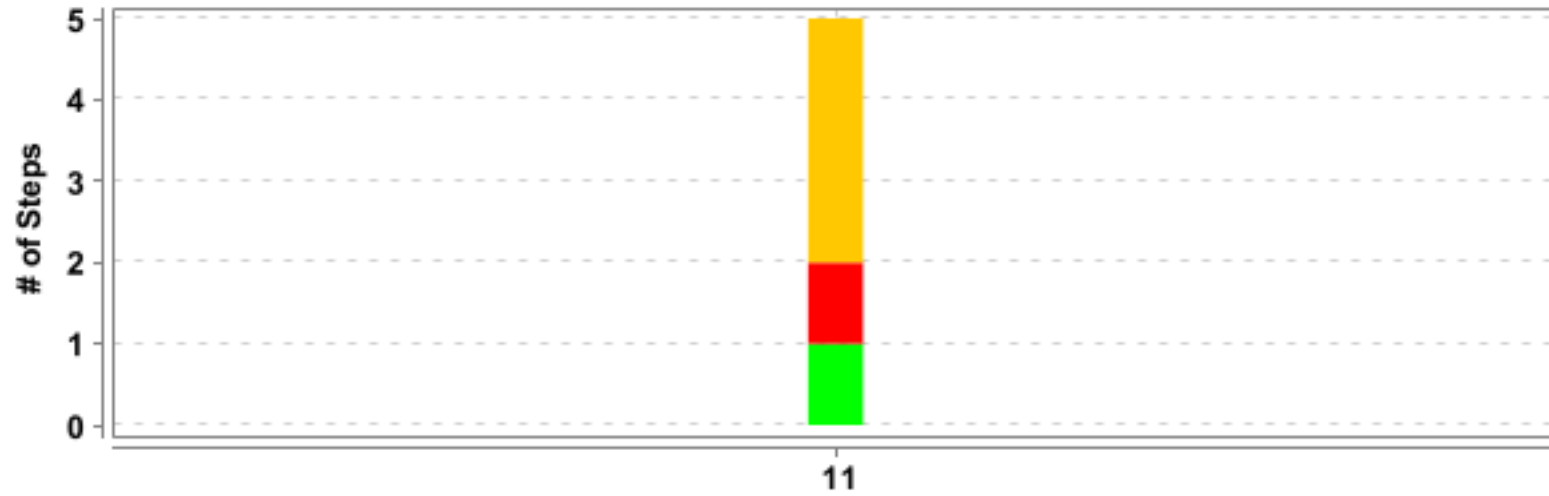
Feature		Scenario				Step			
Name	Duration	T	P	F	S	T	P	F	S
<u>Home Page Feature</u>	31.735 s	3	3	0	0	8	8	0	0
<u>Login Page feature</u>	21.597 s	3	3	0	0	11	11	0	0
<u>New Company Feature</u>	44.638 s	5	0	5	0	25	5	5	15



#	Feature Name	T	P	F	S	Duration
1	<u>Home Page Feature</u>	3	3	0	0	31.735 s
2	<u>Login Page feature</u>	3	3	0	0	21.597 s
3	<u>New Company Feature</u>	5	0	5	0	44.638 s





#	Feature Name	Scenario Name	T	P	F	S	Duration
1	<u>Home Page Feature</u>	<u>Home Page title</u>	3	3	0	0	13.890 s
2	<u>Home Page Feature</u>	<u>LoggedIn username</u>	2	2	0	0	9.083 s
3	<u>Home Page Feature</u>	<u>Home Page Labels count</u>	3	3	0	0	8.735 s
4	<u>Login Page feature</u>	<u>Login Page title</u>	3	3	0	0	6.534 s
5	<u>Login Page feature</u>	<u>Forgot Password link</u>	2	2	0	0	3.600 s
6	<u>Login Page feature</u>	<u>Login with correct credentials</u>	6	6	0	0	11.446 s
7	<u>New Company Feature</u>	<u>New Company addition with different set of data</u>	5	1	1	3	8.928 s
8	<u>New Company Feature</u>	<u>New Company addition with different set of data</u>	5	1	1	3	8.615 s
9	<u>New Company Feature</u>	<u>New Company addition with different set of data</u>	5	1	1	3	8.826 s
10	<u>New Company Feature</u>	<u>New Company addition with different set of data</u>	5	1	1	3	9.375 s

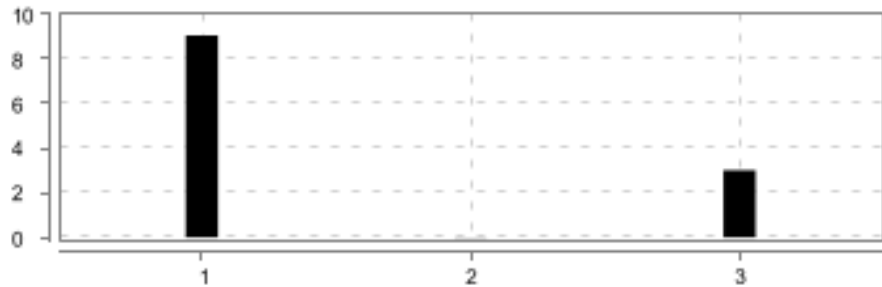



#	Feature Name	Scenario Name	T	P	F	S	Duration
11	<u>New Company Feature</u>	<u>New Company addition with different set of data</u>	5	1	1	3	8.854 s

Home Page Feature

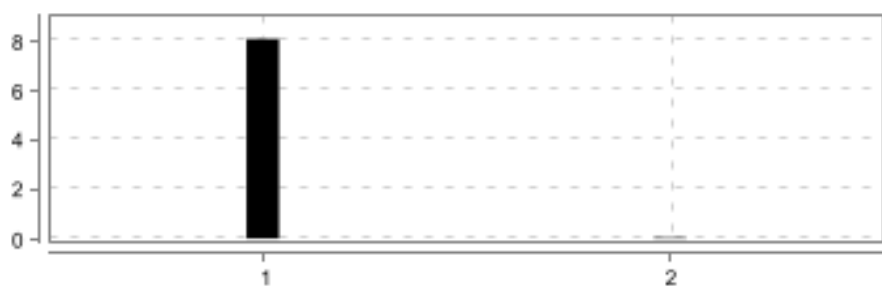

PASSED	DURATION - 31.735 s	Scenarios		Steps	
/ 12:36:48.928 pm // 12:37:20.663 pm /		Total - 3		Total - 8	
		Pass - 3		Pass - 8	
		Fail - 0		Fail - 0	
		Skip - 0		Skip - 0	

Home Page title

<div>PASSED</div> <div>DURATION - 13.890 s</div>	 <table border="1"><thead><tr><th>Step</th><th>Pass</th><th>Fail</th><th>Skip</th></tr></thead><tbody><tr><td>1</td><td>9</td><td>0</td><td>0</td></tr><tr><td>2</td><td>0</td><td>0</td><td>0</td></tr><tr><td>3</td><td>0</td><td>3</td><td>0</td></tr></tbody></table>	Step	Pass	Fail	Skip	1	9	0	0	2	0	0	0	3	0	3	0	Steps	
Step		Pass	Fail	Skip															
1		9	0	0															
2		0	0	0															
3	0	3	0																
<div>/ 12:36:48.931 pm // 12:37:02.821 pm /</div>	Total - 3																		
<div>Home Page Feature</div>	Pass - 3																		
	Fail - 0																		
		Skip - 0																	

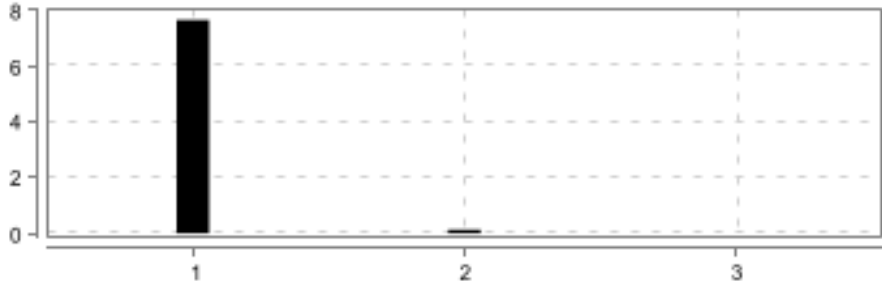

#	Step / Hook Details	Status	Duration	
1	Given user has already logged into the application	PASSED	9.043 s	
	username			password
	suneethav			Secure#12
2	When user gets the title of the page	PASSED	0.009 s	
3	Then page title should be "CRMPRO"	PASSED	3.005 s	

LoggedIn username

<div>PASSED</div>	<div>DURATION - 9.083 s</div>		<div>Steps</div> <div>Total - 2</div> <div>Pass - 2</div> <div>Fail - 0</div> <div>Skip - 0</div>	
/ 12:37:02.838 pm // 12:37:11.921 pm /				
Home Page Feature				


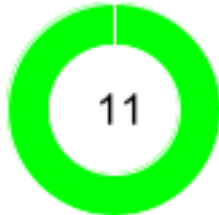
#	Step / Hook Details	Status	Duration	
1	Given user has already logged into the application	PASSED	8.076 s	
	username			password
	suneethav			Secure#12
2	Then loggedin username should be "User: Suneetha Veeramreddy"	PASSED	0.040 s	

Home Page Labels count

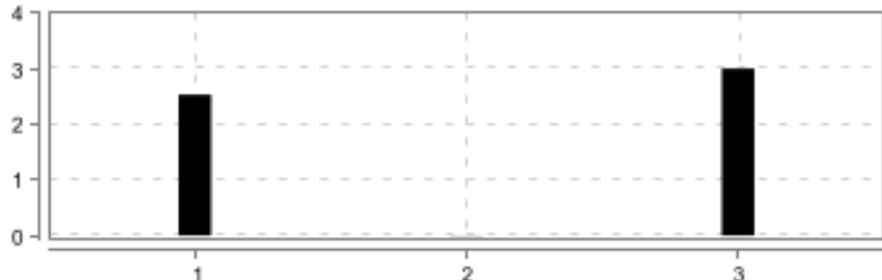

PASSED	DURATION - 8.735 s		Steps Total - 3 Pass - 3 Fail - 0 Skip - 0	
/ 12:37:11.928 pm // 12:37:20.663 pm /				
Home Page Feature				

#	Step / Hook Details	Status	Duration
1	Given user has already logged into the application	PASSED	7.649 s
	usernamepassword		
	suneethavSecure#12		
2	Then user gets home page labels section	PASSED	0.127 s
	HOME		
	CALENDAR		
	COMPANIES		
	CONTACTS		
	DEALS		
	TASKS		
	CASES		
	CALL		
	EMAIL		
	DOCS		
	FORMS		
	REPORTS		
3	And home page labels section count should be 12	PASSED	0.000 s

Login Page feature



PASSED	<i>DURATION - 21.597 s</i>	Scenarios		Steps	
/ 12:37:20.673 pm // 12:37:42.270 pm /		Total - 3		Total - 11	
		Pass - 3		Pass - 11	
		Fail - 0		Fail - 0	
		Skip - 0		Skip - 0	

Login Page title

<div>PASSED</div> <div>DURATION - 6.534 s</div>			<div>Steps</div> <div>Total - 3</div> <div>Pass - 3</div> <div>Fail - 0</div> <div>Skip - 0</div>	
/ 12:37:20.674 pm // 12:37:27.208 pm /				
Login Page feature				

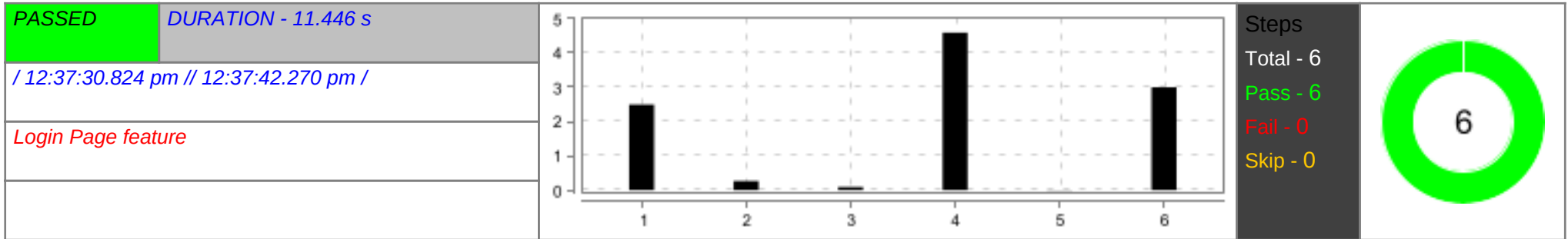
#	Step / Hook Details	Status	Duration
1	Given user is on login page	PASSED	2.536 s
2	When user gets the title of the page	PASSED	0.009 s
3	Then page title should be "Free CRM - CRM software for customer relationship management, sales, and support."	PASSED	3.003 s

Forgot Password link

PASSED	DURATION - 3.600 s		Steps	
/ 12:37:27.216 pm // 12:37:30.816 pm /			Total - 2	
Login Page feature			Pass - 2	
			Fail - 0	
			Skip - 0	

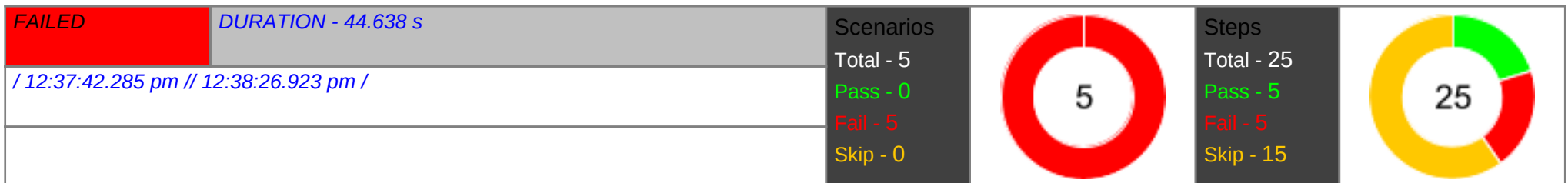
#	Step / Hook Details	Status	Duration
1	Given user is on login page	PASSED	2.594 s
2	Then forgot password link should be displayed	PASSED	0.039 s

Login with correct credentials

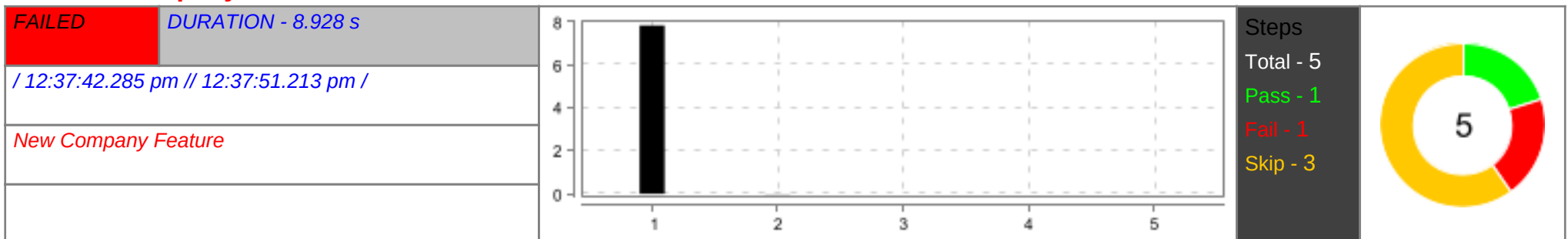


#	Step / Hook Details	Status	Duration
1	Given user is on login page	PASSED	2.495 s
2	When user enters username "suneethav"	PASSED	0.267 s
3	And user enters password "Secure#12"	PASSED	0.088 s
4	And user clicks on Login button	PASSED	4.587 s
5	Then user gets the title of the page	PASSED	0.005 s
6	And page title should be "CRMPRO"	PASSED	3.001 s

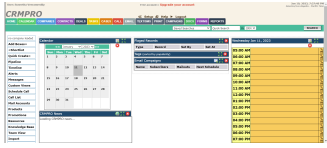
New Company Feature



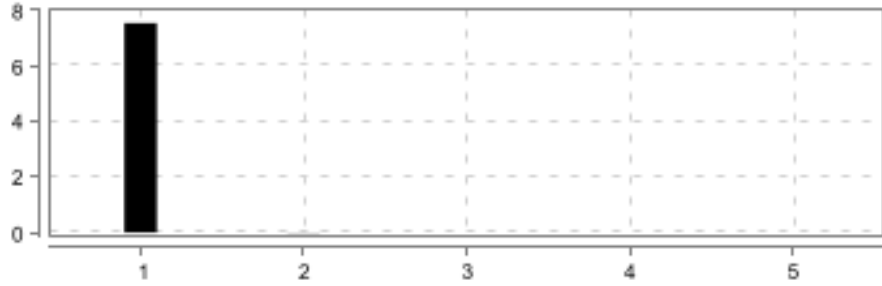

New Company addition with different set of data



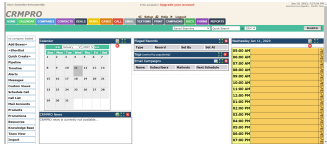
#	Step / Hook Details	Status	Duration				
1	<div>Given user has already logged into the application</div> <div><table><tr><td>username</td><td>password</td></tr><tr><td>suneethav</td><td>Secure#12</td></tr></table></div>	username	password	suneethav	Secure#12	PASSED	7.822 s
username	password						
suneethav	Secure#12						
2	<div>Given User is on New Company page</div> <div>org.openqa.selenium.NoSuchElementException: no such element: Unable to locate element: {"method":"xpath","selector":"//a[@title='Companies']"} (Session info: chrome=108.0.5359.125) For documentation on this error, please visit: https://selenium.dev/exceptions/#no_such_element Build info: version: '4.5.3', revision: '4b786a1e430' System info: os.name: 'Windows 11', os.arch: 'amd64', os.version: '10.0', java.version: '18.0.1.1' Driver info: org.openqa.selenium.chrome.ChromeDriver Command: [b9a7ff7e0df888916e5ad172c193841d, findElement {using=xpath, value=//a[@title='Companies']}] Capabilities {acceptInsecureCerts: false, browserName: chrome, browserVersion: 108.0.5359.125, chrome: {chromedriverVersion: 108.0.5359.71 (1e0e3868ee06..., userDataDir: C:\Users\sunee\AppData\Loca...}, goog:chromeOptions: {debuggerAddress: localhost:52297}, networkConnectionEnabled: false, pageLoadStrategy: normal, platformName: WINDOWS, proxy: Proxy(), se:cdp: ws://localhost:52297/devtoo..., se:cdpVersion: 108.0.5359.125, setWindowRect: true, strictFileInteractability: false, timeouts: {implicit: 0, pageLoad: 300000, script: 30000}, unhandledPromptBehavior: dismiss and notify, webauthn:extension:credBlob: true, webauthn:extension:largeBlob: true, webauthn:virtualAuthenticators: true} Session ID: b9a7ff7e0df888916e5ad172c193841d at java.base/jdk.internal.reflect.DirectConstructorHandleAccessor.newInstance(DirectConstructorHandleAccessor.java:67) at java.base/java.lang.reflect.Constructor.newInstanceWithCaller(Constructor.java:499) at java.base/java.lang.reflect.Constructor.newInstance(Constructor.java:483) at org.openqa.selenium.remote.codec.w3c.W3CHttpResponseCodec.createException(W3CHttpResponseCodec.java:200) at org.openqa.selenium.remote.codec.w3c.W3CHttpResponseCodec.decode(W3CHttpResponseCodec.java:133) at org.openqa.selenium.remote.codec.w3c.W3CHttpResponseCodec.decode(W3CHttpResponseCodec.java:53) at org.openqa.selenium.remote.HttpCommandExecutor.execute(HttpCommandExecutor.java:184) at org.openqa.selenium.remote.service.DriverCommandExecutor.invokeExecute(DriverCommandExecutor.java:167) at org.openqa.selenium.remote.service.DriverCommandExecutor.execute(DriverCommandExecutor.java:142) at org.openqa.selenium.remote.RemoteWebDriver.execute(RemoteWebDriver.java:541) at org.openqa.selenium.remote.ElementLocation\$ElementFinder\$2.findElement(ElementLocation.java:162) at org.openqa.selenium.remote.ElementLocation.findElement(ElementLocation.java:60) at org.openqa.selenium.remote.RemoteWebDriver.findElement(RemoteWebDriver.java:365) at org.openqa.selenium.remote.RemoteWebDriver.findElement(RemoteWebDriver.java:357) at com.pages.CreateCompanyPage.NewCompanyPage(CreateCompanyPage.java:34) at stepdefinitions.CreateCompanyPageSteps.user_is_on_home_page(CreateCompanyPageSteps.java:28) at ?.User is on New Company page(file:///C:/Users/sunee/eclipse-workspace/CucumberPOMSeries/src/test/resources/AppFeatures/NewCompany.feature:9) * Not displayable characters are replaced by '?'. </div>	FAILED	0.018 s				
3	When User fills the details from the given sheetname "Company" and rownumber 0	SKIPPED	0.001 s				
4	And Clicks on save button	SKIPPED	0.000 s				
5	Then the company should be added	SKIPPED	0.000 s				
	AFTER - AppHooks.ApplicationHooks.tearDown(io.cucumber.java.Scenario)	PASSED	0.149 s				
	New Campany addition with different set of data						

#	Step / Hook Details	Status	Duration
			

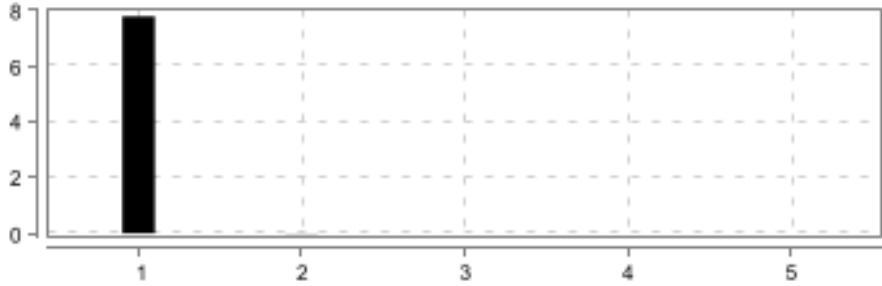

New Company addition with different set of data

<div>FAILED</div> <div>DURATION - 8.615 s</div>		<div></div>	<div>Steps</div> <div>Total - 5</div> <div>Pass - 1</div> <div>Fail - 1</div> <div>Skip - 3</div>	<div></div>
/ 12:37:51.226 pm // 12:37:59.841 pm /				
New Company Feature				

#	Step / Hook Details	Status	Duration	
1	Given user has already logged into the application	PASSED	7.530 s	
	<table><tr><td>username</td><td>password</td></tr><tr><td>suneethav</td><td>Secure#12</td></tr></table>			username
username	password			
suneethav	Secure#12			
2	<div>Given User is on New Company page</div> <div>org.openqa.selenium.NoSuchElementException: no such element: Unable to locate element: {"method":"xpath","selector":"//a[@title='Companies']"} (Session info: chrome=108.0.5359.125) For documentation on this error, please visit: https://selenium.dev/exceptions/#no_such_element Build info: version: '4.5.3', revision: '4b786a1e430' System info: os.name: 'Windows 11', os.arch: 'amd64', os.version: '10.0', java.version: '18.0.1.1' Driver info: org.openqa.selenium.chrome.ChromeDriver Command: [7d3741b13ac79838b0670b7ff248e9b1, findElement {using=xpath, value=//a[@title='Companies']}] Capabilities {acceptInsecureCerts: false, browserName: chrome, browserVersion: 108.0.5359.125, chrome: {chromedriverVersion: 108.0.5359.71 (1e0e3868ee06..., userDataDir: C:\Users\sunee\AppData\Loca...}, goog:chromeOptions: {debuggerAddress: localhost:52334}, networkConnectionEnabled: false, pageLoadStrategy: normal, platformName: WINDOWS, proxy: Proxy(), se:cdp: ws://localhost:52334/devtoo..., se:cdpVersion: 108.0.5359.125, setWindowRect: true, strictFileInteractability: false, timeouts: {implicit: 0, pageLoad: 300000, script: 30000}, unhandledPromptBehavior: dismiss and notify, webauthn:extension:credBlob: true, webauthn:extension:largeBlob: true, webauthn:virtualAuthenticators: true} Session ID: 7d3741b13ac79838b0670b7ff248e9b1 at java.base/jdk.internal.reflect.DirectConstructorHandleAccessor.newInstance(DirectConstructorHandleAccessor.java:67) at java.base/java.lang.reflect.Constructor.newInstanceWithCaller(Constructor.java:499) at java.base/java.lang.reflect.Constructor.newInstance(Constructor.java:483) at org.openqa.selenium.remote.codec.w3c.W3CHttpResponseCodec.createException(W3CHttpResponseCodec.java:200) at org.openqa.selenium.remote.codec.w3c.W3CHttpResponseCodec.decode(W3CHttpResponseCodec.java:133) at org.openqa.selenium.remote.codec.w3c.W3CHttpResponseCodec.decode(W3CHttpResponseCodec.java:53)</div>	FAILED	0.011 s	


#	Step / Hook Details	Status	Duration
	<pre> at org.openqa.selenium.remote.HttpCommandExecutor.execute(HttpCommandExecutor.java:184) at org.openqa.selenium.remote.service.DriverCommandExecutor.invokeExecute(DriverCommandExecutor.java:167) at org.openqa.selenium.remote.service.DriverCommandExecutor.execute(DriverCommandExecutor.java:142) at org.openqa.selenium.remote.RemoteWebDriver.execute(RemoteWebDriver.java:541) at org.openqa.selenium.remote.ElementLocation\$ElementFinder\$2.findElement(ElementLocation.java:162) at org.openqa.selenium.remote.ElementLocation.findElement(ElementLocation.java:60) at org.openqa.selenium.remote.RemoteWebDriver.findElement(RemoteWebDriver.java:365) at org.openqa.selenium.remote.RemoteWebDriver.findElement(RemoteWebDriver.java:357) at com.pages.CreateCompanyPage.NewCompanyPage(CreateCompanyPage.java:34) at stepdefinitions.CreateCompanyPageSteps.user_is_on_home_page(CreateCompanyPageSteps.java:28) at ?.User is on New Company page(file:///C:/Users/sunee/eclipse-workspace/CucumberPOMSeries/src/test/resources/AppFeatures/NewCompany.feature:9) * Not displayable characters are replaced by '?'. </pre>		
3	When User fills the details from the given sheetname "Company" and rownumber 1	SKIPPED	0.000 s
4	And Clicks on save button	SKIPPED	0.000 s
5	Then the company should be added	SKIPPED	0.000 s
	AFTER - AppHooks.ApplicationHooks.tearDown(io.cucumber.java.Scenario)	PASSED	0.125 s
	New_Campany_addition_with_different_set_of_data		
			

New Campany addition with different set of data

FAILED DURATION - 8.826 s / 12:37:59.851 pm // 12:38:08.677 pm / New Company Feature		Steps Total - 5 Pass - 1 Fail - 1 Skip - 3	
--	--	--	---

#	Step / Hook Details	Status	Duration
1	Given user has already logged into the application	PASSED	7.780 s

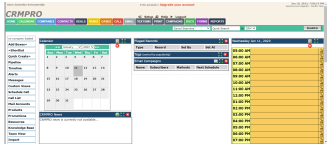
#	Step / Hook Details	Status	Duration				
	<table><tr><td>username</td><td>password</td></tr><tr><td>suneethav</td><td>Secure#12</td></tr></table>	username	password	suneethav	Secure#12		
username	password						
suneethav	Secure#12						
2	<div>Given User is on New Company page</div> <div>org.openqa.selenium.NoSuchElementException: no such element: Unable to locate element: {"method":"xpath","selector":"//a[@title='Companies']"} (Session info: chrome=108.0.5359.125) For documentation on this error, please visit: https://selenium.dev/exceptions/#no_such_element Build info: version: '4.5.3', revision: '4b786a1e430' System info: os.name: 'Windows 11', os.arch: 'amd64', os.version: '10.0', java.version: '18.0.1.1' Driver info: org.openqa.selenium.chrome.ChromeDriver Command: [53555e72ce20ecb19daeb0d9e6a9bc26, findElement {using=xpath, value=//a[@title='Companies']}]] Capabilities {acceptInsecureCerts: false, browserName: chrome, browserVersion: 108.0.5359.125, chrome: {chromedriverVersion: 108.0.5359.71 (1e0e3868ee06..., userDataDir: C:\Users\sunee\AppData\Loca...}, goog:chromeOptions: {debuggerAddress: localhost:52372}, networkConnectionEnabled: false, pageLoadStrategy: normal, platformName: WINDOWS, proxy: Proxy(), se:cdp: ws://localhost:52372/devtoo..., se:cdpVersion: 108.0.5359.125, setWindowRect: true, strictFileInteractability: false, timeouts: {implicit: 0, pageLoad: 300000, script: 30000}, unhandledPromptBehavior: dismiss and notify, webauthn:extension:credBlob: true, webauthn:extension:largeBlob: true, webauthn:virtualAuthenticators: true} Session ID: 53555e72ce20ecb19daeb0d9e6a9bc26 at java.base/jdk.internal.reflect.DirectConstructorHandleAccessor.newInstance(DirectConstructorHandleAccessor.java:67) at java.base/java.lang.reflect.Constructor.newInstanceWithCaller(Constructor.java:499) at java.base/java.lang.reflect.Constructor.newInstance(Constructor.java:483) at org.openqa.selenium.remote.codec.w3c.W3CHttpResponseCodec.createException(W3CHttpResponseCodec.java:200) at org.openqa.selenium.remote.codec.w3c.W3CHttpResponseCodec.decode(W3CHttpResponseCodec.java:133) at org.openqa.selenium.remote.codec.w3c.W3CHttpResponseCodec.decode(W3CHttpResponseCodec.java:53) at org.openqa.selenium.remote.HttpCommandExecutor.execute(HttpCommandExecutor.java:184) at org.openqa.selenium.remote.service.DriverCommandExecutor.invokeExecute(DriverCommandExecutor.java:167) at org.openqa.selenium.remote.service.DriverCommandExecutor.execute(DriverCommandExecutor.java:142) at org.openqa.selenium.remote.RemoteWebDriver.execute(RemoteWebDriver.java:541) at org.openqa.selenium.remote.ElementLocation\$ElementFinder\$2.findElement(ElementLocation.java:162) at org.openqa.selenium.remote.ElementLocation.findElement(ElementLocation.java:60) at org.openqa.selenium.remote.RemoteWebDriver.findElement(RemoteWebDriver.java:365) at org.openqa.selenium.remote.RemoteWebDriver.findElement(RemoteWebDriver.java:357) at com.pages.CreateCompanyPage.NewCompanyPage(CreateCompanyPage.java:34) at stepdefinitions.CreateCompanyPageSteps.user_is_on_home_page(CreateCompanyPageSteps.java:28) at ?.User is on New Company page(file:///C:/Users/sunee/eclipse-workspace/CucumberPOMSeries/src/test/resources/AppFeatures/NewCompany.feature:9) * Not displayable characters are replaced by '?'. </div>	FAILED	0.009 s				
3	When User fills the details from the given sheetname "Company" and rownumber 2	SKIPPED	0.001 s				
4	And Clicks on save button	SKIPPED	0.000 s				
5	Then the company should be added	SKIPPED	0.000 s				
	AFTER - AppHooks.ApplicationHooks.tearDown(io.cucumber.java.Scenario)	PASSED	0.143 s				
	New_Campany_addition_with_different_set_of_data						

#	Step / Hook Details	Status	Duration
			

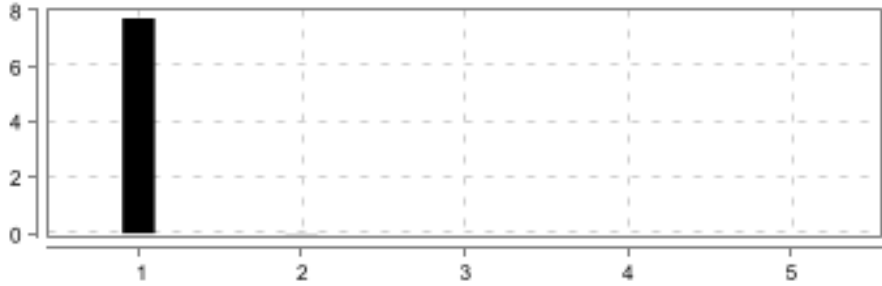

New Company addition with different set of data

FAILED	DURATION - 9.375 s	<div><div><div></div><div></div><div></div><div></div><div></div></div><div>Steps</div><div>Total - 5</div><div>Pass - 1</div><div>Fail - 1</div><div>Skip - 3</div></div> <div><div><div></div><div></div><div></div><div></div><div></div></div><div>5</div></div>
/ 12:38:08.686 pm // 12:38:18.061 pm /		
New Company Feature		

#	Step / Hook Details	Status	Duration
1	Given user has already logged into the application <div> <div>username</div> <div>password</div> <div>suneethav</div> <div>Secure#12</div> </div>	PASSED	8.260 s
2	Given User is on New Company page <p>org.openqa.selenium.NoSuchElementException: no such element: Unable to locate element: {"method":"xpath","selector":"//a[@title='Companies']"} (Session info: chrome=108.0.5359.125) For documentation on this error, please visit: https://selenium.dev/exceptions/#no_such_element Build info: version: '4.5.3', revision: '4b786a1e430' System info: os.name: 'Windows 11', os.arch: 'amd64', os.version: '10.0', java.version: '18.0.1.1' Driver info: org.openqa.selenium.chrome.ChromeDriver Command: [aaec58106bfac5501c1733d8516b8337, findElement {using=xpath, value=//a[@title='Companies']}] Capabilities {acceptInsecureCerts: false, browserName: chrome, browserVersion: 108.0.5359.125, chrome: {chromedriverVersion: 108.0.5359.71 (1e0e3868ee06..., userDataDir: C:\Users\sunee\AppData\Loca...}, goog:chromeOptions: {debuggerAddress: localhost:52405}, networkConnectionEnabled: false, pageLoadStrategy: normal, platformName: WINDOWS, proxy: Proxy(), se:cdp: ws://localhost:52405/devtoo..., se:cdpVersion: 108.0.5359.125, setWindowRect: true, strictFileInteractability: false, timeouts: {implicit: 0, pageLoad: 300000, script: 30000}, unhandledPromptBehavior: dismiss and notify, webauthn:extension:credBlob: true, webauthn:extension:largeBlob: true, webauthn:virtualAuthenticators: true} Session ID: aaec58106bfac5501c1733d8516b8337</p> <p>at java.base/jdk.internal.reflect.DirectConstructorHandleAccessor.newInstance(DirectConstructorHandleAccessor.java:67) at java.base/java.lang.reflect.Constructor.newInstanceWithCaller(Constructor.java:499) at java.base/java.lang.reflect.Constructor.newInstance(Constructor.java:483) at org.openqa.selenium.remote.codec.w3c.W3CHttpResponseCodec.createException(W3CHttpResponseCodec.java:200) at org.openqa.selenium.remote.codec.w3c.W3CHttpResponseCodec.decode(W3CHttpResponseCodec.java:133) at org.openqa.selenium.remote.codec.w3c.W3CHttpResponseCodec.decode(W3CHttpResponseCodec.java:53)</p>	FAILED	0.010 s

#	Step / Hook Details	Status	Duration
	<pre> at org.openqa.selenium.remote.HttpCommandExecutor.execute(HttpCommandExecutor.java:184) at org.openqa.selenium.remote.service.DriverCommandExecutor.invokeExecute(DriverCommandExecutor.java:167) at org.openqa.selenium.remote.service.DriverCommandExecutor.execute(DriverCommandExecutor.java:142) at org.openqa.selenium.remote.RemoteWebDriver.execute(RemoteWebDriver.java:541) at org.openqa.selenium.remote.ElementLocation\$ElementFinder\$2.findElement(ElementLocation.java:162) at org.openqa.selenium.remote.ElementLocation.findElement(ElementLocation.java:60) at org.openqa.selenium.remote.RemoteWebDriver.findElement(RemoteWebDriver.java:365) at org.openqa.selenium.remote.RemoteWebDriver.findElement(RemoteWebDriver.java:357) at com.pages.CreateCompanyPage.NewCompanyPage(CreateCompanyPage.java:34) at stepdefinitions.CreateCompanyPageSteps.user_is_on_home_page(CreateCompanyPageSteps.java:28) at ?.User is on New Company page(file:///C:/Users/sunee/eclipse-workspace/CucumberPOMSeries/src/test/resources/AppFeatures/NewCompany.feature:9) * Not displayable characters are replaced by '?'. </pre>		
3	When User fills the details from the given sheetname "Company" and rownumber 3	SKIPPED	0.000 s
4	And Clicks on save button	SKIPPED	0.000 s
5	Then the company should be added	SKIPPED	0.000 s
	AFTER - AppHooks.ApplicationHooks.tearDown(io.cucumber.java.Scenario)	PASSED	0.147 s
	New_Campany_addition_with_different_set_of_data		
			

New Campany addition with different set of data

FAILED DURATION - 8.854 s / 12:38:18.069 pm // 12:38:26.923 pm / New Company Feature		Steps Total - 5 Pass - 1 Fail - 1 Skip - 3	
--	--	--	---

#	Step / Hook Details	Status	Duration
1	Given user has already logged into the application	PASSED	7.707 s

#	Step / Hook Details	Status	Duration				
	<table><tr><td>username</td><td>password</td></tr><tr><td>suneethav</td><td>Secure#12</td></tr></table>	username	password	suneethav	Secure#12		
username	password						
suneethav	Secure#12						
2	<div>Given User is on New Company page</div> <div>org.openqa.selenium.NoSuchElementException: no such element: Unable to locate element: {"method":"xpath","selector":"//a[@title='Companies']"} (Session info: chrome=108.0.5359.125) For documentation on this error, please visit: https://selenium.dev/exceptions/#no_such_element Build info: version: '4.5.3', revision: '4b786a1e430' System info: os.name: 'Windows 11', os.arch: 'amd64', os.version: '10.0', java.version: '18.0.1.1' Driver info: org.openqa.selenium.chrome.ChromeDriver Command: [88b720e4b3d021d6d07e365b0412f5fd, findElement {using=xpath, value=//a[@title='Companies']}] Capabilities {acceptInsecureCerts: false, browserName: chrome, browserVersion: 108.0.5359.125, chrome: {chromedriverVersion: 108.0.5359.71 (1e0e3868ee06..., userDataDir: C:\Users\sunee\AppData\Loca...}, goog:chromeOptions: {debuggerAddress: localhost:52438}, networkConnectionEnabled: false, pageLoadStrategy: normal, platformName: WINDOWS, proxy: Proxy(), se.cdp: ws://localhost:52438/devtoo..., se.cdpVersion: 108.0.5359.125, setWindowRect: true, strictFileInteractability: false, timeouts: {implicit: 0, pageLoad: 300000, script: 30000}, unhandledPromptBehavior: dismiss and notify, webauthn:extension:credBlob: true, webauthn:extension:largeBlob: true, webauthn:virtualAuthenticators: true} Session ID: 88b720e4b3d021d6d07e365b0412f5fd at java.base/jdk.internal.reflect.DirectConstructorHandleAccessor.newInstance(DirectConstructorHandleAccessor.java:67) at java.base/java.lang.reflect.Constructor.newInstanceWithCaller(Constructor.java:499) at java.base/java.lang.reflect.Constructor.newInstance(Constructor.java:483) at org.openqa.selenium.remote.codec.w3c.W3CHttpResponseCodec.createException(W3CHttpResponseCodec.java:200) at org.openqa.selenium.remote.codec.w3c.W3CHttpResponseCodec.decode(W3CHttpResponseCodec.java:133) at org.openqa.selenium.remote.codec.w3c.W3CHttpResponseCodec.decode(W3CHttpResponseCodec.java:53) at org.openqa.selenium.remote.HttpCommandExecutor.execute(HttpCommandExecutor.java:184) at org.openqa.selenium.remote.service.DriverCommandExecutor.invokeExecute(DriverCommandExecutor.java:167) at org.openqa.selenium.remote.service.DriverCommandExecutor.execute(DriverCommandExecutor.java:142) at org.openqa.selenium.remote.RemoteWebDriver.execute(RemoteWebDriver.java:541) at org.openqa.selenium.remote.ElementLocation\$ElementFinder\$2.findElement(ElementLocation.java:162) at org.openqa.selenium.remote.ElementLocation.findElement(ElementLocation.java:60) at org.openqa.selenium.remote.RemoteWebDriver.findElement(RemoteWebDriver.java:365) at org.openqa.selenium.remote.RemoteWebDriver.findElement(RemoteWebDriver.java:357) at com.pages.CreateCompanyPage.NewCompanyPage(CreateCompanyPage.java:34) at stepdefinitions.CreateCompanyPageSteps.user_is_on_home_page(CreateCompanyPageSteps.java:28) at ?.User is on New Company page(file:///C:/Users/sunee/eclipse-workspace/CucumberPOMSeries/src/test/resources/AppFeatures/NewCompany.feature:9) * Not displayable characters are replaced by '?'. </div>	FAILED	0.012 s				
3	When User fills the details from the given sheetname "Company" and rownumber 4	SKIPPED	0.000 s				
4	And Clicks on save button	SKIPPED	0.001 s				
5	Then the company should be added	SKIPPED	0.000 s				
	AFTER - AppHooks.ApplicationHooks.tearDown(io.cucumber.java.Scenario)	PASSED	0.142 s				
	New_Campany_addition_with_different_set_of_data						

#	Step / Hook Details	Status	Duration
			