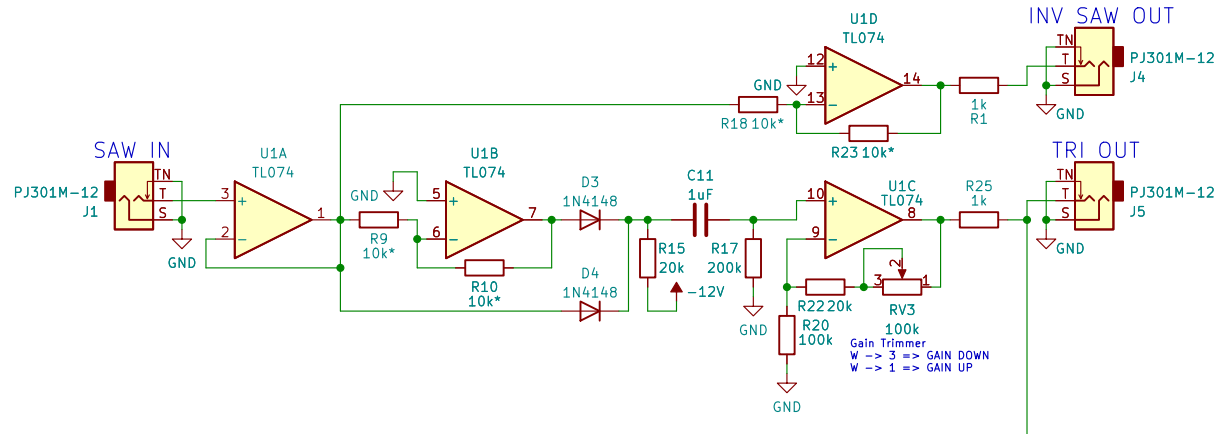


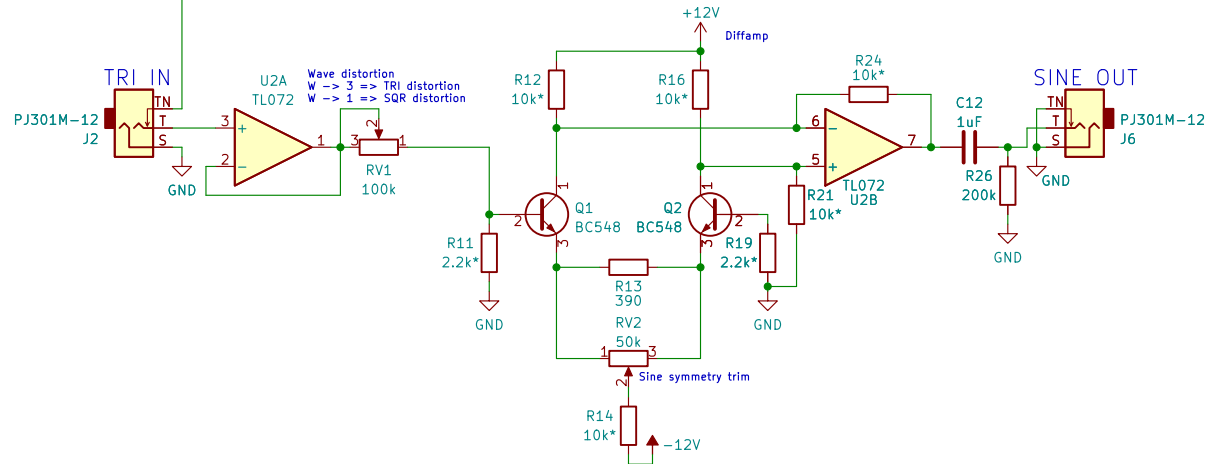
# SAW to TRI wave converter

Based on design by Ray Wilson (musicfromouterspace.com)

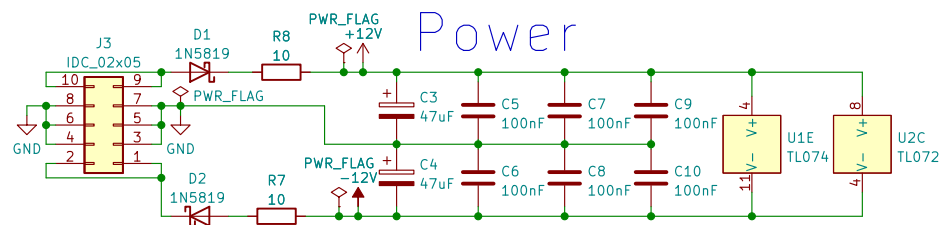


# TRI to SINE wave converter

Based on design by Eddy Bergman (eddybergman.com)



# Power



[https://github.com/sunfl0w/RW\\_EM](https://github.com/sunfl0w/RW_EM)  
Licensed under CERN-OHL-S v2+

Sheet: /  
File: RW\_EM\_WS\_A.kicad\_sch

**Title: RW\_EM\_WS\_A**

Size: A4 Date: 2022-10-26

KiCad E.D.A. kicad (6.0.8)

**Rev: 2022-10-26**

Id: 1/1