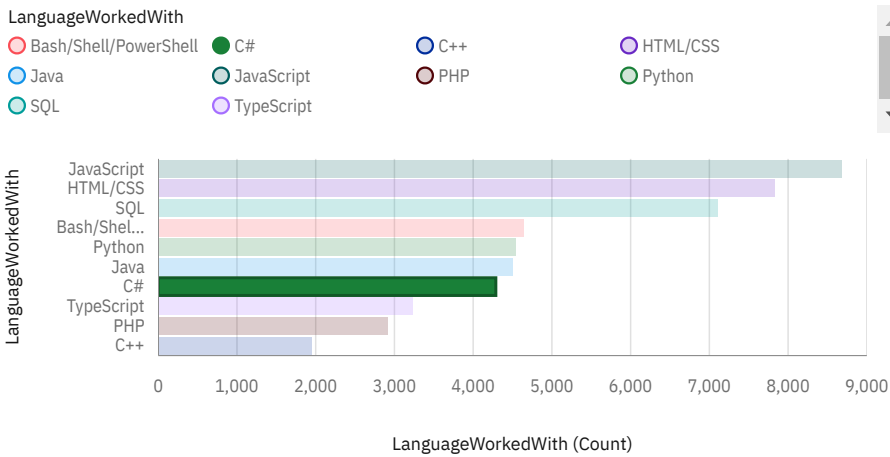
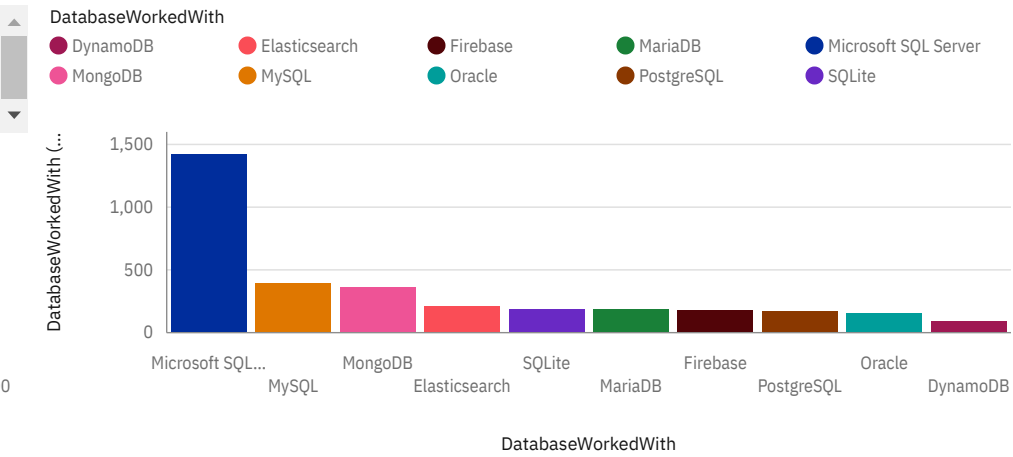


Current Technology Usage

Top 10 Language Worked With



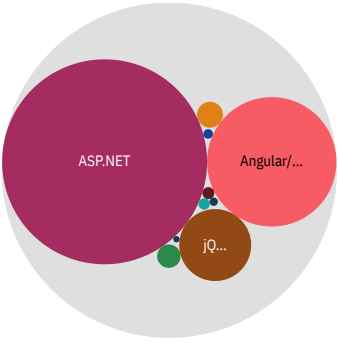

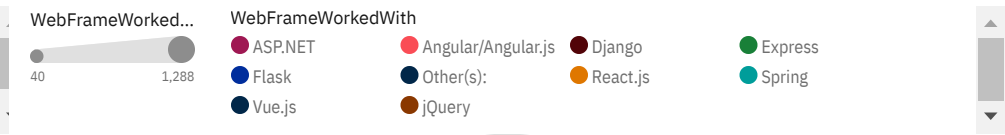
Top 10 Database Worked With



Top 10 Platform Worked With

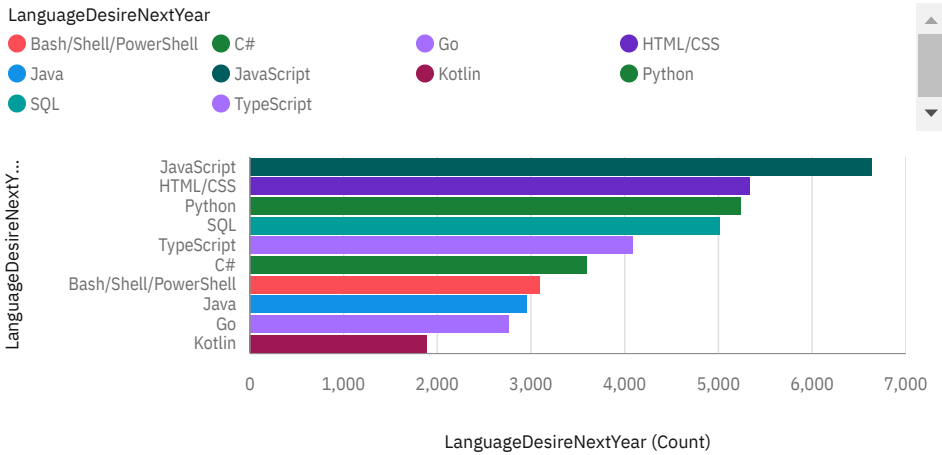


Top 10 WebFrame Worked With

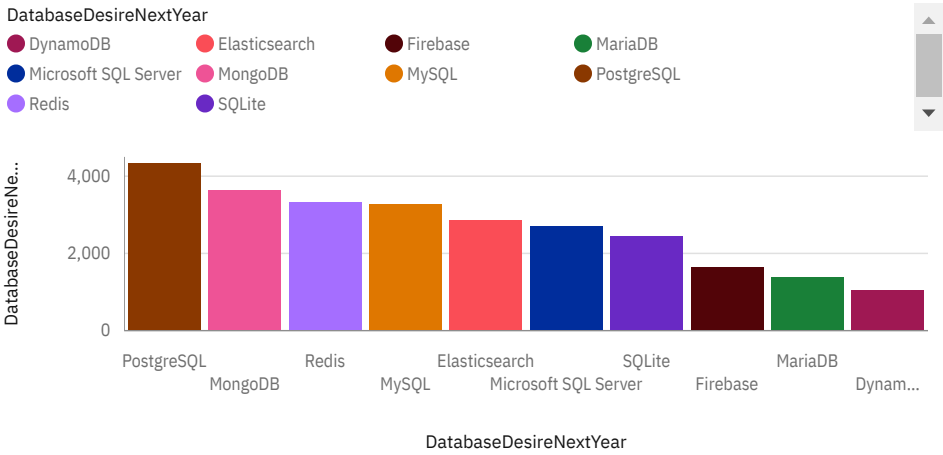


Future Technology Trend

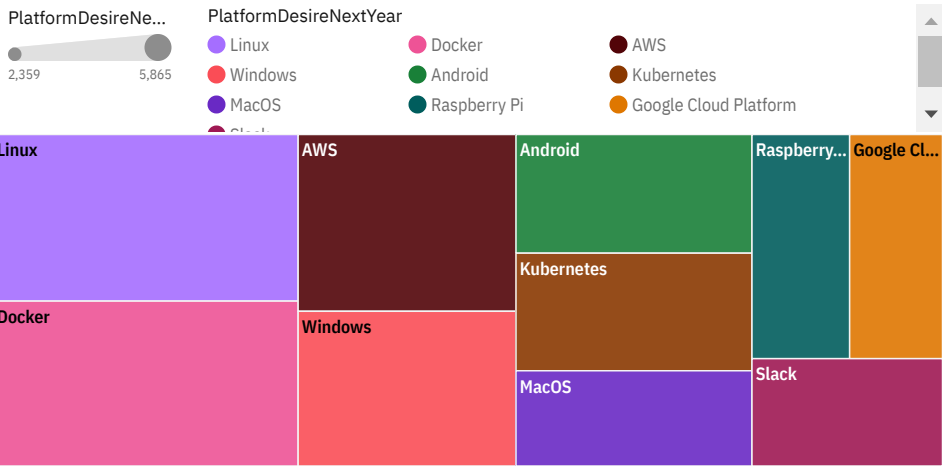
Top 10 Language Desire Next Year



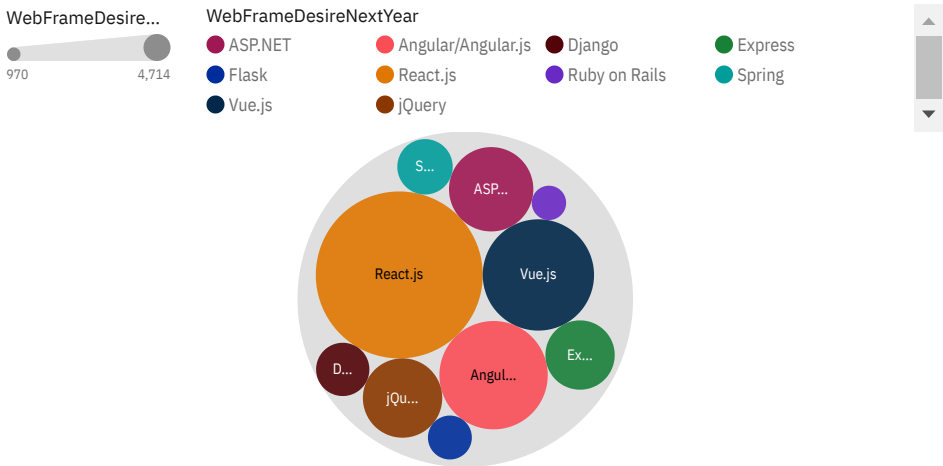
Top 10 Database Desire Next Year



Top 10 Platform Desire Next Year



Top 10 Web Frame Desire Next Year

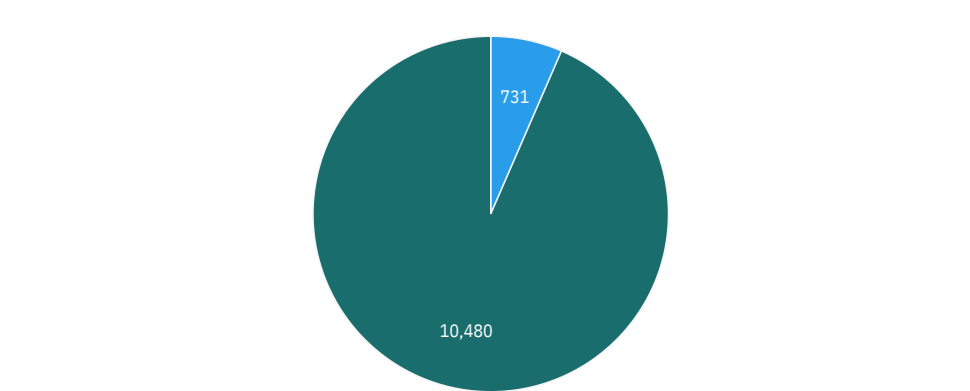


Demographics

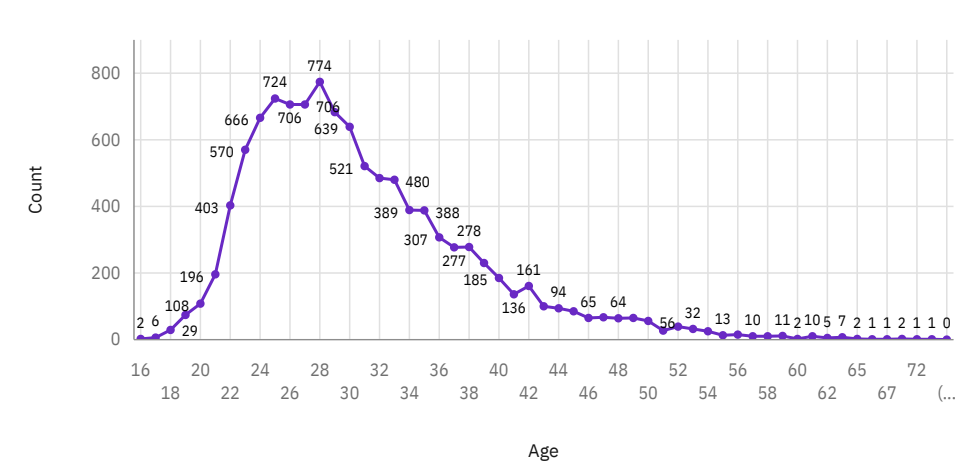
Respondent classified by Gender

Gender

● Woman ● Man



Respondent Count by Age



Respondent Count for Country

Country (Count)



Respondent Count by Gender, classified by Formal Education Level

EdLevel

● (no value)
 ● Some college/university study wit...
 ● Secondary school (e.g. American ...

● Professional degree (JD, MD, etc.) ● Primary/elementary school ● Other doctoral degree (Ph.D, Ed.D....)

● Master's degree (MA, MS, M.Eng., ...) ● I never completed any formal edu... ● Bachelor's degree (BA, BS, B.Eng., ...)

 American Library of Medicine

 American Library of Medicine

 American Library of Medicine

 American Library of Medicine

 American Library of Medicine

 American Library of Medicine

 American Library of Medicine

 American Library of Medicine

 American Library of Medicine

 American Library of Medicine

 American Library of Medicine

 American Library of Medicine

 American Library of Medicine

 American Library of Medicine

 American Library of Medicine

 American Library of Medicine

 American Library of Medicine

 American Library of Medicine

 American Library of Medicine

 American Library of Medicine

 American Library of Medicine

 American Library of Medicine

 American Library of Medicine

 American Library of Medicine

Age Group	Percentage
18-24	10%
25-34	15%
35-44	5%
45-54	2%
55-64	35%
65-74	40%
75-84	5%
85+	2%

● (no value)
 ● Some college/university study wit...
 ● Secondary school (e.g. American ...

● Professional degree (JD, MD, etc.) ● Primary/elementary school ● Other doctoral degree (Ph.D, Ed.D....)

● Master's degree (MA, MS, M.Eng., ...) ● I never completed any formal edu... ● Bachelor's degree (BA, BS, B.Eng., ...)

 American Library of Medicine

 American Library of Medicine

 American Library of Medicine

 American Library of Medicine

 American Library of Medicine

 American Library of Medicine

 American Library of Medicine

 American Library of Medicine

 American Library of Medicine

 American Library of Medicine

 American Library of Medicine

 American Library of Medicine

 American Library of Medicine

 American Library of Medicine

 American Library of Medicine

 American Library of Medicine

 American Library of Medicine

 American Library of Medicine

 American Library of Medicine

 American Library of Medicine

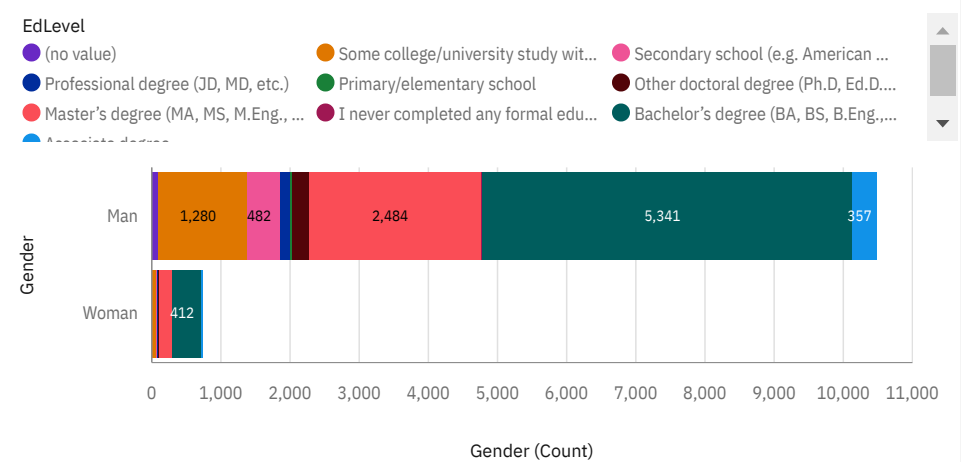
 American Library of Medicine

 American Library of Medicine

 American Library of Medicine

 American Library of Medicine

Age Group	Percentage
18-24	10%
25-34	15%
35-44	5%
45-54	2%
55-64	35%
65-74	40%
75-84	5%
85+	2%



Gender (Count)