

ATTRITION DASHBOARD

Human Resources

Research &
Development

Sales

Attrition by Gender

Male

Female

Count of Employees

1470

Total Attrition

237

Attrition Rate

16.1%

Average Age

37

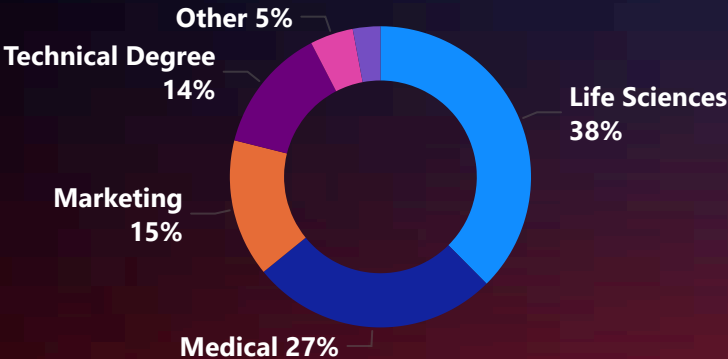
Average M Income

6.5K

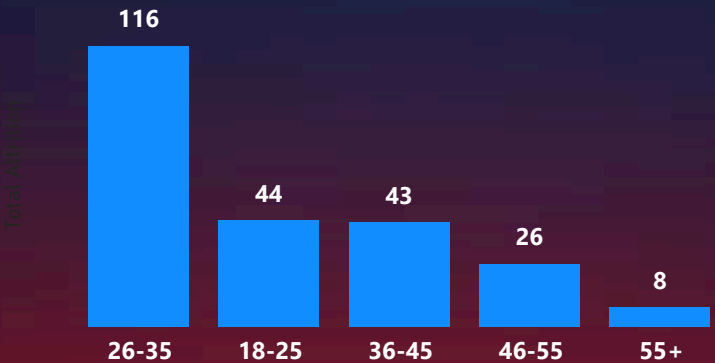
Average Year At Comp

7

Attrition by Education Field



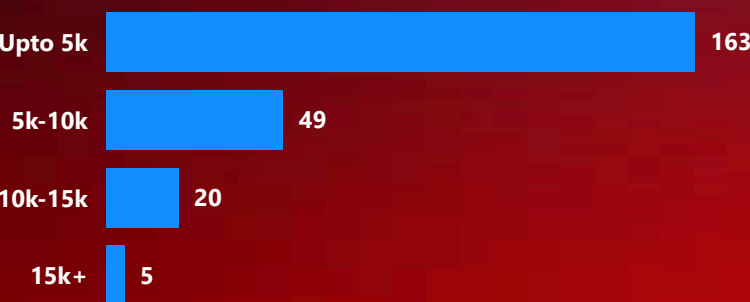
Attrition by Age



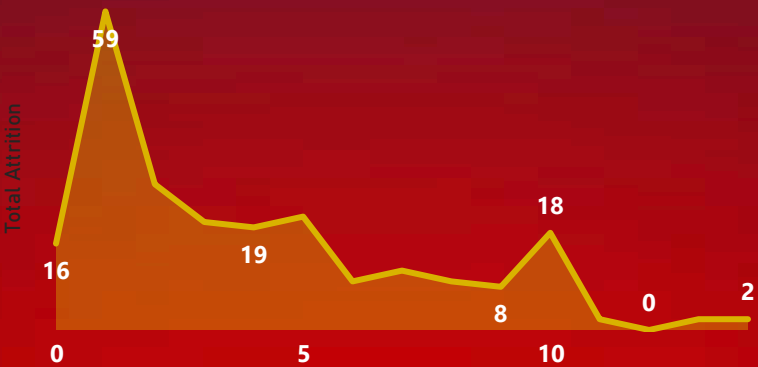
Attrition By Job role and satisfaction

JobRole	1	2	3	4	Total
Healthcare Representative	2	2	1	4	9
Human Resources	5	2	3	2	12
Laboratory Technician	20	8	21	13	62
Manager	1	2	1	1	5
Manufacturing Director	2	2	4	2	10
Research Director	0	1	1	0	2
Research Scientist	13	10	15	9	47
Sales Executive	16	9	18	14	57
Sales Representative	7	10	9	7	33
Total	66	46	73	52	237

Attrition by Salary Slab



Attrition by Years at Company



Attrition by Job Role

