



Results

-25%

-25%

-25%

-25%

-25%

-25%

-25%

-25%

-25%

-25%

-25%

-25%

-20%

[2012](#) [2013](#) [2014](#) [2015](#) [2016](#) [2017](#) [2018](#) [2019](#) [2020](#) [2021](#) [2022](#) [2023](#) [2024](#) [2025](#)






Opening Round




MCH	VENUE	HOME	ODDS	LINE	SCORE	AWAY	ODDS	LINE	SCORE	GOALS
	SCG	SYD	\$2.00	3.5	11.10.76	HAW	\$1.85	-3.5	14.12.96	3: Joel Amartey, Will I
	ES	GWS	\$2.18	5.5	15.14.104	COL	\$1.72	-5.5	6.16.52	2: Brody Mihocek, Ca Brown, Darcy Jones, I Callaghan, Jamie Elli Gruzewski, Xavier O'H

Round 1





MCH	VENUE	HOME	ODDS	LINE	SCORE	AWAY	ODDS	LINE	SCORE	GOALS
	MCG	RIC	\$11.00	48.5	13.4.82	CAR	\$1.05	-48.5	9.15.69	2: Jack Ross, Sam Lalor, Seth Campbell, Toby Nankervis
	MCG	HAW	\$1.30	-22.5	17.9.111	ESS	\$3.60	22.5	12.13.85	3: Dylan Moore, Nick Watson 36: Jye Caldwell
	GMHBA	GEE	\$1.42	-16.5	23.9.147	FRE	\$3.00	16.5	10.9.69	4: Jeremy Cameron, Murphy Reid 32: Bailey Smith
	SCG	SYD	\$2.18	4.5	12.10.82	BRL	\$1.72	-4.5	12.14.86	4: Zac Bailey 27: Jarrod Berry, Josh D
	MRVL	WBD	\$1.36	-20.5	17.11.113	NTH	\$3.30	20.5	14.13.97	5: Nick Larkey 31: Harry Sheezel
	MCG	COL	\$1.58	-8.5	21.10.136	PTA	\$2.45	8.5	6.9.45	4: Tim Membrey 35: Connor Rozee
	AO	ADE	\$1.30	-21.5	21.9.135	STK	\$3.70	21.5	10.12.72	4: Darcy Fogarty 34: Jack Macrae
	MCG	MEL	\$2.35	8.5	11.8.74	GWS	\$1.63	-8.5	11.11.77	3: Stephen Coniglio, Toby Greene 35: Tom Green
	OS	WCE	\$2.45	9.5	7.7.49	GCS	\$1.58	-9.5	20.16.136	6: Ben King 36: Noah Anderson

Round 2









MCH	VENUE	HOME	ODDS	LINE	SCORE	AWAY	ODDS	LINE	SCORE	GOALS	DISPOSALS
	MCG	CAR	\$2.90	15.5	8.12.60	HAW	\$1.44	-15.5	12.8.80	3: Mabior Chol	32: Jai Newcombe
	MCG	WBD	\$3.20	14.5	10.10.70	COL	\$1.38	-14.5	10.16.76	4: Sam Darcy	39: Nick Daicos
	MCG	ESS	\$2.80	13.5	15.10.100	ADE	\$1.47	-13.5	25.11.161	4: Ben Keays, Josh Rachele, Zach Merrett	36: Zach Merrett
	AO	PTA	\$1.12	-40.5	21.14.140	RIC	\$6.75	40.5	9.14.68	4: Mitch Georgiades	39: Connor Rozee
	MRVL	STK	\$3.50	20.5	15.8.98	GEE	\$1.33	-20.5	13.13.91	4: Jack Higgins	35: Jack Macrae

MCH	VENUE	HOME	ODDS	LINE	SCORE	AWAY	ODDS	LINE	SCORE	GOALS	DISPOSALS
	G	BRL	\$1.02	-62.5	14.10.94	WCE	\$21.00	62.5	11.9.75	3: Callum Ah Chee, Liam Ryan, Logan Morris	35: Lachie Neale
	MRVL	NTH	\$3.10	16.5	19.11.125	MEL	\$1.40	-16.5	9.12.66	4: Cameron Zurhaar	36: Clayton Oliver
	OS	FRE	\$1.70	-5.5	9.11.65	SYD	\$2.22	5.5	9.14.68	4: Josh Treacy	32: Jaeger O'Meara

Round 3










MCH	VENUE	HOME	ODDS	LINE	SCORE	AWAY	ODDS	LINE	SCORE	GOALS	DISPOSALS
	MRVL	ESS	\$2.25	6.5	9.18.72	PTA	\$1.68	-6.5	8.12.60	2: Darcy Byrne-Jones, Mitch Georgiades, Nate Caddy, Sam Draper	34: Zach Merrett
	MRVL	CAR	\$1.97	1.5	11.9.75	WBD	\$1.87	-1.5	12.11.83	5: Brodie Kemp	31: Sam Davidson
	MCG	MEL	\$2.15	4.5	8.14.62	GCS	\$1.75	-4.5	18.12.120	4: Ben King	36: Matt Rowell
	MRVL	STK	\$1.24	-27.5	20.15.135	RIC	\$4.25	27.5	7.11.53	4: Mitch Owens	40: Jack Sinclair
	UTAS	HAW	\$1.54	-10.5	10.16.76	GWS	\$2.50	10.5	9.10.64	4: Jesse Hogan	34: Lachie Whitfield
	G	BRL	\$1.44	-14.5	10.10.70	GEE	\$2.90	14.5	9.7.61	2: Patrick Dangerfield	33: Will Ashcroft
	AO	ADE	\$1.14	-41.5	17.12.114	NTH	\$6.25	41.5	12.6.78	4: Nick Larkey, Taylor Walker	33: Caleb Daniel
	OS	WCE	\$4.25	25.5	10.8.68	FRE	\$1.24	-25.5	15.16.106	4: Jye Amiss	35: Caleb Serong

Round 4



MCH	VENUE	HOME	ODDS	LINE	SCORE	AWAY	ODDS	LINE	SCORE	GOALS	DISPOSALS
	MCG	COL	\$1.42	-14.5	8.15.63	CAR	\$3.00	14.5	6.10.46	2: George Hewett, Jordan De Goey, Lachie Schultz, Oliver Hollands	31: Josh Daicos, Sam W
	GMHBA	GEE	\$1.22	-28.5	12.13.85	MEL	\$4.50	28.5	6.10.46	3: Patrick Dangerfield	30: Clayton Oliver, Zach Guthrie
	PFS	GCS	\$1.75	-4.5	13.13.91	ADE	\$2.15	4.5	14.6.90	5: Riley Thilthorpe	31: Jordan Dawson
	MCG	RIC	\$10.00	47.5	13.12.90	BRL	\$1.07	-47.5	18.10.118	3: Charlie Cameron, Zac Bailey	42: Lachie Neale
	MRVL	NTH	\$2.22	4.5	8.4.52	SYD	\$1.70	-4.5	18.9.117	4: Joel Amartey, Will Hayward	34: Harry Sheezel
	ES	GWS	\$1.02	-65.5	20.12.132	WCE	\$21.00	65.5	7.9.51	9: Jesse Hogan	37: Tom Green
	AO	PTA	\$1.50	-12.5	10.12.72	STK	\$2.68	12.5	13.11.89	3: Jack Higgins, Jason Horne-Francis, Mitch Georgiades, Ollie Lord	30: Zak Butters
	OS	FRE	\$1.65	-7.5	15.7.97	WBD	\$2.30	7.5	12.9.81	5: Sam Darcy	38: Caleb Serona










Round 5







MCH	VENUE	HOME	ODDS	LINE	SCORE	AWAY	ODDS	LINE	SCORE	GOALS	DISPOSALS
	AO	ADE	\$1.45	-14.5	15.10.100	GEE	\$2.85	14.5	18.11.119	4: Darcy Fogarty, Jeremy Cameron, Patrick Dangerfield	35: Bailey Smith
	AO	COL	\$1.70	-4.5	16.13.109	SYD	\$2.22	4.5	12.6.78	3: Bobby Hill, Brody Mihocek, Hayden McLean, Jamie Elliott	34: Nick Daicos
	BP	NTH	\$4.50	26.5	13.11.89	GCS	\$1.22	-26.5	21.15.141	5: Ben King	32: Caleb Daniel
	AO	CAR	\$1.12	-40.5	17.19.121	WCE	\$6.75	40.5	6.14.50	4: Corey Durdin	39: George Hewett
	NOR	WBD	\$2.62	12.5	14.13.97	BRL	\$1.52	-12.5	18.10.118	5: Eric Hipwood	32: Hugh McCluggage
	AO	MEL	\$1.90	-1.5	8.9.57	ESS	\$1.95	1.5	15.6.96	4: Jye Menzie	37: Zach Merrett
	BP	RIC	\$8.00	42.5	7.5.47	FRE	\$1.10	-42.5	16.12.108	6: Josh Treacy	33: Jacob Hopper
	NOR	STK	\$2.68	12.5	12.10.82	GWS	\$1.50	-12.5	16.14.110	5: Toby Greene	33: Lachie Ash
	AO	PTA	\$2.85	15.5	18.13.121	HAW	\$1.45	-15.5	14.7.91	6: Jack Gunston	33: Zak Butters

Round 6

MCH	VENUE	HOME	ODDS	LINE	SCORE	AWAY	ODDS	LINE	SCORE	GOALS	DISPOSALS
	G	BRL	\$1.54	-10.5	7.11.53	COL	\$2.55	10.5	16.9.105	3: Daniel McStay	38: Nick Daicos
	MRVL	NTH	\$3.10	17.5	11.5.71	CAR	\$1.40	-17.5	24.9.153	4: Charlie Curnow, Zac Williams	34: George Hewett

MCH	VENUE	HOME	ODDS	LINE	SCORE	AWAY	ODDS	LINE	SCORE	GOALS	DISPOSALS
	OS	<u>WCE</u>	\$3.50	21.5	11.9.75	<u>ESS</u>	\$1.33	-21.5	11.11.77	6: Peter Wright	26: Nic Martin, Zach Merre
	MCG	<u>MEL</u>	\$3.35	19.5	16.11.107	<u>FRE</u>	\$1.35	-19.5	14.13.97	5: Kysaiah Pickett	33: Andrew Brayshaw
	AO	<u>ADE</u>	\$1.52	-11.5	7.10.52	<u>GWS</u>	\$2.62	11.5	4.10.34	2: Taylor Walker	39: Lachie Whitfield
	MRVL	<u>RIC</u>	\$9.00	43.5	12.8.80	<u>GCS</u>	\$1.08	-43.5	9.15.69	3: Ben Long	35: Tim Taranto
	SCG	<u>SYD</u>	\$1.56	-10.5	10.17.77	<u>PTA</u>	\$2.50	10.5	13.7.85	3: Aaron Francis, Mitch Georgiades, Willie Rioli	30: Matt Roberts
	MRVL	<u>WBD</u>	\$1.56	-10.5	18.19.127	<u>STK</u>	\$2.50	10.5	8.8.56	3: Aaron Naughton, Jack Higgins, Mitch Owens, Rhylee West	32: Bailey Dale, Ryley Sane
	MCG	<u>GEE</u>	\$1.93	1.5	12.14.86	<u>HAW</u>	\$1.93	-1.5	11.13.79	3: Jack Gunston, Mabior Chol, Patrick Dangerfield, Shaun Mannagh	29: Karl Amon










Round 7

MCH	VENUE	HOME	ODDS	LINE	SCORE	AWAY	ODDS	LINE	SCORE	GOALS	DISPOSALS
	MCG	<u>MEL</u>	\$1.33	-21.5	12.11.83	<u>RIC</u>	\$3.50	21.5	9.9.63	3: Tom Lynch	34: Christian Salem
	MCG	<u>COL</u>	\$1.25	-24.5	16.11.107	<u>ESS</u>	\$4.15	24.5	10.6.66	5: Jamie Elliott	36: Josh Daicos
	OS	<u>FRE</u>	\$1.72	-4.5	12.13.85	<u>ADE</u>	\$2.18	4.5	9.13.67	3: Riley Thilthorpe	37: Andrew Brayshaw
	MRVL	<u>STK</u>	\$2.85	14.5	11.7.73	<u>BRL</u>	\$1.45	-14.5	17.16.118	4: Eric Hipwood	35: Will Ashcroft
	AO	<u>PTA</u>	\$1.11	-40.5	14.13.97	<u>NTH</u>	\$7.25	40.5	13.10.88	3: Darcy Byrne-Jones, Paul Curtis	30: Harry Sheezel
	CGMO	<u>GWS</u>	\$1.54	-10.5	12.9.81	<u>WBD</u>	\$2.55	10.5	17.11.113	4: James Harnes	31: Lachie Ash
	PFS	<u>GCS</u>	\$1.42	-15.5	17.15.117	<u>SYD</u>	\$3.00	15.5	12.7.79	5: Ben King	30: John Noble
	MCG	<u>CAR</u>	\$2.30	7.5	14.10.94	<u>GEE</u>	\$1.65	-7.5	12.4.76	4: Jeremy Cameron	30: Sam Walsh
	MRVL	<u>HAW</u>	\$1.03	-56.5	18.16.124	<u>WCE</u>	\$15.00	56.5	11.8.74	4: Jack Gunston	29: Josh Battle

Round 8

MCH	VENUE	HOME	ODDS	LINE	SCORE	AWAY	ODDS	LINE	SCORE	GOALS	DISPOSALS
	MRVL	<u>ESS</u>	\$1.33	-20.5	9.11.65	<u>NTH</u>	\$3.50	20.5	9.8.62	3: Archie Perkins	35: Zach Merrett
	MRVL	<u>STK</u>	\$2.68	10.5	14.10.94	<u>FRE</u>	\$1.50	-10.5	5.3.33	4: Cooper Sharman	38: Jack Macrae
	MARS	<u>WBD</u>	\$1.30	-21.5	20.11.131	<u>PTA</u>	\$3.70	21.5	5.11.41	3: Aaron Naughton, Marcus Bontempelli, Tim English	31: Bailey Dale
	AO	<u>ADE</u>	\$1.54	-11.5	16.14.110	<u>CAR</u>	\$2.55	11.5	7.8.50	3: Jordan Dawson	29: Izak Rankine
	MCG	<u>COL</u>	\$1.45	-13.5	12.15.87	<u>GEE</u>	\$2.85	13.5	13.12.90	4: Brody Mihocek	30: Sam Banks
	OS	<u>WCE</u>	\$2.75	12.5	11.10.76	<u>MEL</u>	\$1.48	-12.5	16.12.108	3: Daniel Turner, Elijah Hewett, Jake Waterman	35: Max Gawn
	SCG	<u>SYD</u>	\$2.18	5.5	12.15.87	<u>GWS</u>	\$1.72	-5.5	10.13.73	3: Jake Stringer	34: Tom Green
	MCG	<u>HAW</u>	\$1.06	-47.5	16.13.109	<u>RIC</u>	\$10.50	47.5	6.8.44	3: Jack Gunston, Nick Watson	33: Josh Battle
	G	<u>BRL</u>	\$1.50	-12.5	9.12.66	<u>GCS</u>	\$2.68	12.5	7.7.49	3: Callum Ah Chee, Charlie Cameron	34: Will Ashcroft










Round 9

MCH	VENUE	HOME	ODDS	LINE	SCORE	AWAY	ODDS	LINE	SCORE	GOALS	DISPOSALS
	MRVL	<u>ESS</u>	\$2.30	7.5	11.5.71	<u>SYD</u>	\$1.65	-7.5	8.15.63	3: Nate Caddy	38: Nic Martin
	TIO	<u>GCS</u>	\$1.80	-2.5	15.16.106	<u>WBD</u>	\$2.05	2.5	14.12.96	3: Ben King, Matthew Kennedy	35: Tom Liberatore
	GMHBA	<u>GEE</u>	\$1.40	-16.5	14.17.101	<u>GWS</u>	\$3.00	16.5	16.9.105	7: Jesse Hogan	37: Tom Green
	NS	<u>NTH</u>	\$7.50	41.5	10.11.71	<u>BRL</u>	\$1.09	-41.5	10.11.71	3: Cam Rayner, Eric Hipwood	39: Dayne Zorko
	OS	<u>FRE</u>	\$2.10	3.5	12.11.83	<u>COL</u>	\$1.77	-3.5	15.7.97	6: Jamie Elliott	34: Andrew Brayshaw
	MCG	<u>STK</u>	\$2.45	8.5	9.8.62	<u>CAR</u>	\$1.58	-8.5	11.11.77	3: Charlie Curnow, Harry McKay	30: Nasiah Wanganeen-Milera
	MCG	<u>MEL</u>	\$4.15	23.5	7.14.56	<u>HAW</u>	\$1.25	-23.5	13.13.91	3: Harvey Langford, Jack Gunston	28: Jake Bowey, James Worpel
	AO	<u>PTA</u>	\$3.20	16.5	12.12.84	<u>ADE</u>	\$1.38	-16.5	13.11.89	3: Darcy Fogarty, Jeremy Finlayson, Riley Thilthorpe	33: Zak Butters
	MCG	<u>RIC</u>	\$1.44	-14.5	11.15.81	<u>WCE</u>	\$2.80	14.5	11.13.79	3: Jamie Cripps	28: Sam Banks








Round 10

MCH	VENUE	HOME	ODDS	LINE	SCORE	AWAY	ODDS	LINE	SCORE	GOALS	DISPOSALS
	TIO	<u>GCS</u>	\$1.60	-8.5	16.8.104	<u>HAW</u>	\$2.40	8.5	15.6.96	4: Ben Long	36: John Noble
	SCG	<u>SYD</u>	\$1.63	-7.5	11.12.78	<u>CAR</u>	\$2.35	7.5	9.8.62	3: Charlie Curnow	38: Isaac Heeney
	MCG	<u>COL</u>	\$1.50	-11.5	11.12.78	<u>ADE</u>	\$2.68	11.5	10.8.68	4: Darcy Fogarty	29: Josh Daicos
	AO	<u>PTA</u>	\$2.40	8.5	5.9.39	<u>GEE</u>	\$1.60	-8.5	17.13.115	7: Jeremy Cameron	32: Connor Rozee
	ES	<u>GWS</u>	\$1.33	-19.5	8.13.61	<u>FRE</u>	\$3.50	19.5	13.17.95	3: Michael Frederick, Shai Bolton	36: Caleb Serong
	MRVL	<u>WBD</u>	\$1.24	-25.5	18.19.127	<u>ESS</u>	\$4.25	25.5	5.6.36	4: Rhylee West	49: Bailey Dale
	MCG	<u>RIC</u>	\$2.50	10.5	11.8.74	<u>NTH</u>	\$1.54	-10.5	12.6.78	4: Cameron Zurhaar	30: Tim Taranto
	G	<u>BRL</u>	\$1.14	-33.5	13.10.88	<u>MEL</u>	\$5.75	33.5	14.15.99	4: Darcy Gardiner, Jake Melksham	31: Christian Petracca
	OS	<u>WCE</u>	\$3.20	18.5	16.12.108	<u>STK</u>	\$1.36	-18.5	12.8.80	5: Jack Higgins	38: Jack Sinclair








Round 11

MCH	VENUE	HOME	ODDS	LINE	SCORE	AWAY	ODDS	LINE	SCORE	GOALS	DISPOSALS
	GMHBA	<u>GEE</u>	\$1.83	-2.5	20.7.127	<u>WBD</u>	\$2.02	2.5	16.17.113	6: Jeremy Cameron	33: Bailey Smith, Max Ho
	MCG	<u>ESS</u>	\$1.27	-24.5	11.15.81	<u>RIC</u>	\$4.00	24.5	8.10.58	3: Angus Clarke	37: Zach Merrett
	MRVL	<u>CAR</u>	\$1.60	-8.5	12.10.82	<u>GWS</u>	\$2.40	8.5	17.8.110	4: Jesse Hogan	30: Sam Docherty
	MCG	<u>HAW</u>	\$1.47	-13.5	8.12.60	<u>BRL</u>	\$2.80	13.5	14.9.93	4: Callum Ah Chee	33: Dayne Zorko
	MRVL	<u>NTH</u>	\$4.15	25.5	9.9.63	<u>COL</u>	\$1.25	-25.5	15.18.108	5: Jamie Elliott	38: Nick Daicos
	OS	<u>FRE</u>	\$1.33	-19.5	15.10.100	<u>PTA</u>	\$3.50	19.5	7.9.51	4: Murphy Reid	33: Ollie Wines
	AO	<u>ADE</u>	\$1.05	-51.5	19.14.128	<u>WCE</u>	\$11.00	51.5	8.14.62	5: Josh Rachele	27: Jordan Dawson, Ror
	MCG	<u>MEL</u>	\$1.87	-1.5	19.17.131	<u>SYD</u>	\$1.97	1.5	12.6.78	5: Kysaiah Pickett	31: Christian Salem, Cla Oliver, Ed Langdon
	MRVL	<u>STK</u>	\$2.68	12.5	8.13.61	<u>GCS</u>	\$1.50	-12.5	12.8.80	3: Ben Long, Cooper Sharman	36: Nasiah Wanganeen Milera, Noah Anderson








Round 12

MCH	VENUE	HOME	ODDS	LINE	SCORE	AWAY	ODDS	LINE	SCORE	GOALS	DISPOSALS
	G	<u>BRL</u>	\$1.06	-44.5	13.12.90	<u>ESS</u>	\$10.50	44.5	11.6.72	3: Kai Lohmann	41: Hugh McCluggage
	MCG	<u>COL</u>	\$1.63	-8.5	16.11.107	<u>HAW</u>	\$2.35	8.5	8.8.56	5: Jamie Elliott	32: Nick Daicos
	PFS	<u>GCS</u>	\$1.38	-16.5	9.10.64	<u>FRE</u>	\$3.20	16.5	11.9.75	3: Patrick Voss, Sam Handers, Shai Bolton	39: Noah Anderson
	ES	<u>GWS</u>	\$1.06	-46.5	12.8.80	<u>RIC</u>	\$10.50	46.5	10.17.77	3: Callum M. Brown	36: Lachie Ash
	SCG	<u>SYD</u>	\$2.45	8.5	5.11.41	<u>ADE</u>	\$1.58	-8.5	21.5.131	3: Ben Keays, Josh Rachele	27: Justin McInerney
	TP	<u>MEL</u>	\$1.48	-13.5	7.21.63	<u>STK</u>	\$2.75	13.5	14.7.91	4: Dan Butler	31: Callum Wilkie
	OS	<u>WCE</u>	\$10.00	44.5	11.7.73	<u>GEE</u>	\$1.07	-44.5	17.14.116	5: Jeremy Cameron	38: Bailey Smith







Round 13

MCH	VENUE	HOME	ODDS	LINE	SCORE	AWAY	ODDS	LINE	SCORE	GOALS	DISPOSALS
	MRVL	<u>WBD</u>	\$1.33	-20.5	8.11.59	<u>HAW</u>	\$3.50	20.5	12.9.81	4: Mabior Chol	30: Bailey Dale
	AO	<u>ADE</u>	\$1.52	-10.5	10.8.68	<u>BRL</u>	\$2.62	10.5	8.15.63	3: Ben Keays, Josh Rachele	31: Will Ashcroft
	MCG	<u>RIC</u>	\$2.68	12.5	4.12.36	<u>SYD</u>	\$1.50	-12.5	11.14.80	3: James Jordon	34: Nick Blakey
	GMHBA	<u>GEE</u>	\$1.42	-15.5	9.7.61	<u>GCS</u>	\$3.00	15.5	5.7.37	4: Tyson Stengle	40: Max Holmes
	CGOM	<u>GWS</u>	\$1.33	-19.5	7.8.50	<u>PTA</u>	\$3.50	19.5	9.12.66	2: Jake Riccardi, Jesse Hogan, Willie Rioli	32: Zak Butters
	HO	<u>NTH</u>	\$1.68	-7.5	9.8.62	<u>WCE</u>	\$2.25	7.5	6.16.52	3: Paul Curtis	35: Colby McKercher
	MCG	<u>CAR</u>	\$1.38	-13.5	11.12.78	<u>ESS</u>	\$3.20	13.5	11.4.70	3: Peter Wright	32: Nic Martin, Sam Walsh
	MCG	<u>MEL</u>	\$4.25	23.5	10.11.71	<u>COL</u>	\$1.24	-23.5	11.6.72	3: Bayley Fritsch, Kysaiah Pickett	34: Josh Daicos








Round 14

MCH	VENUE	HOME	ODDS	LINE	SCORE	AWAY	ODDS	LINE	SCORE	GOALS	DISPOSALS
	MRVL	STK	\$4.15	24.5	8.12.60	WBD	\$1.25	-24.5	20.12.132	3: Aaron Naughton, Sam Darcy	36: Bailey Dale
	UTAS	HAW	\$1.87	-3.5	6.11.47	ADE	\$1.97	3.5	5.14.44	2: Ben Keays, Connor Macdonald, Jack Gunston	28: Jarman Impey
	G	BRL	\$1.20	-27.5	13.18.96	GWS	\$4.80	27.5	17.5.107	6: Jesse Hogan	33: Lachie Whitfield
	MCG	ESS	\$6.50	36.5	8.8.56	GEE	\$1.13	-36.5	23.13.151	6: Jeremy Cameron	41: Bailey Smith
	OS	NTH	\$6.50	36.5	10.7.67	FRE	\$1.13	-36.5	10.13.73	3: Nick Larkey, Patrick Voss	36: Caleb Serong
	AO	PTA	\$1.85	-1.5	14.9.93	MEL	\$2.00	1.5	9.14.68	7: Mitch Georgiades	32: Connor Rozee
	OS	WCE	\$4.00	23.5	7.10.52	CAR	\$1.27	-23.5	12.14.86	3: Bailey J. Williams, Lachie Fogarty, Mitch McGovern	35: George Hewett










Round 15

MCH	VENUE	HOME	ODDS	LINE	SCORE	AWAY	ODDS	LINE	SCORE	GOALS	DISPOSALS
	OS	FRE	\$1.13	-33.5	16.8.104	ESS	\$6.50	33.5	9.9.63	3: Josh Treacy, Luke Jackson	35: Caleb Serong
	GMHBA	GEE	\$1.36	-18.5	6.15.51	BRL	\$3.30	18.5	14.8.92	5: Logan Morris	33: Dayne Zorko
	MCG	CAR	\$1.25	-24.5	10.13.73	NTH	\$4.15	24.5	13.6.84	4: Mitch McGovern	34: Tom Powell
	AO	PTA	\$1.87	-3.5	7.10.52	SYD	\$1.97	3.5	9.17.71	3: Will Hayward	28: Isaac Heeney, Zak Butcher
	MRVL	COL	\$1.16	-29.5	16.12.108	STK	\$5.60	29.5	11.8.74	3: Mason Wood	35: Nasiah Wanganeen-Milera
	ES	GWS	\$1.91	-1.5	16.10.106	GCS	\$1.91	1.5	14.15.99	3: Aaron Cadman	42: Noah Anderson
	MRVL	WBD	\$1.04	-53.5	21.9.135	RIC	\$13.00	53.5	8.8.56	5: Sam Darcy	36: Marcus Bontempelli

Round 16

MCH	VENUE	HOME	ODDS	LINE	SCORE	AWAY	ODDS	LINE	SCORE	GOALS	DISPOSALS
	AO	PTA	\$1.85	-1.5	16.14.110	CAR	\$2.00	1.5	8.12.60	5: Mitch Georgiades	30: Connor Rozee, Zak B
	SCG	SYD	\$2.68	10.5	14.12.96	WBD	\$1.50	-10.5	16.9.105	5: Isaac Heeney	30: Errol Gulden
	PFS	GCS	\$1.27	-22.5	15.14.104	MEL	\$4.00	22.5	12.13.85	5: Jake Melksham	32: Christian Petracca
	UTAS	HAW	\$1.14	-32.5	23.12.150	NTH	\$6.25	32.5	9.11.65	7: Jack Gunston	34: Colby McKercher
	MRVL	COL	\$1.02	-60.5	13.10.88	WCE	\$19.00	60.5	8.11.59	2: Brody Mihocek, Patrick Lipinski, Tim Membrey, Tyler Brockman	35: Liam Baker
	MCG	RIC	\$8.00	40.5	8.6.54	ADE	\$1.10	-40.5	18.14.122	5: Riley Thilthorpe	29: Dion Prestia
	OS	FRE	\$1.28	-22.5	11.15.81	STK	\$3.85	22.5	9.15.69	3: Josh Treacy	31: Jordan Clark

Round 17

MCH	VENUE	HOME	ODDS	LINE	SCORE	AWAY	ODDS	LINE	SCORE	GOALS	DISPOSALS
	MRVL	NTH	\$13.00	52.5	13.7.85	WBD	\$1.04	-52.5	20.14.134	5: Aaron Naughton, Nick Larkey	32: Colby McKercher
	MCG	CAR	\$4.50	27.5	8.11.59	COL	\$1.22	-27.5	17.13.115	4: Daniel McStay, Jamie Elliott	36: Nick Daicos
	OS	WCE	\$3.30	18.5	8.4.52	GWS	\$1.36	-18.5	16.15.111	3: Toby Greene	37: Finn Callaghan
	MRVL	ESS	\$3.50	19.5	11.8.74	GCS	\$1.33	-19.5	18.7.115	4: Ben King	40: Zach Merrett
	GMHBA	GEE	\$1.03	-59.5	18.16.124	RIC	\$17.00	59.5	7.10.52	4: Jeremy Cameron	36: Max Holmes
	G	BRL	\$1.20	-26.5	18.12.120	PTA	\$4.80	26.5	14.8.92	5: Zac Bailey	31: Connor Rozee, Zak B
	MRVL	STK	\$3.35	18.5	10.14.74	HAW	\$1.35	-18.5	14.10.94	3: Jack Gunston, Max Hall	43: Nasiah Wanganee Milera
	SCG	SYD	\$1.60	-8.5	14.10.94	FRE	\$2.40	8.5	12.11.83	3: Hayden McLean	26: Callum Mills, Natho O'Driscoll
	AO	ADE	\$1.20	-28.5	13.12.90	MEL	\$4.80	28.5	11.11.77	5: Izak Rankine	30: Jack Viney



Round 18

MCH	VENUE	HOME	ODDS	LINE	SCORE	AWAY	ODDS	LINE	SCORE	GOALS	DISPOSALS
	MRVL	<u>CAR</u>	\$5.20	29.5	9.12.66	<u>BRL</u>	\$1.18	-29.5	15.13.103	3: Charlie Cameron	33: George Hewett
	PFS	<u>GCS</u>	\$2.05	3.5	10.9.69	<u>COL</u>	\$1.80	-3.5	8.15.63	3: Jamie Elliott	32: Josh Daicos, Matt Row Noah Anderson
	MRVL	<u>WBD</u>	\$1.54	-11.5	15.8.98	<u>ADE</u>	\$2.55	11.5	16.13.109	6: Riley Thilthorpe	37: Marcus Bontempelli
	ES	<u>GWS</u>	\$2.18	5.5	17.9.111	<u>GEE</u>	\$1.72	-5.5	13.7.85	6: Aaron Cadman	32: Lachie Whitfield
	MCG	<u>RIC</u>	\$3.30	15.5	6.10.46	<u>ESS</u>	\$1.36	-15.5	4.13.37	1: Archer May, Elijah Tsatas, Jacob Hopper, Jayden Short, Jonty Faull, Nate Caddy, Sam Banks, Sam Durham, Taj Hotton, Tim Taranto	34: Tim Taranto
	OS	<u>FRE</u>	\$1.83	-2.5	12.5.77	<u>HAW</u>	\$2.02	2.5	9.10.64	3: Calsher Dear, Sam Switkowski	31: Jordan Clark
	MCG	<u>MEL</u>	\$1.20	-28.5	18.11.119	<u>NTH</u>	\$4.60	28.5	12.11.83	5: Jake Melksham	31: Christian Petracca
	MRVL	<u>STK</u>	\$2.35	8.5	13.9.87	<u>SYD</u>	\$1.63	-8.5	14.8.92	3: Jake Lloyd, Max Hall, Will Hayward	36: Marcus Windhager
	AO	<u>PTA</u>	\$1.06	-45.5	12.15.87	<u>WCE</u>	\$10.50	45.5	9.7.61	3: Jason Horne-Francis, Mitch Georgiades	38: Zak Butters





Round 19




MCH	VENUE	HOME	ODDS	LINE	SCORE	AWAY	ODDS	LINE	SCORE	GOALS	DISPOSALS
	MRVL	<u>ESS</u>	\$8.00	40.5	7.14.56	<u>GWS</u>	\$1.10	-40.5	16.8.104	3: Jake Stringer	33: Finn Callaghan
	G	<u>BRL</u>	\$1.65	-7.5	12.14.86	<u>WBD</u>	\$2.30	7.5	12.4.76	4: Rhylee West	33: Bailey Dale
	UTAS	<u>HAW</u>	\$1.15	-32.5	13.9.87	<u>PTA</u>	\$6.00	32.5	7.7.49	3: Jack Gunston, Jarman Impey	32: Dylan Moore
	SCG	<u>SYD</u>	\$1.08	-42.5	12.12.84	<u>NTH</u>	\$9.00	42.5	7.11.53	5: Isaac Heeney	34: Isaac Heeney
	MCG	<u>CAR</u>	\$2.62	11.5	12.6.78	<u>MEL</u>	\$1.52	-11.5	10.10.70	5: Kysaiah Pickett	29: Patrick Cripps
	OS	<u>WCE</u>	\$1.65	-6.5	8.8.56	<u>RIC</u>	\$2.30	6.5	16.9.105	3: Rhyann Mansell, Tim Taranto	33: Jacob Hopper
	GMHBA	<u>GEE</u>	\$1.12	-36.5	17.11.113	<u>STK</u>	\$6.75	36.5	12.10.82	5: Jeremy Cameron	36: Nasiah Wanganeen-Milera
	MCG	<u>COL</u>	\$1.38	-17.5	11.12.78	<u>FRE</u>	\$3.20	17.5	12.7.79	6: Patrick Voss	43: Nick Daicos
	AO	<u>ADE</u>	\$1.30	-21.5	16.11.107	<u>GCS</u>	\$3.70	21.5	6.10.46	3: Alex Neal-Bullen	31: Alex Neal-Bullen

Round 20










MCH	VENUE	HOME	ODDS	LINE	SCORE	AWAY	ODDS	LINE	SCORE	GOALS	DISPOSALS
	MCG	<u>HAW</u>	\$1.22	-25.5	13.7.85	<u>CAR</u>	\$4.50	25.5	9.7.61	3: Jack Gunston	27: Dylan Moore
	MRVL	<u>ESS</u>	\$13.00	53.5	7.8.50	<u>WBD</u>	\$1.04	-53.5	22.11.143	7: Aaron Naughton	35: Marcus Bontempel
	ES	<u>GWS</u>	\$1.45	-14.5	15.12.102	<u>SYD</u>	\$2.85	14.5	8.10.58	3: Aaron Cadman, Jake Stringer, Will Hayward	32: Errol Gulden
	PFS	<u>GCS</u>	\$2.55	10.5	20.10.130	<u>BRL</u>	\$1.54	-10.5	9.10.64	4: Ben Long	37: Matt Rowell
	OS	<u>FRE</u>	\$1.04	-49.5	18.18.126	<u>WCE</u>	\$13.00	49.5	12.5.77	4: Michael Frederick	32: Andrew Brayshaw
	MRVL	<u>NTH</u>	\$10.50	46.5	7.7.49	<u>GEE</u>	\$1.06	-46.5	22.18.150	11: Jeremy Cameron	43: Bailey Smith
	AO	<u>ADE</u>	\$1.17	-27.5	20.13.133	<u>PTA</u>	\$5.40	27.5	5.5.35	3: Ben Keays, Riley Thilthorpe, Taylor Walker	35: Jake Soligo
	MCG	<u>RIC</u>	\$13.00	52.5	8.9.57	<u>COL</u>	\$1.04	-52.5	13.15.93	3: Nick Daicos	42: Nick Daicos
	MRVL	<u>STK</u>	\$2.02	2.5	15.6.96	<u>MEL</u>	\$1.83	-2.5	13.12.90	4: Jack Higgins, Nasiah Wanganeen-Milera	34: Nasiah Wanganeen-Milera

Round 21


MCH	VENUE	HOME	ODDS	LINE	SCORE	AWAY	ODDS	LINE	SCORE	GOALS	DISPOSALS
	MRVL	<u>WBD</u>	\$1.40	-16.5	19.18.132	<u>GWS</u>	\$3.10	16.5	6.8.44	5: Aaron Naughton, Sam Darcy	36: Lachie Ash
	AO	<u>ADE</u>	\$1.50	-12.5	15.11.101	<u>HAW</u>	\$2.68	12.5	13.9.87	4: Jack Gunston, Riley Thilthorpe	25: Massimo D'Ambrosio
	MRVL	<u>MEL</u>	\$1.06	-48.5	21.13.139	<u>WCE</u>	\$10.50	48.5	8.8.56	4: Bayley Fritsch	30: Christian Salem
	PFS	<u>GCS</u>	\$1.03	-55.5	16.11.107	<u>RIC</u>	\$15.00	55.5	2.11.23	4: Ben King	38: Noah Anderson

MCH	VENUE	HOME	ODDS	LINE	SCORE	AWAY	ODDS	LINE	SCORE	GOALS	DISPOSALS
	SCG	<u>SYD</u>	\$1.12	-37.5	9.14.68	<u>ESS</u>	\$6.75	37.5	7.12.54	2: Braeden Campbell, Justin McInerney	39: Brodie Grundy
	MCG	<u>COL</u>	\$1.50	-11.5	10.5.65	<u>BRL</u>	\$2.68	11.5	14.8.92	6: Logan Morris	36: Lachie Neale
	MRVL	<u>STK</u>	\$1.28	-24.5	11.12.78	<u>NTH</u>	\$3.85	24.5	10.9.69	3: Nick Larkey	36: Colby McKercher, Nas Wanganeeen-Milera
	GMHBA	<u>GEE</u>	\$1.03	-59.5	23.15.153	<u>PTA</u>	\$15.00	59.5	9.11.65	6: Jeremy Cameron	35: Max Holmes
	OS	<u>FRE</u>	\$1.10	-37.5	15.4.94	<u>CAR</u>	\$8.00	37.5	10.7.67	3: Josh Treacy, Jye Amiss, Patrick Voss	36: George Hewett, Patric Cripps

Round 22



MCH	VENUE	HOME	ODDS	LINE	SCORE	AWAY	ODDS	LINE	SCORE	GOALS	DISPOSALS
	MCG	<u>HAW</u>	\$2.30	7.5	17.8.110	<u>COL</u>	\$1.65	-7.5	6.10.46	4: Jack Gunston	28: Jai Newcombe
	GMHBA	<u>GEE</u>	\$1.01	-69.5	15.19.109	<u>ESS</u>	\$26.00	69.5	10.5.65	4: Jeremy Cameron, Liam McMahon	33: Archie Roberts
	MCG	<u>RIC</u>	\$3.30	18.5	7.10.52	<u>STK</u>	\$1.36	-18.5	8.8.56	2: Cooper Sharman, Jack Higgins, Rhyan Mansell	33: Nasiah Wanganeeen
	G	<u>BRL</u>	\$1.27	-22.5	13.12.90	<u>SYD</u>	\$4.00	22.5	13.14.92	5: Isaac Heeney	31: Josh Dunkley, Will /
	MRVL	<u>CAR</u>	\$4.15	24.5	11.8.74	<u>GCS</u>	\$1.25	-24.5	13.15.93	6: Ben King	30: Matt Rowell
	AO	<u>PTA</u>	\$3.50	20.5	13.8.86	<u>FRE</u>	\$1.33	-20.5	13.14.92	3: Patrick Voss	29: Zak Butters
	CGOM	<u>GWS</u>	\$1.06	-46.5	20.13.133	<u>NTH</u>	\$10.50	46.5	12.7.79	5: Callum Brown	31: Finn Callaghan, Ha Sheezel
	MCG	<u>MEL</u>	\$3.50	24.5	15.9.99	<u>WBD</u>	\$1.33	-24.5	15.15.105	5: Aaron Naughton	33: Marcus Bontempe
	OS	<u>WCE</u>	\$17.00	59.5	12.6.78	<u>ADE</u>	\$1.03	-59.5	13.9.87	3: Jobe Shanahan, Liam Ryan, Luke Pedlar, Riley Thilthorpe	29: Tom McCarthy

Round 23





MCH	VENUE	HOME	ODDS	LINE	SCORE	AWAY	ODDS	LINE	SCORE	GOALS	DISPOSALS
	MRVL	<u>ESS</u>	\$5.00	30.5	11.9.75	<u>STK</u>	\$1.19	-30.5	11.11.77	3: Cooper Sharman, Jack Higgins, Liam McMahon	36: Mason Redman
	OS	<u>FRE</u>	\$1.72	-5.5	5.14.44	<u>BRL</u>	\$2.18	5.5	15.11.101	4: Logan Morris	32: Jaspa Fletcher
	PFS	<u>GCS</u>	\$1.36	-18.5	11.10.76	<u>GWS</u>	\$3.30	18.5	17.9.111	4: Harry Rowston	32: Noah Anderson
	MRVL	<u>CAR</u>	\$1.44	-14.5	18.10.118	<u>PTA</u>	\$2.90	14.5	9.10.64	7: Harry McKay	35: George Hewett
	MCG	<u>HAW</u>	\$1.33	-19.5	13.14.92	<u>MEL</u>	\$3.50	19.5	8.8.56	7: Jack Gunston	32: Dylan Moore
	AO	<u>ADE</u>	\$1.50	-12.5	9.5.59	<u>COL</u>	\$2.68	12.5	8.8.56	2: Darcy Fogarty, Jamie Elliott, Taylor Walker, Tim Membrey	33: Jy Simpkin
	NS	<u>NTH</u>	\$1.72	-5.5	20.15.135	<u>RIC</u>	\$2.18	5.5	13.9.87	5: Paul Curtis	54: Harry Sheezel
	SCG	<u>SYD</u>	\$3.30	18.5	10.8.68	<u>GEE</u>	\$1.36	-18.5	16.15.111	4: Shannon Neale	30: Bailey Smith
	MRVL	<u>WBD</u>	\$1.01	-76.5	19.12.126	<u>WCE</u>	\$23.00	76.5	4.8.32	3: Aaron Naughton, Rhylee West, Sam Darcy, Sam Davidson	34: Bailey Dale

Round 24



MCH	VENUE	HOME	ODDS	LINE	SCORE	AWAY	ODDS	LINE	SCORE	GOALS	DISPOSALS
	MCG	<u>ESS</u>	\$3.70	21.5	8.8.56	<u>CAR</u>	\$1.30	-21.5	13.12.90	3: Francis Evans, Matt Guelfi	36: George Hewett
	MCG	<u>COL</u>	\$1.27	-23.5	11.16.82	<u>MEL</u>	\$4.00	23.5	11.10.76	3: Bayley Fritsch	30: Clayton Oliver
	AO	<u>PTA</u>	\$4.00	22.5	10.11.71	<u>GCS</u>	\$1.27	-22.5	9.13.67	4: Mitch Georgiades	35: Zak Butters
	MRVL	<u>NTH</u>	\$5.20	34.5	15.10.100	<u>ADE</u>	\$1.18	-34.5	17.11.113	3: Ben Keays, Cooper Trembath, James Peatling, Paul Curtis, Riley Thilthorpe	33: Jy Simpkin
	MCG	<u>RIC</u>	\$17.00	59.5	9.10.64	<u>GEE</u>	\$1.03	-59.5	14.19.103	4: Jeremy Cameron	34: Bailey Smith
	OS	<u>WCE</u>	\$6.25	34.5	7.9.51	<u>SYD</u>	\$1.14	-34.5	18.10.118	3: Jack Buller, Jobe Shanahan, Tom Papley	36: Errol Gulden
	ES	<u>GWS</u>	\$1.18	-30.5	15.14.104	<u>STK</u>	\$5.20	30.5	14.9.93	5: Darcy Wilson	34: Jack Sinclair
	MRVL	<u>WBD</u>	\$1.36	-19.5	14.13.97	<u>FRE</u>	\$3.30	19.5	17.10.112	3: Joel Freijah, Josh Treacy, Jye Amiss, Patrick Voss	33: Marcus Bontempelli

MCH	VENUE	HOME	ODDS	LINE	SCORE	AWAY	ODDS	LINE	SCORE	GOALS	DISPOSALS
	G	<u>BRL</u>	\$1.72	-5.5	11.23.89	<u>HAW</u>	\$2.18	5.5	11.13.79	3: Mabior Chol	34: Karl Amon
	PFS	<u>GCS</u>	\$1.05	-48.5	23.15.153	<u>ESS</u>	\$11.00	48.5	8.10.58	7: Ben King	34: Noah Anderson



Finals Week 1

MCH	VENUE	HOME	ODDS	LINE	SCORE	AWAY	ODDS	LINE	SCORE	GOALS	DISPOSALS
	AO	<u>ADE</u>	\$1.77	-6.5	8.7.55	<u>COL</u>	\$2.10	6.5	11.13.79	4: Jamie Elliott	26: Jordan De Goey, Josh Worrell
	ES	<u>GWS</u>	\$1.80	-2.5	13.10.88	<u>HAW</u>	\$2.05	2.5	16.11.107	3: Connor Macdonald, Jack Ginnivan, Jack Gunston, Jesse Hogan	36: Lachie Whitfield
	OS	<u>FRE</u>	\$1.65	-7.5	12.7.79	<u>GCS</u>	\$2.30	7.5	11.14.80	3: Bailey Humphrey, Patrick Voss	35: Caleb Serong
	MCG	<u>GEE</u>	\$1.75	-4.5	16.16.112	<u>BRL</u>	\$2.15	4.5	11.8.74	3: Cam Rayner, Oliver Dempsey	35: Dayne Zorko


Semi Finals

MCH	VENUE	HOME	ODDS	LINE	SCORE	AWAY	ODDS	LINE	SCORE	GOALS	DISPOSALS
	AO	<u>ADE</u>	\$1.75	-4.5	10.7.67	<u>HAW</u>	\$2.15	4.5	14.17.101	5: Jack Gunston	33: Josh Worrell
	G	<u>BRL</u>	\$1.60	-8.5	14.16.100	<u>GCS</u>	\$2.40	8.5	6.11.47	3: Kai Lohmann, Zac Bailey	33: Hugh McCluggage

Preliminary Finals

MCH	VENUE	HOME	ODDS	LINE	SCORE	AWAY	ODDS	LINE	SCORE	GOALS	DISPOSALS
	MCG	<u>GEE</u>	\$1.56	-9.5	17.13.115	<u>HAW</u>	\$2.50	9.5	13.7.85	3: Jack Gunston, Jeremy Cameron, Mitch Lewis, Patrick Dangerfield, Tyson Stengle	36: Bailey Smith
	MCG	<u>COL</u>	\$1.65	-6.5	11.5.71	<u>BRL</u>	\$2.30	6.5	15.10.100	4: Jamie Elliott	37: Hugh McCluggage

Grand Final

MCH	VENUE	HOME	ODDS	LINE	SCORE	AWAY	ODDS	LINE	SCORE	GOALS	DISPOSALS
	MCG	<u>GEE</u>	\$1.54	-11.5	11.9.75	<u>BRL</u>	\$2.55	11.5	18.14.122	4: Charlie Cameron, Hugh McCluggage, Oliver Dempsey	33: Max Holmes



-25%

\$40.50

-25%

\$40.50

-30%

\$65

-25%