

## Admin user login in ERP Application :

Welcome NIPL

Username

Password


SIGN IN

### A. User list - Master list Module

user name and password master list which create by admin.

**Step – A-01** Click for Add New User for login in ERP Application by Admin

Nangalwala Industries Pvt. Ltd.



Sunil Naruka  
Jr. Manager (Information Technology)

[Logout](#)

**MAIN NAVIGATION**

- Dashboard
- Admin System
- Offer

### User list


CSV Excel PDF

Search:

ID	Employee Name	Role	User name	Password	Action
1	Shankar Wadhwa	CMG	Shankar	shankar@123	<a href="#">Edit</a>
2	Neelam Bharti	CMG	Neelam	neelam@123	<a href="#">Edit</a>
3	Dheeraj Rajani	CMG	dheeraj	dheeraj@123	<a href="#">Edit</a>
4	Sunil Naruka	Admin	admin	admin@123	<a href="#">Edit</a>
5	Santosh Kumar	Registration	santosh	santosh@123	<a href="#">Edit</a>
6	Dungar Ram Meghwal	Planning	dungar	dungar@123	<a href="#">Edit</a>
7	K N Srinivasa Reddy	Technical	kns	kns@123	<a href="#">Edit</a>
8	Krishna Yadav	CMG	Krishna	Krishna@123	<a href="#">Edit</a>

Add User

Nangalwala Industries Pvt. Ltd.



Sunil Naruka  
Jr. Manager (Information Technology) [Logout](#)

MAIN NAVIGATION

- Dashboard
- Admin System +
- Offer +

## Add User

Employee Name Sunil Naruka

user name

Role -----Select Role-----

password


Submit

**Step – A-02 :** Add/update a Role to Particular Employee and set user & password By Admin

-----Select Role-----  
 Admin  
 CMG  
 Registration  
 Planning  
 Technical  
 Marketing  
 HR  
 Management  
 Production  
 Store

## B. Role Responsibility - Master list Module

Nangalwala Industries Pvt. Ltd.



Sunil Naruka  
Jr. Manager (Information Technology) [Logout](#)

MAIN NAVIGATION

- Dashboard
- Admin System +
- Offer +

## Roll Responsibility

CSV
Excel
PDF

Search: admin

UID	Roll	Responsibility	Action
37	Admin	Admin System	<a href="#">Edit</a>
56	Admin	Offer	<a href="#">Edit</a>
47	CMG	Admin CMG	<a href="#">Edit</a>
46	HR	Admin HR	<a href="#">Edit</a>
48	Marketing	Admin CMG	<a href="#">Edit</a>
39	Store	Admin Store	<a href="#">Edit</a>
UID	Roll	Responsibility	Action

Showing 1 to 6 of 6 entries (filtered from 43 total entries)

[Add Roll Responsibility](#)

Roll Responsibility master list which create by admin.

**Step – B-01** Click for Add/Update Multiple Responsibility to a particular Role

### C. Sub Menu ( Module Registration)

**Step – B-02** Add/Update Multiple Responsibility to a particular Role by Admin

Nangalwala Industries Pvt. Ltd.

Sunil Naruka  
Jr. Manager (Information Technology) [Logout](#)

MAIN NAVIGATION

Dashboard

Admin System +

Offer +

## Add Roll Responsibility

Roll Name: Admin

Responsibility Name

Submit

-----Select Responsibility -----  
 -----Select Responsibility -----  
 Admin System  
 Customer  
 Employee  
 Enquiry  
 Offer  
 Order Confirmation  
 Sales  
 Technical Approval  
 Approval  
 Order & PDS Status  
 bulk update  
 Performance Report  
 Govt Expected Order  
 Pvt Expected Order  
 Expected Order  
 Active Offer Status  
 OC Creation  
 Offer Follow-up

Sub Menu Master list which create by admin.

**Step – C-01** Add multiple Sub -Menu to a particular Responsibility by Admin

Nangalwala Industries Pvt. Ltd.

Sunil Naruka  
Jr. Manager (Information Technology) [Logout](#)

MAIN NAVIGATION

Dashboard

Admin System

Login list

Sub Menu

Roll list

Responsibility list

Roll - Responsibility

Offer

## Sub Menu ( Module Registration)

CSV Excel PDF

Search: admin sy

UID	Responsibility Name	Sub Menu Name	Sub menu path	Action
74	Admin System	Login list	AdminSystem/user_login_details	Edit Delete
75	Admin System	Sub Menu	AdminSystem/submenu_list	Edit Delete
76	Admin System	Roll list	AdminSystem/user_rol_list	Edit Delete
77	Admin System	Responsibility list	AdminSystem/user_responsibility_list	Edit Delete
78	Admin System	Roll - Responsibility	AdminSystem/roll_responsibility_list	Edit Delete
UID	Responsibility Name	Sub Menu Name	Sub menu path	Action

Showing 1 to 5 of 5 entries (filtered from 81 total entries)

Admin Responsibility details :-

- 1. Admin create new user for login ERP Application & update user and password.
- 2. Admin create master list of Role, Responsibility below image .
- 3. Admin add multiple responsibility to particular Role.
- 4. Admin add multiple submenu to a particular responsibility.

Master list of Role witch Add by Admin

Click to add new Role

Nangalwala Industries Pvt. Ltd.

Logout

MAIN NAVIGATION

Dashboard

Admin System

- Login list
- Sub Menu
- Roll list
- Responsibility list
- Roll - Responsibility

Offer

User Role List

CSVExcelPDF

Search:

UID	Role Name	Action
1	Admin	Edit
2	CMG	Edit
3	Registration	Edit
4	Planning	Edit
5	Technical	Edit
6	Marketing	Edit
7	HR	Edit
8	Management	Edit
9	Production	Edit

Add User Role

Master list of Responsibility witch Add by Admin

Click to add new Responsibility

Nangalwala Industries Pvt. Ltd.

Logout

MAIN NAVIGATION

Dashboard

Admin System

- Login list
- Sub Menu
- Roll list
- Responsibility list
- Roll - Responsibility

Offer

User Responsibility

CSVExcelPDF

Search:

UID	Responsibility Name	Action
1	Admin System	Edit
2	Customer	Edit
3	Employee	Edit
4	Enquiry	Edit
5	Offer	Edit
6	Order	Edit
7	Sales	Edit
8	Technical Approval	Edit
9	Approval	Edit

Add User Responsibility