

Sales analysis dashboard

Qtr 1

Qtr 2

Qtr 3

Qtr 4

State

All

87K

Sum of Amount


882

Sum of Profit

1181

Sum of Quanti...

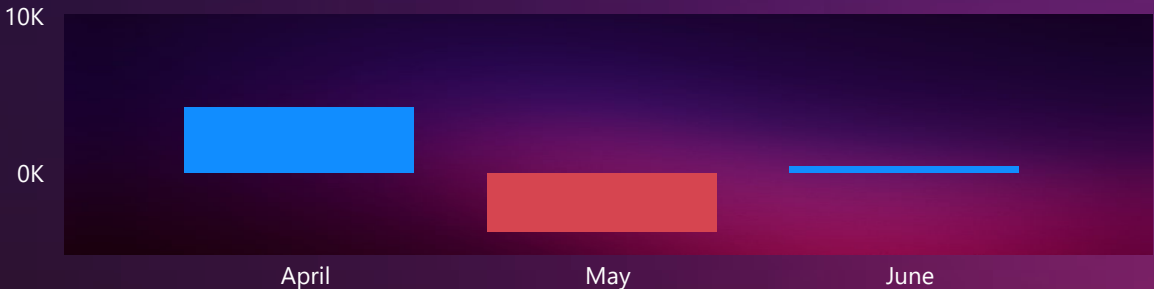
Sum of Amount by State




Sum of Profit by CustomerName



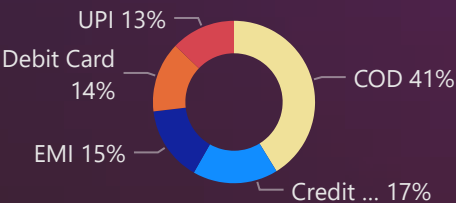
Sum of Profit by Month



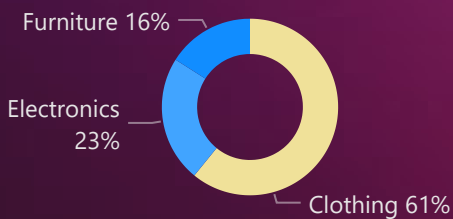
Sum of Profit by Sub-Category



Sum of Amount by PaymentMode



Sum of Quantity by Category



Sum of Amount by CustomerName

