

Credit Card Transaction Report

Q4

Q3

Q2

Q1

week_start_date

All

Revenue

7M

Total Transaction

46M

Interest Earned

8M

Total Transactions

667K

F

M

Low

Medium

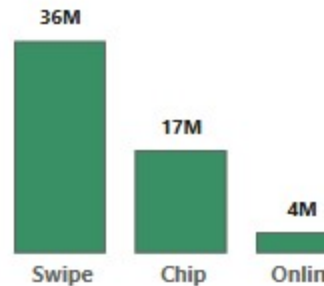
High

category	Sum of Revenue	Sum of total_trans_amt	Sum of interest_earned
e	47188612	37840749	6614173
er	5659109	4647596	821923
d	2533682	2091362	384755
inum	1135608	953314	161629
al	56517011	45533021	7982480

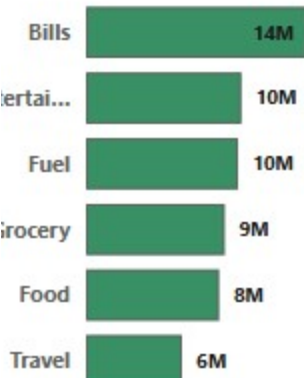
QTR Revenue and Sum of Total trans count



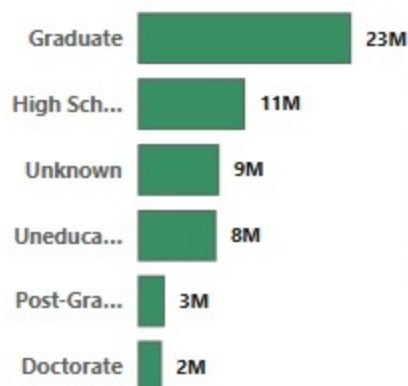
Revenue by Use Chip



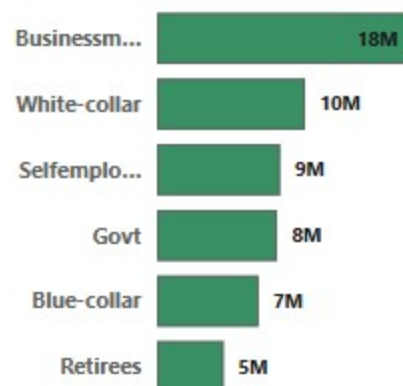
Revenue by expenditure_type



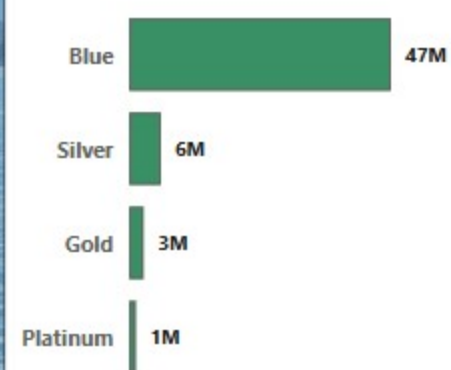
Revenue by Education



Revenue by Customer Job



Revenue by Card Category



Gold

Silver

Blue

Platinum