

THE LITERACY RATE ANALYSIS

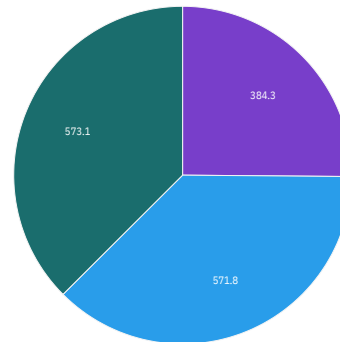
STORY

PIE CHART

- Across all areas, the sum of Children age 5 years who attended pre-primary school is over 1500.
- Area Urban has the highest total Children age 5 years who attended pre-primary school due to States/UTs Lakshadweep.

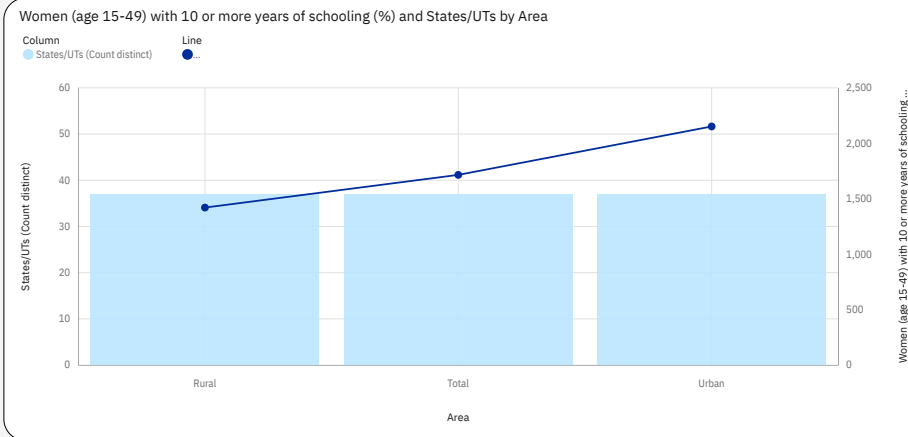
Children age 5 years who attended pre-primary school by Area

Area
Rural Total Urban



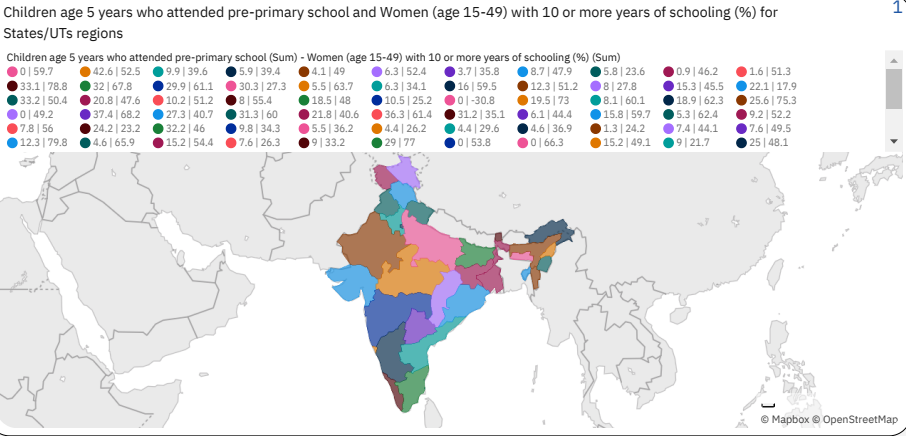
LINE AND COLOUMN CHART

- The total number of results for States/UTs, across all areas, is 111.
- Over all areas, the sum of Women (age 15-49) with 10 or more years of schooling (%) is nearly 5500.



MAP

- States/UTs Lakshadweep has the highest Average Men (age 15-49) (%) but is ranked #24 in Unaggregated Children age 5 years who attended pre-primary school.
- States/UTs Uttar Pradesh has the highest Unaggregated Children age 5 years who attended pre-primary school but is ranked #22 in Average Men (age 15-49) (%).



Filter(s) applied to the visualization(s) on the previous page:

Widget 1

States/UTs Excludes: India

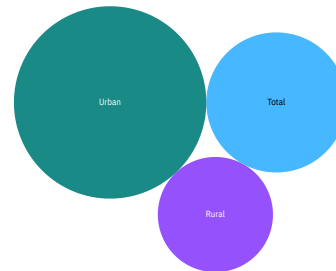
PACKED BUBBLE

- Over all areas and areas, the sum of Women (age 15-49) with 10 or more years of schooling (%) is 131.
- The summed values of Women (age 15-49) with 10 or more years of schooling (%) range from 33.7 to 56.3.

Area colored by Area sized by Women (age 15-49) with 10 or more years of schooling (%)

Women (age 15-49) with 10 or more years of schooling (%)
33.7 56.3

Area
Rural Total Urban




Filter(s) applied to the visualization(s) on the previous page:

Widget 1

States/UTs Includes: India

WORD CLOUD

- The total number of results for Area, across all States/UTs, is 5.
- States/UTs Kerala has the highest Average Women (age 15-49) (%) but is ranked #1 in Count distinct Area.

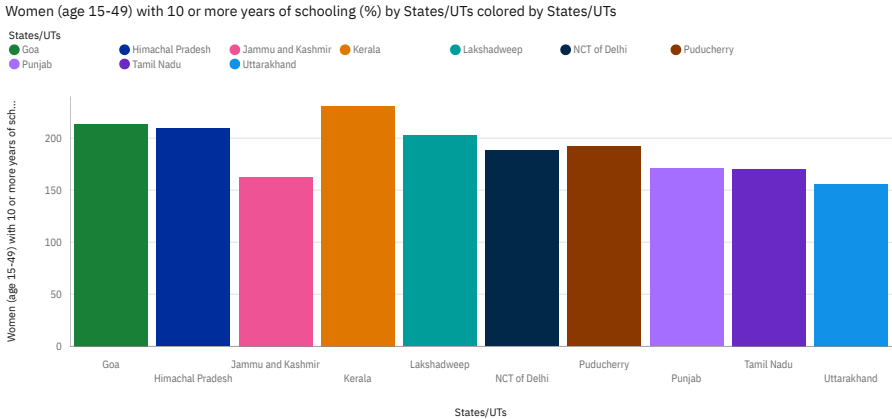


Filter(s) applied to the visualization(s) on the previous page:

Widget 1
Women (age 15-49) with 10 or more years of schooling (%) Top 10
Men (age 15-49) (%) Top 10

COLUMN CHART

- States/UTs Kerala has the highest values of both Women (age 15-49) with 10 or more years of schooling (%) and Men (age 15-49) (%).
- Over all values of States/UTs and States/UTs, the sum of Women (age 15-49) with 10 or more years of schooling (%) is nearly two thousand.



Filter(s) applied to the visualization(s) on the previous page:

Widget 1

States/UTs Excludes: India

Women (age 15-49) with 10 or more years of schooling (%) Top 10

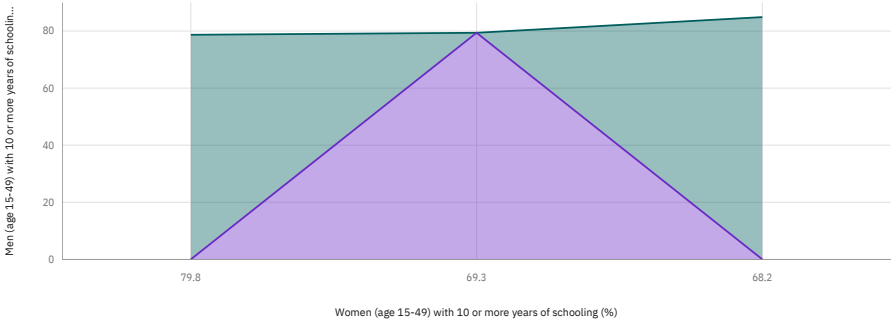
AREA CHART

- Area Urban has the highest Men (age 15-49) with 10 or more years of schooling (%) at 163.6, out of which Women (age 15-49) with 10 or more years of schooling (%) 68.2 contributed the most at 84.9.

Men (age 15-49) with 10 or more years of schooling (%) by Women (age 15-49) with 10 or more years of schooling (%) colored by

Area

Area
Rural Urban



Filter(s) applied to the visualization(s) on the previous page:

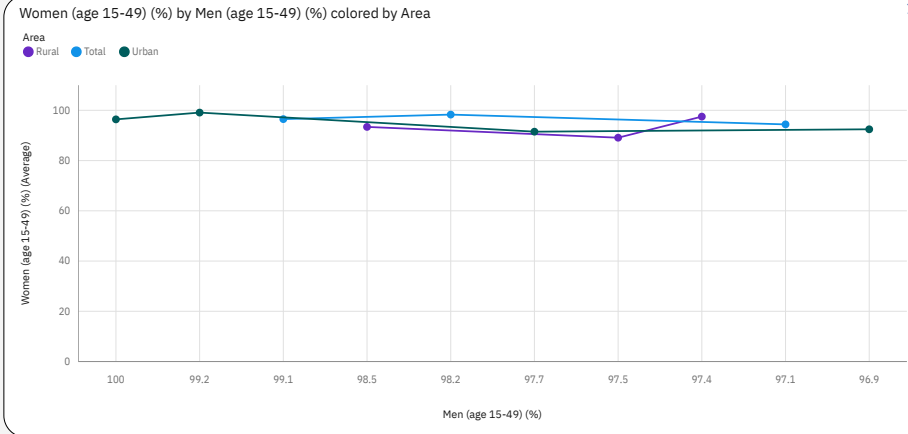
Widget 1

Women (age 15-49) with 10 or more years of schooling (%) Top 10

Men (age 15-49) with 10 or more years of schooling (%) Top 10

LINE CHART

- The average values of Women (age 15-49) (%) range from 89.1 to 99.1.
- Women (age 15-49) (%) is most unusual when Men (age 15-49) (%) is 97.5 and 99.2.



Filter(s) applied to the visualization(s) on the previous page:

Widget 1
Men (age 15-49) (%) Top 10