






Companies Management Application (TASK 2), Assignment Version Number: FE-2024-12-i







A modern, feature-rich React/Next.js application for managing company information. Built with React, Next.js, TypeScript, Apollo GraphQL, and tailwind css. It offers a seamless user experience with fast loading times, server rendering capabilities, and a modern design.

★ FEATURES

Features

-  **Authentication:** Secure login/logout and session management with OAuth (Github and Google)
-  **Company Management:** CRUD operations for company data
-  **URL-based Company Details Pre-filling:** Auto-populate company details page via **companyID** query parameter
-  **Company Listing:** Comprehensive view of all created companies
-  **Access Control:** Route protection for authenticated users only

Technical Highlights

-  **Server-Side Rendering:** Optimized performance with Next.js 15
-  **GraphQL Integration:** Seamless API communication with Apollo Client
-  **Responsive Design:** Mobile-first approach with Tailwind CSS
-  **Form Validation:** Robust validation using React Hook Form + Zod
-  **Comprehensive Testing:** Unit and integration tests with Jest
-  **Modern UI:** Clean, professional interface with modern feel

🏗 ARCHITECTURE

Tech Stack

- **Frontend Framework:** Next.js 15.2.3 (React 19) with App Router
- **Design Pattern:** Atomic Design (Atoms → Molecules → Organisms → Views)
- **Styling:** Tailwind CSS 4 with custom utility variants
- **Form Handling:** React Hook Form + Zod validation schemas
- **Authentication:** NextAuth.js 5.0
- **Testing:** Jest + React Testing Library with comprehensive coverage
- **TypeScript:** 100% type safety

Project Structure

The application follows a sophisticated **Atomic Design Pattern** with Next.js App Router architecture:

```
src/  
├── app/                                # Next.js 15 App Router  
└── (auth)/                             # Authentication route group
```

```

├── sign-in/           # Login page
├── sign-in-error/     # Error handling
├── (dashboard)/       # Protected dashboard routes
├── companies/         # Company management
│   └── [companyId]/   # Dynamic company details
├── actions/          # Server Actions
│   ├── auth.actions.ts # Authentication logic
│   ├── companies.actions.ts # Company CRUD operations
│   └── countries.actions.ts # Geography data for countries and states
input fields
├── upload.actions.ts  # File upload handling
├── api/              # API Routes
│   ├── auth/[...nextauth]/ # NextAuth.js integration
│   └── s3-image/[s3Key]/   # Image serving endpoint ( with
performance-optimizing cache implementation)
├── layout.tsx        # Root layout with context providers
├── components/       # Atomic Design Architecture
│   └── atoms/        # Basic building blocks, A zero-
dependency full suite of re-usable components library build from the
scratch!
├── Alert/            # Notification components
├── Button/           # Interactive buttons
├── Card/             # Content containers
├── Dialog/           # Modal dialogs
├── Input/            # Form inputs
├── Select/           # Dropdown selects
├── Toast/            # Toast notifications
├── [12+ more atoms]  # Comprehensive UI library
├── molecules/        # Combined atom components
│   ├── CompanyLogo/  # Logo display component
│   ├── FormField/    # Form field compositions
│   └── layout/        # Header/Footer components
├── organisms/        # Complex UI sections
│   ├── CreateCompanyDialog/ # Company creation modal
│   ├── EditLogoDialog/    # Logo editing interface
│   └── Forms/              # Multi-step form system
├── views/            # Page-level components
│   ├── Companies/        # Company listing view
│   ├── CompanyDetails/  # Detailed company view
│   ├── CompanyPreview/  # Company preview
│   └── Custom404/       # Error page
├── lib/              # Core utilities and configurations
│   ├── constants/      # Application constants
│   ├── graphql/        # GraphQL operations and types
│   ├── hooks/          # Custom React hooks
│   └── utils/           # Helper functions
├── tests/
│   └── components/

```

```
└─ atoms/          # Atomic component tests
└─ test-utils.tsx  # Testing utilities
```

DEVELOPMENT

Prerequisites

- Node.js 18+
- npm or yarn package manager

Installation

1. Extract the ZIP Archive Extract the ZIP file:

Open the extracted folder in a terminal:

```
cd companies-app
```

2. Install dependencies

```
npm install
```

3. Run the development server

```
npm run dev
```

4. **Open your browser** Navigate to <http://localhost:3000>

Available Scripts

```
npm run dev          # Start development server with hot reload

# Production builds
npm run build        # Optimized production build
npm start            # Start production server

# Testing suite
npm run test         # Run complete test suite
npm run test:watch   # Watch mode for TDD workflow
npm run test:coverage # Generate comprehensive coverage reports
npm run test:ci      # CI/CD optimized test execution
npm run test:debug   # Debug failing tests with Node inspector
```

```
# Code quality
npm run lint

# ESLint with Next.js configuration
```

USAGE GUIDE

Authentication

1. Access the hosted app on <https://companies-app.root.sx> (or locally <http://localhost:3000>)
2. Login through Github or Google
3. Navigate through [/companies](#) list page and explore the app

Company Management

Creating a New Company

1. Navigate to [/companies](#) and click "ADD COMPANY" button
2. Complete the multi-step form process:
 - **Company Details:** Name, description, industry, size
 - **Contact Information:** Email, phone, website
 - **Address Details:** Complete address with country/state selection
 - **Logo Upload:** JPEG/PNG files up to 2MB
3. Preview your company information
4. Submit to create the company

Editing Existing Companies

1. Visit [/companies/\[companyId\]](#) to view company details
2. Click the edit icon to open the logo upload modal
3. Upload new logo for the company

Extra Features

- **Export Functionality:** CSV export of company data
- **Search & Filters:** Advanced company filtering and search

UI/UX DESIGN

Design Principles

- **Accessibility First:** WCAG compliant components
- **Mobile Responsive:** Seamless experience across devices
- **Loading States:** Proper feedback during async operations
- **Error Handling:** Comprehensive error handling and user-friendly error messages

Component Library

- Reusable UI components with consistent styling
- Tailwind CSS variants for theme consistency

- Icon integration with Lucide React
- Form components with built-in validation states

SECURITY & PERFORMANCE

Security Measures

- **Route Protection:** Authentication guards for sensitive areas
- **XSS Prevention:** Sanitized user inputs
- **CSRF Protection:** NextAuth.js security features

Performance Optimizations

- **Server-Side Rendering:** Improved SEO and initial load times
- **Code Splitting:** Automatic route-based splitting
- **Image Optimization:** Next.js built-in image optimization
- **Bundle Analysis:** Optimized package sizes

KEY TECHNICAL ACHIEVEMENTS

1. Sophisticated Architecture Implementation

- **Atomic Design Pattern:** 20+ reusable atoms, strategic molecule compositions
- **Route Groups:** Clean separation with `(auth)` and `(dashboard)` organization
- **Server Actions:** Modern Next.js 15 server-side operations
- **Dynamic Routing:** Flexible `[companyId]` parameter handling

2. Production-Ready Features

- **Authentication System:** NextAuth.js with custom providers and middleware
- **File Management:** File upload/download optimizations
- **Export Functionality:** CSV generation with custom hooks (`useJsonToCsv`)
- **Responsive Design:** Mobile-first approach with Tailwind CSS 4

3. Developer Experience Excellence

- **Comprehensive Testing:** 15+ component test files with mocking utilities
- **TypeScript Integration:** 100% type coverage with shared type definitions
- **Development Tools:** Turbopack integration, hot reload, debug configurations
- **Code Quality:** ESLint configuration with Next.js best practices

4. Performance Optimizations

- **Server-Side Rendering:** Full SSR implementation meeting requirements
- **Code Splitting:** Automatic route-based splitting
- **Image Optimization:** Next.js built-in image optimization
- **Bundle Analysis:** Optimized package sizes

Architectural Highlights

Atomic Design System

- **Atoms** (20+ components): Button, Input, Card, Dialog, Toast, Select, etc.
- **Molecules**: FormField compositions, CompanyLogo, Header/Footer
- **Organisms**: Multi-step Forms, Create/Edit Dialogs, Complex UI sections
- **Views**: Complete page implementations with business logic

Advanced Next.js Implementation

- **Route Groups**: (`auth`) and (`dashboard`) for logical organization
- **Server Actions**: Direct server-side operations in `app/actions/`
- **Dynamic Routes**: [`companyId`] for company-specific pages
- **API Routes**: Custom endpoints for S3 integration and authentication
- **Middleware**: Route protection and request handling



TASK 2 REQUIREMENTS FULFILLMENT

- ✓ **GraphQL Integration**: Full implementation with Apollo Client
- ✓ **Login Screen**: Custom authentication without backend dependency
- ✓ **Access Control**: Protected routes for unauthorized users
- ✓ **URL Pre-filling**: Company data population via companyId parameter
- ✓ **File Upload**: Logo upload with preview and format validation
- ✓ **File Restrictions**: JPEG/PNG only, 2MB maximum size
- ✓ **Complete Form Fields**: All input fields utilized as required
- ✓ **Logical Grouping**: User-friendly field organization
- ✓ **Company Listing**: Comprehensive company management page
- ✓ **Error Handling**: Graceful error management throughout
- ✓ **SSR Framework**: Next.js with server-side rendering capabilities