

11588

इन्दिरा गांधी राष्ट्रीय मुक्त विश्वविद्यालय

INDIRA GANDHI NATIONAL OPEN UNIVERSITY

L-27927

3612920

ग्रेड/अंक

Grade/Marks

उप- परि प्रश्न Q.N.	अ a	ब b	स c	द d	इ e	फ f	ग g	ह h	योग Total
1									
2									
3									
4									
5									
6									
7									
8									
9									
10									
11									
12									
13									
14									
15									
16									
17									
18									
19									
20									

परीक्षार्थी भरे

To be filled by the Examinee

24 J

अनुक्रमांक संख्या अंकों में

Enrolment No. in Figures

2	1	0	0	2	6	3	9	3	5
---	---	---	---	---	---	---	---	---	---

अनुक्रमांक संख्या शब्दों में

Enrolment No. in Words

Two	one	zero	zero	two	six	three	nine	three	five
-----	-----	------	------	-----	-----	-------	------	-------	------

परीक्षा केन्द्र कोड

Examination Centre Code

2	9	0	4	7	D
---	---	---	---	---	---

दिन तथा दिनांक

Day & Date Tuesday / 9-07-2024

कार्यक्रम कोड

Programme Code BCA

पाठ्यक्रम कोड

Course Code MCS-014

विषय

Course Title SYSTEMS ANALYSIS and Design

माध्यम (हिन्दी/अंग्रेजी/अन्य)

Medium (Hindi/English/Other) English

सम्पूर्ण ग्रेड/अंक

Overall Grade/Marks 25मूल्यांकनकर्ता के
Signature of theमूल्यांकनकर्ता का
Name of the Eval

मूल्यांकनकर्ता कोड



Mrs. Indira Alok
परीक्षार्थी के हस्ताक्षर
Signature of the Examinee

IAlok

Mrs. Indira Alok

Examination Superintendent

परीक्षा अधीक्षक की माहिर केन्द्र कोड के साथ
Seal of Centre Superintendent with Centre Code

Supant
निरीक्षक के हस्ताक्षर
Signature of the Invigilator

निरीक्षक के हस्ताक्षर
Signature of the Invigilator

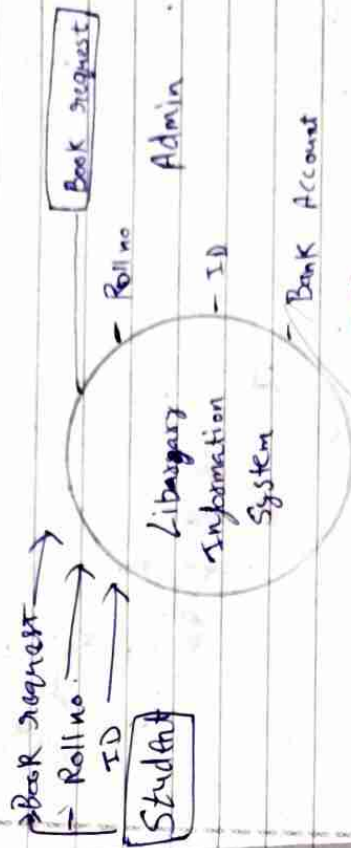
5

3

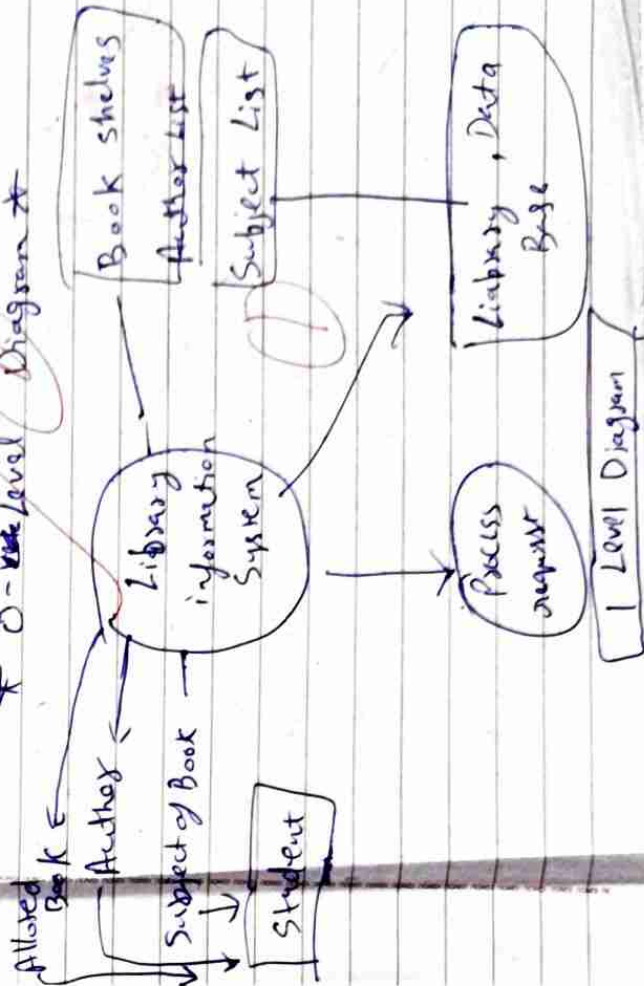
Q1:-

(a) Draw 0-level and 1-level DFDs for a 'Library Information System' of a University.
Make necessary assumptions.

Ans =



* 0-level Diagram



1 Level Diagram

ETAPAKTAR



5

Assesment :-

② Library Management System is a system that help initial universities to maintain proper book or library database and their distributes to the students.

(i) Data :- The data need to maintain properly

(iii) Book Allocation :-

The system should allocate books to student efficiently.

(i) Record :-

Record of student when book is allocated should be managed properly.

(iv) Maintenance :-

The system should be maintain.

4

Q1

(b) Draw ERD for 'Library information system' of a university. Make necessary assumptions.

Ans

ERD is Entity Relationship Diagram.

ERD show on Relation between the entities of the system that help software these days.

ERD for Library information system.

⇒ Entity

⇒ Student

:- Name

:- Roll no.

:- Program

:- Date of Birth

⇒ Library

:- Book

:- Author

:- Date of allocation

:- Publisher



6



7

Entity Relation:-

① Student name allotted Bank name.

② Student name allotted Python name.

③ Student name allotted allocation name.

Q1:-

(C) Write SRS outline for 'Library Information System' of a University. Make necessary assumptions.

Ans SRS :- System requirement specification.

SRS help as to know what or which things required to build this System efficiently.

Specifications:-

① Requirement:- First specify the required System things for the System.

Example:- These input program from client purpose design according to needs.

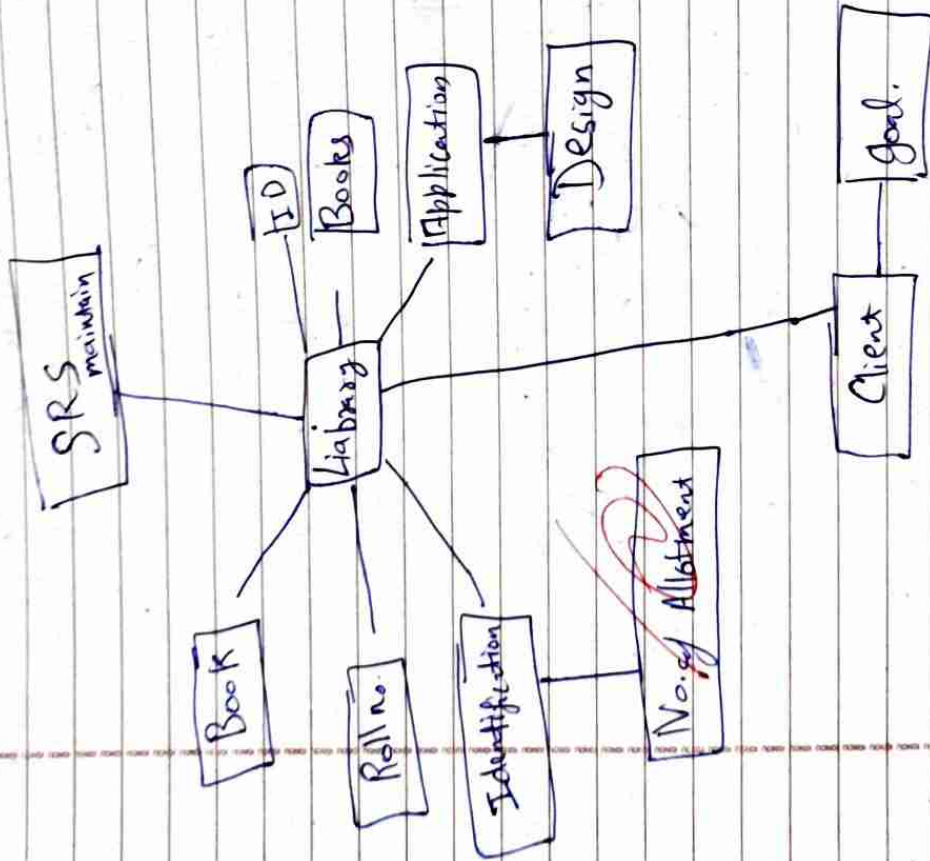
② Design:- Specify the goal of system.

③ Independent:- Cook the System.

④ Maintain:- Maintain the System.



2



9

Q=

(d) Discuss Real Time Systems and Distributed System.

h- Real Time Systems are the System that constant collecting time Requirement to calculate the Real Time.

① Real Time System has no delays.

② Real Time System are required the instant response ~~System~~.

Like :- Stock market, Army, upons medical facilities etc.

⇒ Distributed System :-

Distributed System are used in Public response System but it has competition of Multiple System.

(Coordination of Multiple System in Real time)



10



11

Distribution system are used where the multiple time system are used.

Q2-

(a) Explain any five roles of a System Analyst.

Ans- Business process Analyst:-

Identifying area of Improvement and optimising business process.

Requirement gathering:-

Collaborating with the Stake holders to understand business need and define system requirements.

System Design:-

Design and proposing solution that meet business needs, including hardware, software and network infrastructure.

Independent Testing:-

Overseeing system implementation, Testing and quality assurance.

Troubleshooting and Problem Solving:-

Identifying and resolving system issue and recommends improvement.

Communication and Training:-

Communication technical information to non-technical stakeholders and providing area training in modern business system.



12



13

Q3 =

Q. What are State Machine Diagrams and object Interaction Diagram? Draw and explain.

Ans:- A State Machine diagram is a graphical presentation ~~representation~~ of the sequence of state of an object, the events that cause a transition from one state to another, and the action that results from a change in state.

Purpose:-
① To capture the dynamic behavior of System.

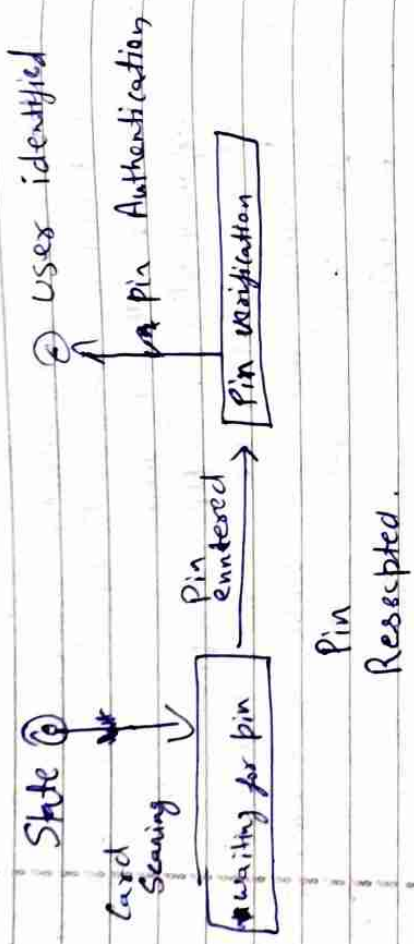
② To describe the message flow in the System.

③ To describe the structure organization of the objects.

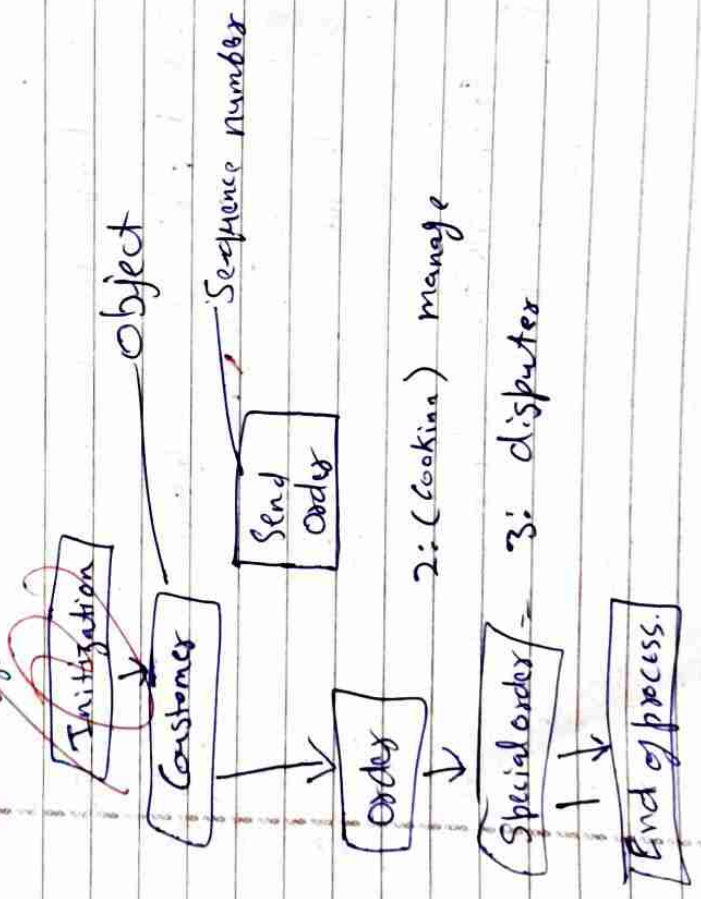
④ To describe the interaction among objects.

State Machine diagram for user verification.

Q5 =
(b)



Collaboration diagram of an ^{order} ~~order~~ Management System.



1 UPPER CASE Tools

① Purpose :- Support early stages of software development, including requirement analysis and system design.

② Example :- Diagram ~~Tools~~ ^{Tools}, modeling ~~Tools~~ ^{Tools}.

2 Lower Case Tools

① Purpose: Assists in the latter stage of software development, such as implementation, testing and maintenance.

② Example: Code generators, testing Tools.



16

③ Integrated CASE Tools

① Purpose:- Provide Comprehensive support across multiple stages of the software development life cycle.

② Example :- IDEs (Integrated Development Environments) with modeling coding, and testing capabilities.

④ Cross Stage CASE Tools

① Purpose:- ~~Facilitate~~ Facilitate Activities that span across different stage of development.

② Example:- Configuration management tools, version control system.



17

③ Process CASE Tools

① Purpose:- Focus on managing and automating the software development process itself.

Example:- Project management Tools
Workflow management System.

①