

2021-12-12 GALAUSDT 12-

1 Setup

1.1 Market

1.1.1 BTCUSDT 1hr



1.1.2 BTCUSDT 4hr



1.2 Price History

1.2.1 GALAUSDT 1hr



1.2.2 GALAUSDT 4h









1.3 Metrics

1.3.1 Coin Bureau

- Planned title: Gala Games: is the hype real?
- Position: No position in GALA

1.3.2 CMC

# -	Name	Price	24h %	7d %	Market Cap ⓘ	Volume(24h) ⓘ	Circulating Supply ⓘ	Last 7 Days
☆ 40	 THETA THETA	\$4.44	-1.31%	-0.91%	\$4,441,192,382	\$96,530,870 21,735,350 THETA	1,000,000,000 THETA	 ⋮
☆ 41	 Gala GALA	\$0.573	-3.65%	-21.19%	\$3,998,170,016	\$1,463,410,316 2,553,786,955 GALA	6,977,205,436 GALA	 ⋮
☆ 42	 Tezos XTZ	\$4.48	-0.49%	-19.74%	\$3,899,088,827	\$131,670,204 29,390,633 XTZ	870,331,212 XTZ	 ⋮

- 24h volume: 1.4B USDT
- 6.5% of BTCUSDT 24h volume

1.4 Setup calculation

- +1 Coin Bureau does not own the coin
- +1 Market seems to be calming out, been a week since large crash
- +2 Gala has made moderately substantial moves in the past week, also a lot in the past month
- +1 Gala 24h trading volume 6.5% of BTCUSDT on the higher end

Total score: 5 – Stop loss + 50% take profit at 2%+ 3ish hour time stop

2 Results

- Include entirety of trade in minute time intervals as candlestick, include marker for when bought, and axis values
- Include screenshot of Binance list of past trades and exact time
- Include percentage gain/loss + USDT gain loss