



20K

Total Entries



2399

Total Locations



96

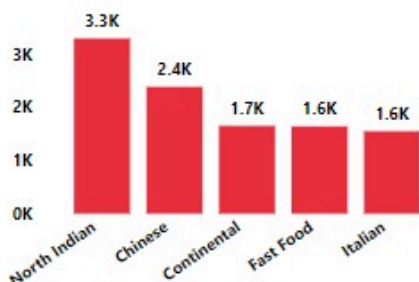
Total Unique Cuisine



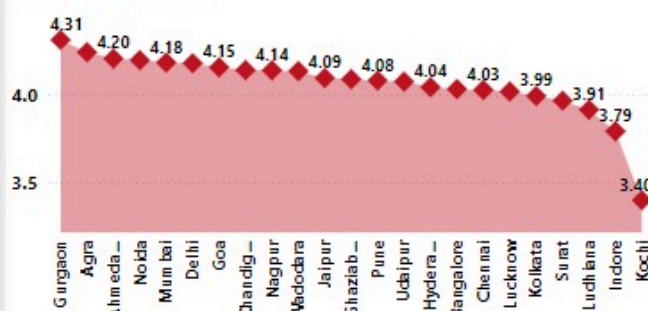
4.09

Average Ratings

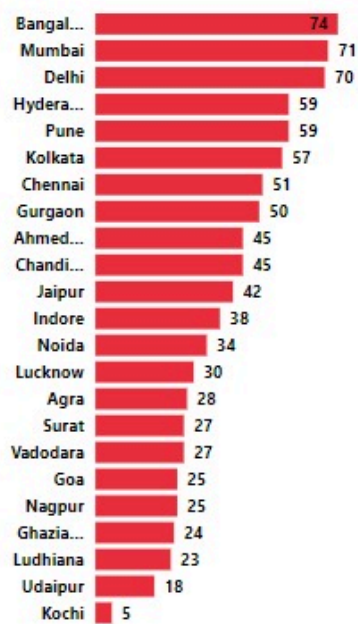
Top 5 most common Cuisine



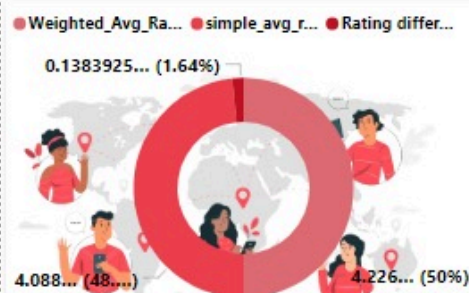
Average Ratings by City



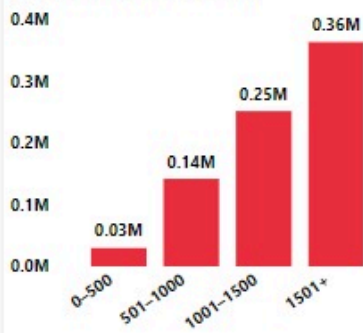
City with the highest number of unique cuisines



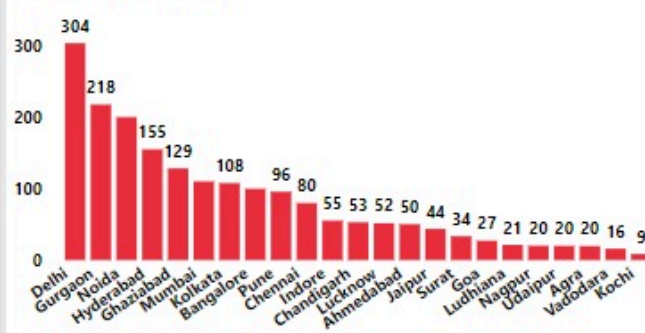
Average Cost by Rating Category



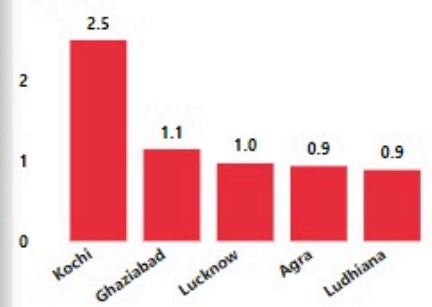
TotalVotes by CostRange



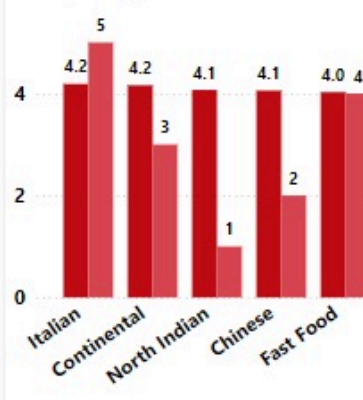
Average Votes by City



CuisineDiversityScore and Average Ratings by City



Average Ratings CuisineRank



City	Cuisine	Percentage Serving Cuisine
Bangalore	Afghani	955.3%
Hyderabad	Afghani	833.7%
Kolkata	Afghani	1032.4%
Nagpur	Afghani	509.1%
Bangalore	African	955.3%
Gurgaon	African	861.4%
Ahmedabad	American	629.1%
Bangalore	American	955.3%
Chandigarh	American	794.3%
Chennai	American	933.9%
Delhi	American	1052.0%
Ghaziabad	American	757.1%
Goa	American	585.3%
Gurgaon	American	861.4%
Hyderabad	American	833.7%
Indore	American	749.3%

Count of PercentUnderperforming by City

