

Quickmart

India's Last Minute Needs

FILTER PANEL

Outlet Location Type
All

Outlet Size
All

Item Type
All

\$1.20M

TOTAL SALES



\$141

AVG SALES



8523

NO OF ITEMS



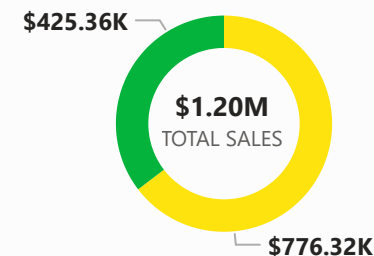
3.9

AVG RATING



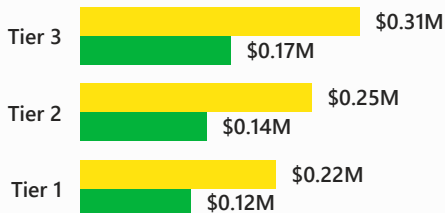
FAT CONTENT

Low Fat Regular

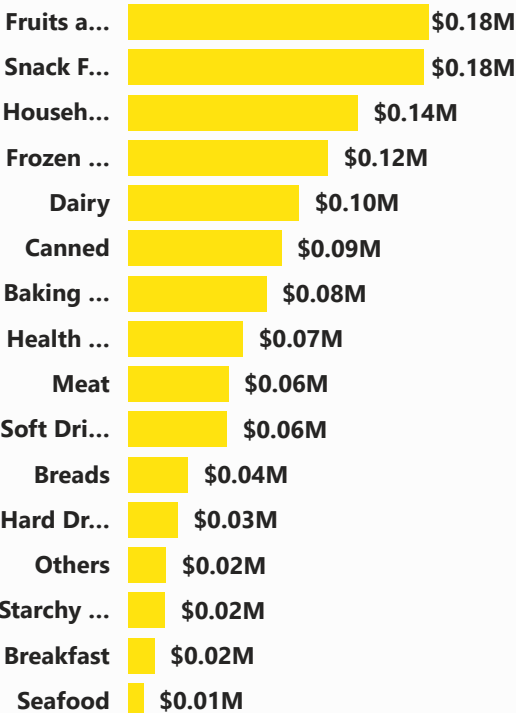


FAT CONTENT BY OUTLET

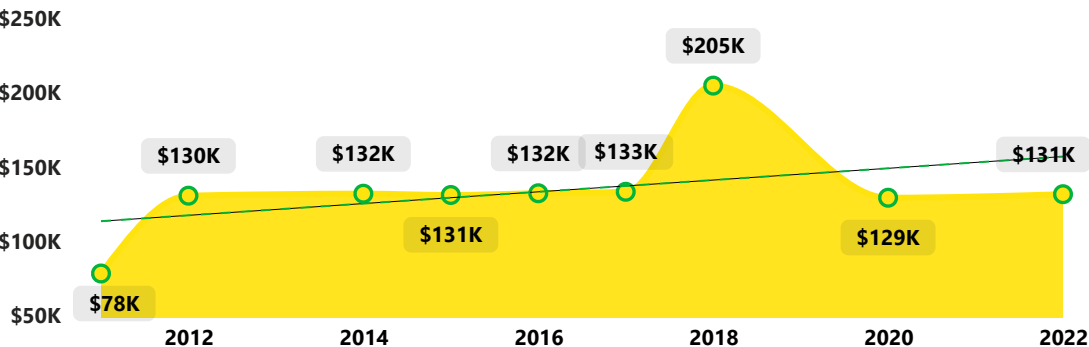
Low Fat Regular



ITEM TYPE

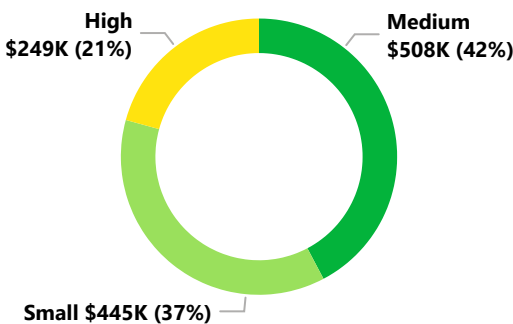


OUTLETS

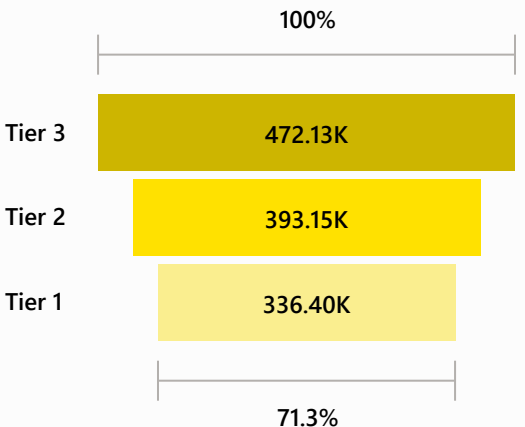


OUTLET SIZE

Medium Small High



OUTLET LOCATION



Outlet Type	Total Sales	No. of Items	Avg Sales	Avg Rating	Item Visibility
Grocery Store	\$151,939.15	1083	\$140	3.93	0.10
Supermarket Type1	\$787,549.89	5577	\$141	3.92	0.06
Supermarket Type2	\$131,477.78	928	\$142	3.93	0.06
Supermarket Type3	\$130,714.67	935	\$140	3.91	0.06