

WE563: Web Application

Final Project: RWD Dynamic with PHP

นายวีรฤติ ชัยยะสมบูรณ์ ID: 64230082

Present by: นายวีรุฒิ ชัยยะสมบูรณ์ ID: 64230082

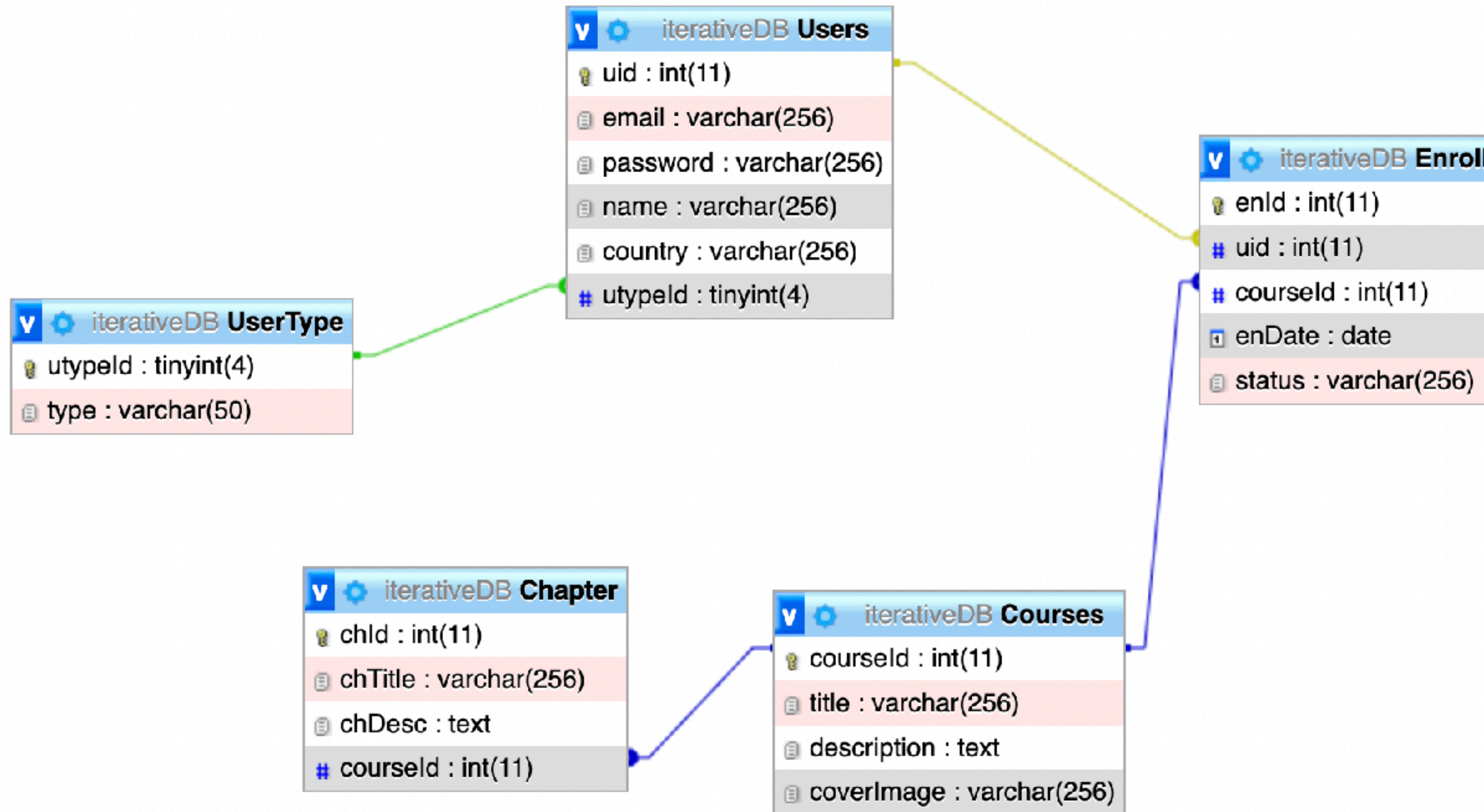
Web site name: iterativeLearning.com

Description: Learning web site, earning by customer subscription

Taget User: All level of users with Internet connection

Technology used: HTML/CSS/Javascript/Bootstrap/PHP/MySQL


ER diagram



RWD Dynamic: Main Page (Courses)

iterative Learning Courses Pricing Sign-in


Courses



HTML

HTML - Some quick example text to build on the card title and make up the bulk of the card's content.


Enroll



CSS

CSS - Some quick example text to build on the card title and make up the bulk of the card's content.


Enroll



Javascript

Javascript - Some quick example text to build on the card title and make up the bulk of the card's content.


Enroll



PHP

PHP - Some quick example text to build on the card title and make up the bulk of the card's content.


Enroll



MySQL

MySQL - Some quick example text to build on the card title and make up the bulk of the card's content.

Enroll



Python

Python - Some quick example text to build on the card title and make up the bulk of the card's content.

Enroll

+ Options

		courseId	title	description	coverImage
<input type="checkbox"/>	Edit Copy Delete	1	HTML	HTML - Some quick example text to build on the car...	html.jpeg
<input type="checkbox"/>	Edit Copy Delete	2	CSS	CSS - Some quick example text to build on the card...	css.jpeg
<input type="checkbox"/>	Edit Copy Delete	3	Javascript	Javascript - Some quick example text to build on t...	js.jpeg
<input type="checkbox"/>	Edit Copy Delete	4	PHP	PHP - Some quick example text to build on the card...	php.jpeg
<input type="checkbox"/>	Edit Copy Delete	5	MySQL	MySQL - Some quick example text to build on the ca...	mysql.png
<input type="checkbox"/>	Edit Copy Delete	6	Python	Python - Some quick example text to build on the c...	python.jpeg

☐ Check all With selected: Edit Copy Delete Export

☐ Show all | Number of rows: 25 Filter rows: Search this table Sort by key: None

Loop through Courses table

© Copyright of iterative Learning

RWD Dynamic: Sign-up Page

i iterative Learning

Please sign up

Email address

Password

Confirm Password

Name

Country

☐ Free ☒ Pro ☐ Enterprise

[Sign up](#)

Already have account? [Sign In](#)

© Copyright of iterative Learning

☐ Show all

|

Number of rows:

25

Filter rows:

Search this table

+ Options

↕

uid

✕

email

✕

password

✕

name

✕

country

✕

utypeld

☐

Edit

Copy

Delete

2

kai@email.com

827ccb0eea8a706c4c34a16891f84e7b

Kai

USA

3

⬆

Check all

With selected:

Edit


Copy

Delete

Export

Add user to Users table

RWD Dynamic: Sign-in Page

 iterative Learning
Please sign in

Sign in

Don't have account? [Sign Up](#)

© Copyright of iterative Learning

```
checksignin.php
1  <?php
2      session_start();
3
4      include("connection.php");
5
6      $email = $_REQUEST["email"];
7      $password = md5($_REQUEST["password"]);
8
9      $sql = "SELECT * FROM Users WHERE email='$email' and password='$password'";
10
11     $result = $conn->query($sql);
12     if ($result->num_rows > 0) {
13         $row = $result->fetch_assoc();
14
15         $_SESSION["email"] = $row["email"];
16
17         echo "<script>window.location='courses.php';</script>";
18     }
19     else{
20         echo "Username and Password is not valid.";
21     }
22     ?>
```

☐ Show all

Number of rows:

25

Filter rows:

Search this table

+ Options



uid

email

password

name

country

utypeld



Edit



Copy



Delete

2 kai@email.com

827ccb0eea8a706c4c34a16891f84e7b

Kai

USA

3



☐ Check all

With selected:



Edit



Copy



Delete



Export

Check user exists from Users table, then create session

RWD Dynamic: Course Detail Page (User need to signin first)

iterative Learning

Courses

Pricing

Sign-in

Javascript

Overview

Chapter01

Chapter02

Chapter03

Chapter04

Chapter05

Javascript - Some quick example text to build on the card title and make up the bulk of the card's content.

© Copyright of iterative Learning

+ Options

				enld	uid	courseld	enDate	status
<input type="checkbox"/>	Edit	Copy	Delete	1	2	1	2022-05-16	Start
<input type="checkbox"/>	Edit	Copy	Delete	4	2	6	2022-05-16	Start
<input type="checkbox"/>	Edit	Copy	Delete	6	2	3	2022-05-26	Start
<input type="checkbox"/>	Edit	Copy	Delete	7	2	5	2022-05-26	Start

☐ Check all

With selected:

Edit

Copy

Delete

Exp

+ Options

				chld	chTitle	chDesc	courseld
<input type="checkbox"/>	Edit	Copy	Delete	1	Chapter01	HTML Chapter01 - What is Lorem Ipsum? Lorem Ipsum ...	1
<input type="checkbox"/>	Edit	Copy	Delete	2	Chapter02	HTML Chapter02 - What is Lorem Ipsum? Lorem Ipsum ...	1
<input type="checkbox"/>	Edit	Copy	Delete	3	Chapter03	HTML Chapter03 - What is Lorem Ipsum? Lorem Ipsum ...	1
<input type="checkbox"/>	Edit	Copy	Delete	4	Chapter04	HTML Chapter04 - What is Lorem Ipsum? Lorem Ipsum ...	1
<input type="checkbox"/>	Edit	Copy	Delete	5	Chapter01	CSS Chapter01 - What is Lorem Ipsum? Lorem Ipsum i...	2
<input type="checkbox"/>	Edit	Copy	Delete	6	Chapter02	CSS Chapter02 - What is Lorem Ipsum? Lorem Ipsum i...	2
<input type="checkbox"/>	Edit	Copy	Delete	7	Chapter03	CSS Chapter03 - What is Lorem Ipsum? Lorem Ipsum i...	2
<input type="checkbox"/>	Edit	Copy	Delete	8	Chapter01	Javascript Chapter01 - What is Lorem Ipsum? Lorem ...	3
<input type="checkbox"/>	Edit	Copy	Delete	9	Chapter02	Javascript Chapter02 - What is Lorem Ipsum? Lorem ...	3
<input type="checkbox"/>	Edit	Copy	Delete	10	Chapter03	Javascript Chapter03 - What is Lorem Ipsum? Lorem ...	3
<input type="checkbox"/>	Edit	Copy	Delete	11	Chapter04	Javascript Chapter04 - What is Lorem Ipsum? Lorem ...	3
<input type="checkbox"/>	Edit	Copy	Delete	12	Chapter05	Javascript Chapter05 - What is Lorem Ipsum? Lorem ...	3
<input type="checkbox"/>	Edit	Copy	Delete	13	Chapter01	PHP Chapter01 - What is Lorem Ipsum? Lorem Ipsum i...	4
<input type="checkbox"/>	Edit	Copy	Delete	14	Chapter02	PHP Chapter02 - What is Lorem Ipsum? Lorem Ipsum i...	4
<input type="checkbox"/>	Edit	Copy	Delete	15	Chapter03	PHP Chapter03 - What is Lorem Ipsum? Lorem Ipsum i...	4
<input type="checkbox"/>	Edit	Copy	Delete	16	Chapter04	PHP Chapter04 - What is Lorem Ipsum? Lorem Ipsum i...	4
<input type="checkbox"/>	Edit	Copy	Delete	17	Chapter01	MySQL Chapter01 - What is Lorem Ipsum? Lorem Ipsum...	5
<input type="checkbox"/>	Edit	Copy	Delete	18	Chapter02	MySQL Chapter02 - What is Lorem Ipsum? Lorem Ipsum...	5
<input type="checkbox"/>	Edit	Copy	Delete	19	Chapter03	MySQL Chapter03 - What is Lorem Ipsum? Lorem Ipsum...	5
<input type="checkbox"/>	Edit	Copy	Delete	20	Chapter01	Python Chapter01 - What is Lorem Ipsum? Lorem Ipsu...	6
<input type="checkbox"/>	Edit	Copy	Delete	21	Chapter02	Python Chapter02 - What is Lorem Ipsum? Lorem Ipsu...	6
<input type="checkbox"/>	Edit	Copy	Delete	22	Chapter03	Python Chapter03 - What is Lorem Ipsum? Lorem Ipsu...	6
<input type="checkbox"/>	Edit	Copy	Delete	23	Chapter04	Python Chapter04 - What is Lorem Ipsum? Lorem Ipsu...	6
<input type="checkbox"/>	Edit	Copy	Delete	24	Chapter05	Python Chapter05 - What is Lorem Ipsum? Lorem Ipsu...	6

1. Check user signin already?
2. Enroll course to Enroll table
3. Loop through Chapters table

RWD Dynamic: Pricing Page

Pricing

Free

\$0/mo

10 users
Email support
Help center access

[Sign up for free](#)

Pro

\$15/mo

20 users with source code
Priority email support
Help center access

[Get started](#)

Enterprise

\$29/mo

30 users with source code
Phone and email support
Help center access

[Contact us](#)