

Project Testament

Practice Final Project and Presentation

About this Document

Fill out this document and turn it in as part of your Practice Final Project and Presentation submission. You will most likely want to print, sign, and scan this document, but you may use an image editor if you are able to sign your name with a digital pen.

Carefully complete each section. If this document isn't correctly filled out and submitted with the assignment, **the assignment grade will incur heavy penalties.**


Basic Information



Course Number (e.g., CPSC-120)	CPSC 411A
Course Section (e.g., 02)	01
Your full name(s) (use the name associated with our school)	Anthony Soriano Leonardo Medrano Ken Cue Darin Chan Anthony Cabacungan
Github Repository URL	https://github.com/2022-fall-csuf-cpsc-411a/practice-final-project-and-presentation-shrug

Items Completed

Clearly mark one of the check boxes in each row to confirm whether each of the following items have been completed. Carefully check each row for accuracy; Each incorrectly marked row may carry a **huge penalty on this assignment's grade and be subject to our institution's academic dishonesty policies.**

Additionally, add a **typed** description of where each item can be found in your app, and how to get there easily.

Completed	Not Completed	Item
	<input type="checkbox"/>	The signed and completed version of this document is present in the repo as a multi-page PDF, not several image files.
<input checked="" type="checkbox"/>	<input type="checkbox"/>	Requirement: Callbacks How to find: Can be found activity kotlin files
<input checked="" type="checkbox"/>	<input type="checkbox"/>	Requirement: Logging How to find: Can be found in activity kotlin files
<input checked="" type="checkbox"/>	<input type="checkbox"/>	Requirement: Layouts How to find: Can be found in the in the xml files inside the layout folder
<input checked="" type="checkbox"/>	<input type="checkbox"/>	Requirement: Resources How to find: Can be found in the resouce folder. Where layout and values are
<input checked="" type="checkbox"/>	<input type="checkbox"/>	Requirement: Resources (extra credit) How to find: Can be found in the assets folder, where there are 3 videos

Completed	Not Completed	Item
✓ <input checked="" type="checkbox"/>	<input type="checkbox"/>	Requirement: Resource qualifiers How to find: Can be found the resource folder. Inside contains layout and values folders
	<input type="checkbox"/>	Requirement: Persistence How to find: Can be in the activity/viewmodels.
	<input type="checkbox"/>	Requirement: UI Flexibility How to find: Fragments, food lists and adding food lists.

Additional Comments

Write any additional comments for your submission here.

Signature

Sign your name to attest the following statement. Only students signing below will receive credit for the assignment; If this is a group assignment, make sure everyone signs the same document.

I certify I have checked the above for accuracy and agree any inaccurate information may be subject to the department's policy on Academic Integrity / Academic Dishonesty.

Anthony Soriano

Leonardo D. Medrano

Anthony Cabacungan

Ken Cue

Darin Chan