

Credit Card Transaction Report

Revenue

57M

Amount

45.5...

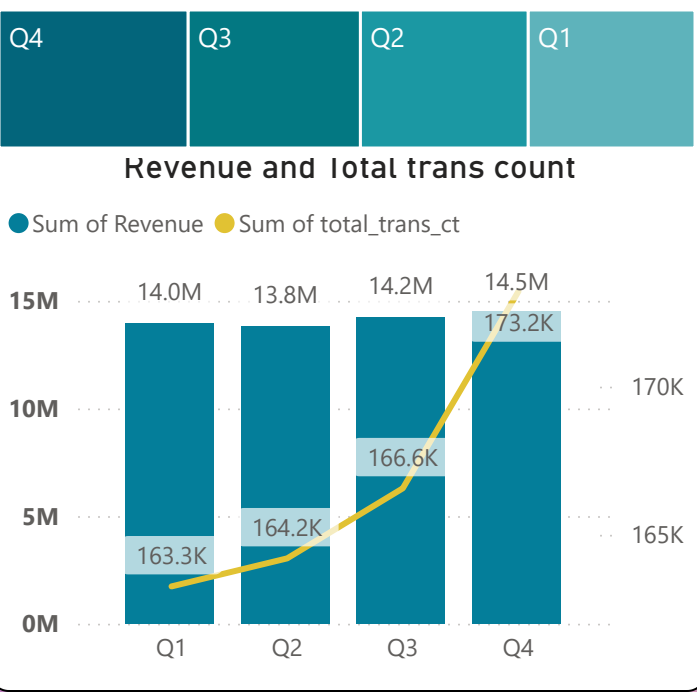
Count

667K

Total interest

8M

card_category	Revenue	Sum of total_trans_amt	Sum of interest_earned
Blue	47188612	37840749	661417
Silver	5659109	4647596	82192
Gold	2533682	2091362	38475
Platinum	1135608	953314	16162
Total	56517011	45533021	798248



week_start_date

All

F

M

Gold

Silver

Blue

Platinum

Medium

low

High

Revenue by Use Chip

Swipe

36M

Chip

17M

Online

4M

Revenue by card category

Blue

47M

Silver

6M

Gold

3M

Platinum

1M

Revenue by exp type

Bills

14M

Entertainment

10M

Fuel

10M

Grocery

9M

Food

8M

Travel

6M

Revenue by education category

Graduate

23M

High School

11M

Unknown

9M

Uneducated

8M

Post-Graduate

3M

Doctorate

2M

Revenue by customer job

Businessman

18M

White-collar

10M

Selfemployeed

9M

Govt

8M

Blue-collar

7M

Retirees

5M

Credit Card Customer Report

Revenue

57M

Income

588M

CSS

3.19

Total interest

8M

Q4

Q3

Q2

Q1

M

31M

F

26M

week_start_date

All

Swipe

Online

Chip

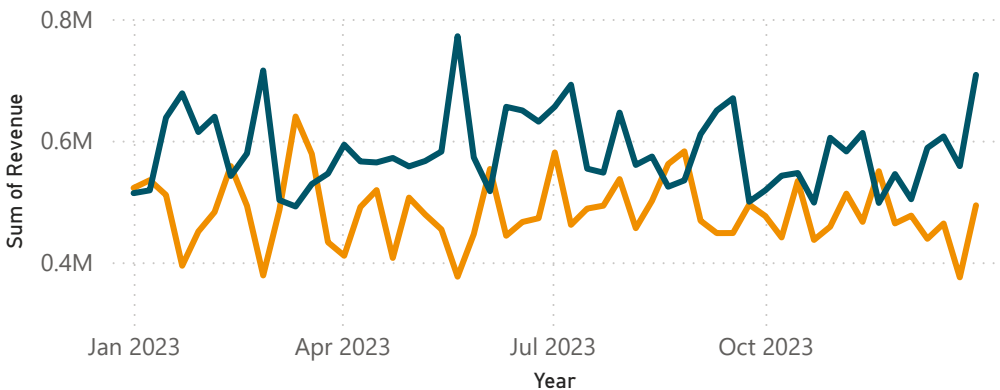
Gold

Silver

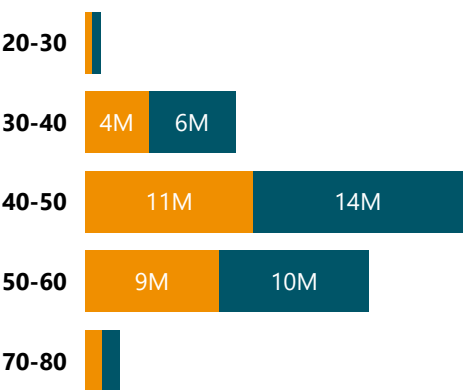
Blue

Platinum

Revenue by Week

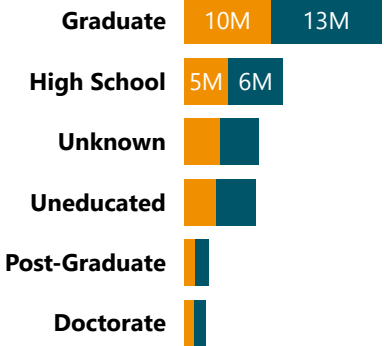


Revenue by Age Group

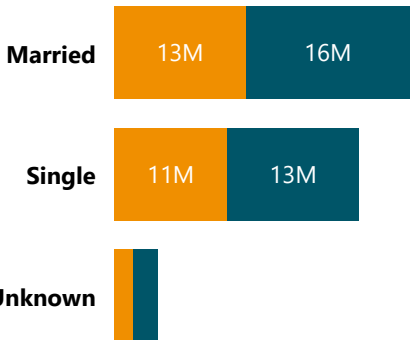


customer_job	Sum of income	Revenue	Sum of interest_e
Blue-collar	73516911	7040606	90
Businessman	190350431	17697472	258
Govt	90834727	8335534	118
Retirees	49619308	4617448	64
Selfemployeed	77659931	8542826	114
White-collar	105618475	10283124	140
Total	587599783	56517011	79

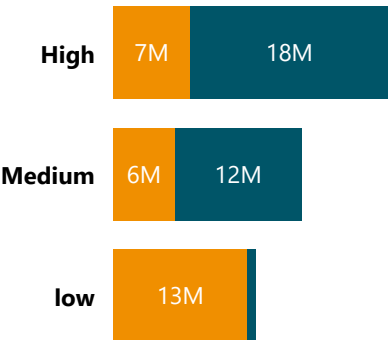
Revenue by education Category



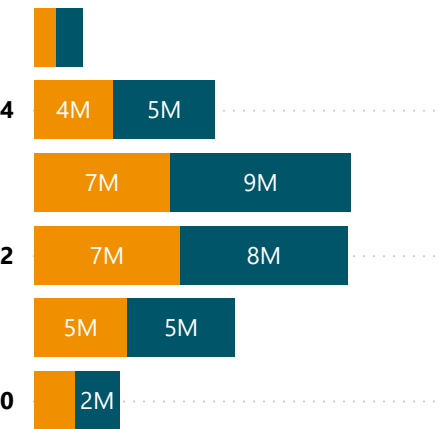
Revenue by maretial status



Revenue by Income Category



Revenue by Dependent count



Revenue by Income Category

