

Retail Trend Analysis Dashboard

251K

Total_profit

3M

Total_sales

10

Profit_margin

Central

East

South

West

Furniture

Office Supplies

Technology

Product	Category	Profit	Sales
---------	----------	--------	-------

Product_597	Office Supplies	331.55	4,988.35
Product_762	Technology	78.06	4,984.86
Product_900	Technology	1,342.04	4,983.17
Product_338	Technology	20.03	4,982.35
Product_992	Furniture	-317.80	4,978.63
Product_864	Furniture	145.53	4,973.95
Product_794	Furniture	533.79	4,972.63
Product_239	Technology	-22.32	4,959.69
Product_392	Technology	-416.98	4,959.31
Product_791	Furniture	720.15	4,958.12
Total		2,414.05	49,741.06

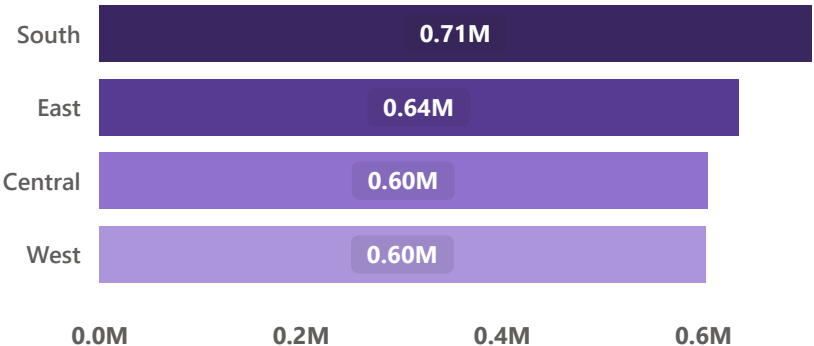
01-01-2022



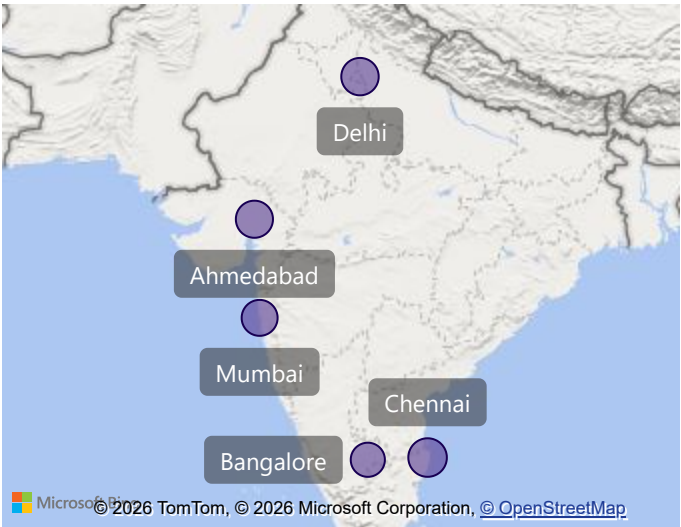
26-09-2024



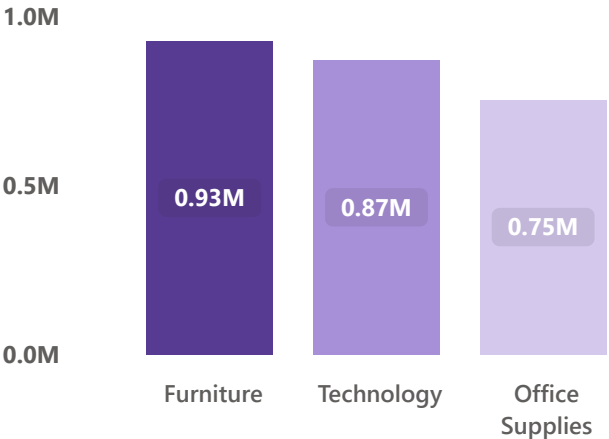
Regional Sales Performance



Sales by City



Sales by Category



Sales Trend Over Time

