


A Print GUIDE

How to print our Printables

All of the materials should be printed on **A4 sheets**. While printing, please make sure to select


1. Orientation as "**Landscape mode**"
2. Print mode as "**Print on both sides of paper**" and select "**print on short edge**"



▼ back to back ▼

Folk Musical Instruments cards

Please make sure the front and back side are printed back to back.



back to back


When you cut through to make your cards, it should look something like this -



back to back

Raw material cards

Please make sure the front and back side are printed back to back.



▼ back to back ▼

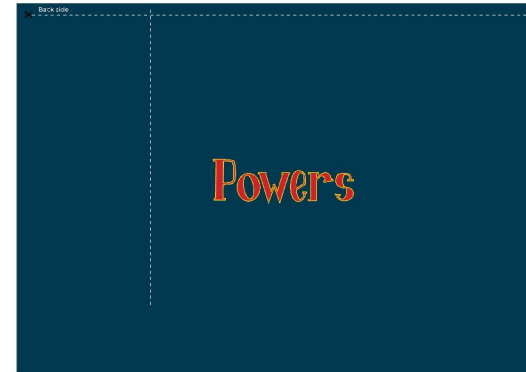
When you cut through to make your cards, it should look something like this -



▼ back to back ▼

Power cards

Please make sure the front and back side are printed back to back.



▼ back to back ▼

When you cut through to make your cards, it should look something like this -



▼ back to back ▼